

2019 Report

The Collaborative Report serves:

- √ 35 Hospitals
- √ 25 Counties
- √ 28 Local Health Departments
- √ 3 States

Hospitals

The Christ Hospital Health Network

Cincinnati Children's Hospital Medical Center

Clinton Memorial Hospital

Highpoint Health

Kettering Health Network

Fort Hamilton Hospital

Grandview Medical Center

Greene Memorial Hospital

Kettering Behavioral Medic Center

Kettering Medical Center Soin Medical Center

Southview Medical Center

Sycamore Medical Center

Lindner Center of HOPE

Mercy Health | Cincinnati Region

Mercy Health - Anderson Hospital

Mercy Health - Clermont Hospital

Mercy Health - Fairfield Hospital Mercy Health - West Hospital

The Jewish Hospital - Mercy Health

Mercy Health | Springfield Region

Mercy Health - Urbana Hospital

Springfield Regional Medical Center

Premier Health

Atrium Medical Center

Miami Valley Hospital

Miami Valley Hospital North

Miami Valley Hospital South

Upper Valley Medical Center

TriHealth

Bethesda Butler Hospital

Bethesda North Hospital

Good Samaritan Hospital

McCullough Hyde Memorial Hospital

TriHealth Evendale Hospital

UC Health

Daniel Drake Center for Post-Acute Care

University of Cincinnati Medical Center

West Chester Hospital

Wayne HealthCare

Wilson Health

Table of Contents

Executive Summary	11
Substance abuse	12
Mental health	13
Access to care/services	13
Chronic disease	14
Healthy behaviors	14
Social Determinants of Health	16
Emerging Issues	16
Chapter 1. Collaborative Partners	18
Roles and Responsibilities	20
Hospitals	20
Public Health Departments	21
CHNA Team	21
The Health Collaborative	21
GDAHA	22
Consultants	23
Chapter 2. Communities Served	27
Description	27
Definition	28
Chapter 3. Process and Methods	30
Principles	30
Involvement of Local Health Departments	31
Overview of Methods	32
Vulnerable Populations	33
Race & Ethnicity Information	36
Healthcare Equity and Disparity	38
Primary Data	40
Community Meetings	40
Surveys	44
Analysis of Primary Data	46
Prioritization of Primary Data	48
Secondary Data	48

Data Collection	48
Data Sources	49
Analysis of Secondary Data	51
Prioritization of Secondary Data	51
Primary and Secondary Priorities	51
Data Challenges and Gaps	52
Chapter 4. Regional Summary	55
Overview of Significant Needs	55
Primary Data	55
Unmet Needs	55
Barriers	56
Issues Handled Well	61
Ways to Improve Health	61
Priorities from Community Meetings	63
Priorities from Consumer Surveys	65
Priorities from Agency Surveys	66
Priorities of Health Departments	67
Secondary data	68
Health Disparities	68
Shared Health Concerns	69
Causes of Death	86
State Health Priorities	88
Hospital Utilization	91
Regional Priorities	96
Chapter 5. Regional Assessment of Child Health Needs	99
Ohio Trends	99
Regional Data	101
Hospital Utilization by Diagnosis	101
Greater Dayton – Child Health	102
Dayton Children's	102
CHNA Findings from Meetings and Surveys	103
Greater Cincinnati – Child Health	107
Methodology	107
Child Health Needs in the Greater Cincinnati Region	109

Community Strengths and Resources	114
Chapter 6. Urban Health	116
Priorities of Urban Consumers	116
Priorities of Health Departments Serving Urban Populations	116
Unmet Needs	118
Issues Handled Well	118
Immigrant Health	118
Latino Residents	119
Refugees from Rwanda	119
LGBTQ+ Focus Groups	120
Air Quality: Ozone Level	120
Cause of Death for Metropolitan Counties	122
500 Cities Project: Local Data for Better Health	123
City of Cincinnati Profile	125
Overview	125
Priority Issues for the City of Cincinnati	126
Environmental Exposure	127
Key Indicators of Health	129
Causes of Mortality	129
Opioid Epidemic	132
Chapter 7. Community Profiles	135
Dearborn/Ohio/Switzerland Counties	136
Franklin/Union Counties	144
Boone/Campbell/Kenton Counties	152
Adams County	161
Brown County	166
Butler County	171
Champaign County	176
Clark County	181
Clermont County	186
Clinton County	191
Darke County	196
Fayette County	201
Greene County	206

Miami County 22 Montgomery County 22 Preble County 23 Shelby County 24 Warren County 24 Chapter 8. Community Resources 25 Appendix 25	Highland County	218
Montgomery County 22 Preble County 23 Shelby County 24 Warren County 22 Chapter 8. Community Resources 25	Miami County	223
Shelby County		
Warren County	Preble County	235
Chapter 8. Community Resources	Shelby County	240
·	Warren County	245
Appendix29	Chapter 8. Community Resources	250
	·	

List of Figures

Figure 1. 25-County Region	Error! Bookmark not defined.
Figure 2. Region: Financial Barriers	58
Figure 3. Region: Non-Financial Barriers	59
Figure 4. Region: Non-Financial Barriers Combined	60
Figure 5. Region: Perception of Health Status	62
Figure 6. Region: Priority Voting at Community Meetings	63
Figure 7. Region: CNI Scores	68
Figure 8. Injury Deaths (per 100,000)	
Figure 9. Mental Health Providers (Ratio of Population per 1 Provider)	
Figure 10. Lung Cancer Mortality (per 100,000)	
Figure 11. Drug Poisoning Deaths (per 100,000)	
Figure 12. Adults Smoking (%)	
Figure 13. Overall Cancer Mortality (per 100,000)	
Figure 14. Dentists (Ratio of Population per 1 Provider)	
Figure 15. Physical Inactivity (%)	
Figure 16. Average Number of Poor Mental Health Days (in past 30 days	
Figure 17. Binge/Excessive Drinking (%)	
Figure 18. Diabetes (%)	
Figure 19. Primary Care Physicians (Ratio of Population per 1 PCP)	
Figure 20. Adult Obesity (%)	
Figure 21. Alcohol-impaired Driving Deaths (%)	
Figure 22. Child Health: Major Depressive Episodes – OH & US	
Figure 23. Family Poverty Levels (%) in Cincinnati, 2011-2015	
Figure 24. Elevated blood lead level (>= 5 ug/dL) in children aged < 6 years and a second sec	
,	
Figure 25. Percentage of Overdose Deaths Involving Heroin, Synthetic O	
Neighborhood, 2007 and 2017	
Figure 26. Dearborn County Population	
Figure 27. Ohio County Population	
Figure 28. Switzerland Population	
Figure 29. Franklin County Population	
Figure 30. Union County Population	
Figure 31. Boone County Population	
Figure 32.Campbell County Population	
Figure 33. Kenton County Population	
Figure 34. Adams County Population	
Figure 35. Brown County Population	
Figure 36. Butler County Population	
Figure 37. Champaign County Population	
Figure 38. Clark County Population	
Figure 39. Clermont County Population	
Figure 40. Clinton County Population	
Figure 41. Darke County Population	

Figure 44. Fayette County Population	201
Figure 45. Greene County Population	206
Figure 46. Hamilton County Population	211
Figure 47. Highland County Population	218
Figure 48. Miami County Population	223
Figure 49. Montgomery County Population	228
Figure 50. Preble County Population	235
Figure 51. Shelby County Population	240
Figure 52. Warren County Population	245

List of Tables	
Table 1. Hospital Service Areas	28
Table 2. Meetings between CHNA Team and AOHC - SW District	31
Table 3. Agencies: Populations Most Impacted	
Table 4. Health Departments: Populations Most Impacted	35
Table 5. Comparative Demographics – Race & Ethnicity	36
Table 6. Race & Ethnicity of WeTHRIVE! Respondents	37
Table 7. Community Need Index – Barriers	
Table 8. Region: Prioritized Unmet Needs in the Region	
Table 9. Region: Issues Handled Well	
Table 10. Region: Ways to Improve Health	
Table 11. Region: Meeting Priorities Shared across Counties	
Table 12. Region: Priorities from Consumer Surveys	
Table 13. Region: Agency Priorities	
Table 14. Region: Health Department Priorities	67
Table 15. Region: Poor Health Outcomes or Factors Shared by Multiple Counties	
Table 16. Region: 15 Leading Causes of Death, 2014-2016	
Table 17. Region: Underlying Causes of Death, 2014-2016	
Table 18. Ohio State Health Improvement Plan, 2017-2019	
Table 19. Region: Progress on Ohio's 2017-2019 SHIP Outcomes	
Table 20. Indiana State Health Improvement Plan, 2018-2021	90
Table 21. Kentucky State Health Improvement Plan, 2017-2022	
Table 22. Region: Demographics from Hospital Utilization Data, 2016	
Table 23. Region: Emergency Visit Diagnoses, 2016	
Table 24. Region: Admission Diagnoses, 2016	
Table 25. Region: ED Visits—Injuries, Chronic Disease & Mental Health, 2016	
Table 26. Region: Admissions—Injuries, Chronic Disease & mental Health, 2016	
Table 27. Region: Combined Top Priorities of Primary and Secondary Data	
Table 28. Child Health: ED Diagnoses	
Table 29. Child Health: Diagnoses for Admissions	
Table 30. Child Health: Dayton Children's Priorities, 2017-2020	
Table 31. Child Health—Greater Dayton: Most Important Issues	
Table 32. Child Health—Greater Dayton: Ways to Improve Child Health	
Table 33. Child Health—Greater Dayton: Barriers	
Table 34. Asthma Emergency Department Visits and Hospital Admissions	
Table 35. Cincinnati Children's Mental Health Emergency Department Visits by Year	
Table 36. Unintentional Injury Data by Year	
Table 30. Childertachar Injury Data by Tear	
Table 38. Child Health Community Efforts	
Table 39. Urban: Consumer Priorities	
Table 40. Urban: Health Departments Serving Largest Urban Populations	117
Table 41. Urban: Health Department Priorities	
Table 42. Urban: Unmet Needs	
Table 43. Urban: Issues Handled Well	
Table 44. Urban: Latino Priorities	
Table 45. Urban: Priorities of Refugees from Rwanda	
Table 46. Air Quality: Ozone Level	
Table 47. 2016 Causes of Death in Metropolitan Counties	
Table 48. 500 Cities: Cincinnati & Dayton	
Table 49. City of Cincinnati Partner Agency Meeting Priorities	
Table 50. City of Cincinnati Residents, Consumer and Agency Priorities	. 127

Table 51.	Urban: Cincinnati vs. Hamilton County	127
	Leading Cause of Death for the City of Cincinnati, 2012-2016	
	Leading Cause of Cancer Death for the City of Cincinnati	
	Leading Cause of Death by Gender for the City of Cincinnati	
	Leading Cause of Death by Race for the City of Cincinnati	
	Total Overdose Deaths by Drug Poisoning for the City of Cincinnati	
Table 57.	Dearborn/Ohio/Switzerland Counties: Meeting Priorities	138
	Dearborn/Ohio/Switzerland Counties: Consumer Priorities	
Table 59.	Dearborn/Ohio/Switzerland Counties: Agency Priorities	139
	Dearborn/Ohio/Switzerland Counties: Health Department Priorities	
	Franklin/Union Counties: Meeting Priorities	
	Franklin/Union Counties: Consumer Priorities	
Table 63.	Franklin/Union Counties: Agency Priorities	146
	Franklin/Union Counties: Health Department Priorities	
	Northern Kentucky: Causes of Death	
Table 66.	Northern Kentucky: Meeting Priorities	154
	Northern Kentucky: Consumer Priorities	
	Northern Kentucky: Agency Priorities	
	Adams County: Meeting Priorities	
Table 70.	Adams County: Consumer Priorities	162
	Adams County: Agency Priorities	
	Brown County: Meeting Priorities	
Table 73.	Brown County: Consumer Priorities	168
Table 74.	Brown County: Agency Priorities	168
	Butler County: Meeting Priorities	
Table 76.	Butler County: Consumer Priorities	172
	Butler County: Agency Priorities	
	Butler County: Health Department Priorities	
Table 79.	Champaign County: Meeting Priorities	177
	Champaign County: Consumer Priorities	
	Clark County: Meeting Priorities	
Table 82.	Clark County: Consumer Priorities	183
	Clark County: Agency Priorities	
	Clermont County: Meeting Priorities	
Table 85.	Clermont County: Consumer Priorities	187
	Clermont County: Agency Priorities	
	Clinton County: Meeting Priorities	
	Clinton County: Agency Priorities	
	Darke County: Meeting Priorities	
	Darke County: Consumer Priorities	
	Darke County: Agency Priorities	
	Fayette County: Meeting Priorities	
	Fayette County: Consumer Priorities	
	Fayette County: Agency Priorities	
	Greene County: Meeting Priorities	
	Greene County: Consumer Priorities	
	Greene County: Agency Priorities	
	Hamilton County: Meeting Priorities	
	Hamilton County: Consumer Priorities	
	. Hamilton County: WeTHRIVE! Results	
	. Hamilton County: Agency Priorities	
able 102	. Hamilton County: Health Department Priorities	214

Table 10	3. Highland County: Meeting Priorities	219
Table 10	4. Highland County: Consumer Priorities	219
Table 10	5. Highland County: Agency Priorities	220
Table 10	6: Miami County: Meeting Priorities	224
Table 10	7. Miami County: Consumer Priorities	224
Table 10	B. Miami County: Agency Priorities	225
Table 10	9. Montgomery County: Meeting Priorities	229
Table 11	D. Montgomery County: African-American Focus Groups	230
Table 11	1. Montgomery County: Consumer Priorities	230
Table 11	2. Montgomery County: Agency Priorities	231
Table 11	3. Preble County: Meeting Priorities	236
Table 11	4. Preble County: Consumer Priorities	236
Table 11		237
Table 11		241
		241
Table 11		242
		246
		247
	1. Warren County: Agency Priorities	247

COMMUNITY HEALTH NEEDS ASSESSMENT

Executive Summary

For the third iteration of a regional Community Health Needs Assessment (CHNA), The Health Collaborative has again convened member hospitals to collaborate and engage in its development. Several additions, to the process and partners, increased the level of community input in comparison to the 2016 CHNA.

Member hospitals of the Greater Dayton Area Hospital Association (GDAHA) joined the collaboration, and the result is a robust portrait of the larger Southwest Ohio region. The report covers Greater Dayton and Greater Cincinnati, which includes Northern Kentucky and Southeastern Indiana. The Interstate 75 highway that connects Cincinnati and Dayton is becoming a largely urbanized corridor, with a population of about three million. People in both metropolitan areas believe that a Cincinnati-Dayton Metropolitan Statistical Area is just a matter of time and that it would be good for both cities.¹

This collaborative CHNA for 2019 shares data for the whole region as well as detailed county-level data. Service areas of hospitals vary, and this approach provides the most thorough picture of health needs locally and regionally. An added bonus this cycle is the active participation of the Southwest Ohio members of the Association of Ohio Health Commissioners. The CHNA team reached out to them in spring 2017 to take the first steps towards the State of Ohio's requirement that health departments and hospitals align their assessments starting in 2020. As a result, the CHNA team has researched more secondary data measures, included hospital utilization data, oversampled vulnerable populations, and engaged more participants. A total of 1,416 people or organizations completed a survey or attended a meeting. A significant part of the increase was due to local health departments helping to promote and conduct meetings.

An impressive level of agreement emerged among meeting attendees, consumers, nonprofit agencies, and health departments. Five health issues achieved consensus as high priorities by these participants and were supported by the secondary data.

- 1. Substance abuse
- 2. Mental health
- 3. Access to care/services
- 4. Chronic disease
- 5. Healthy behaviors

¹ Hinson, J. (2017). It's time to take the Cincinnati-Dayton MSA idea seriously. *Cincinnati Business Courier*. February 9. Gnau, T. (2018). Dayton, Cincinnati could combine into one metro area. *Dayton Daily News*. July 30.

Priorities were determined by the number of votes in community meetings; the number and percentage of mentions on surveys; and, for secondary data, data worse than state or national data, trending in the wrong direction, and impacting at least 16 counties. The five priorities ranked in the top 8 for all primary data sources (meetings and surveys from consumers, health departments, and agencies). See Table 27. Here is additional information for each priority area:

Substance abuse

Although Substance Abuse Disorder is a mental health diagnosis, the volume of responses indicated that substance abuse remain a separate category related to the use and abuse of illegal drugs, prescription drugs, alcohol, and addiction in general. Comments about the impact of alcohol on society and families recurred in meetings and on surveys. Multiple people asked for less concentration on drugspecific responses and more approaches that deal with the underlying problems leading to addiction of any kind.

The vast majority of responses from surveys or in meetings were the general terms, 'substance abuse,' or 'drug abuse.' Heroin continues to be a source of grave concern throughout the region. In some areas, however, the number of heroin overdoses have declined while the use of other drugs is increasing. Part of the decline is the expanded availability of naloxone throughout the region. Use of methamphetamines (meth) and other illegal drugs is growing. In some cases, the dealers are mixing one or more drugs with heroin, and the customers are unaware. In one county, 'meth' was given for free with each purchase of heroin. The growth in meth use was also cited as an alternative to the risk of using fentanyl, which has received a lot of public attention when there have been dramatic spikes in overdose deaths due to the presence of fentanyl.

Many respondents were familiar with, and appreciative of, community-wide coalitions fighting the opioid crisis. As a result of increased public awareness, they were also more cognizant of the need for continued funding; prevention efforts; harm reduction such as syringe exchange; more opportunities for treatment on demand; more recovery options; more housing options for people in recovery; affordable treatment; and removing the stigma that makes people hesitate to seek help.

Secondary data supported Substance abuse as a priority. Twenty-three counties out of 25 had high rates of drug poisoning deaths; only Ohio County in Indiana had a rate below the national rate of 14.6 deaths per 100,000. The highest rates were found in Northern Kentucky: Campbell County at 58 and Kenton County at 56 deaths per 100,000. Montgomery County's rate was 48.1. Eighteen counties had high rates of binge alcohol consumption, exceeding the national rate of 16.6%. The measure is based on the percentage of the population drinking 5 or more drinks in one sitting (4+ for women). Clermont (22%), Greene (22%), and Preble (23%) had the highest rates. Sixteen counties had high percentages of motor vehicle deaths involving alcohol, above the nation's rate of 30%. Clark (42%) and Highland (40%) had the highest percentages, but 8 counties had percentages between 37% and 39%.

Mental health

The general term, 'Mental health,' was the most common response in this category. For the first time 'child mental health' was frequently mentioned. There were also myriad comments about many different types of mental health issues. Depression was cited most often, followed closely by anxiety. Suicide was openly discussed in several meetings, and it was a priority in both LGBTQ+ meetings. In Dayton 22 attendees gave 5 votes for suicide as a priority, and in Cincinnati 6 people gave 2 votes. Next most commonly mentioned were mood disorders and ADD/ADHD. Self-harming came up several times, as did stigma. Many people mentioned trauma in general, and specifically Adverse Childhood Experiences – both the impact of past experiences on adults and the impact on children living through them now. A disturbing trend was the increase in comments about the need for psychiatric hospital beds for children younger than 12.

Related issues included access to mental health providers in the community, insurance for behavioral health treatment, and providers who would accept Medicaid. Secondary data corroborates the lack of providers, and 24 of 25 counties do not have enough mental health providers. Only Hamilton County meets (and exceeds) the national ratio of 1 provider for every 470 people. In Ohio, the ratio is 1 per 561; in Kentucky 1 per 525; and in Indiana 1 per 701. Some of the Indiana counties are especially underserved with a ratio 1 provider per 2,630 in Switzerland; 3,250 in Franklin; 5,930 in Ohio; and 7,250 in Union.

Other related metrics include depression percentage, suicide rate, and average number of poor mental health days. Eighteen counties have people reporting more than 3.7 days, the national average. Preble (7.3), Champaign (7.0) and Clermont (5.5) are the counties with the highest number of poor mental health days reported. Sixteen counties have high suicide rates. The national rate in 2016 was 13.4 deaths per 100,000, and it has increased 28% from 1999 to 2016.² Ohio's rate was 13.1; Indiana's rate 14.25; and Kentucky's 19.3. Depression rates in Ohio (18.5%), Kentucky (22%), and Indiana (24%) exceed the national rate of 17.1% of the population. The table on page 92 shows that major depressive disorders were among the top 20 most common diagnoses of hospitalized patients in the region.

Access to care/services

This category received many general 'Access' comments, but also a wealth of specific concerns. The lack of providers was mentioned the most often, 16% of all Access issues. The issues included providers who didn't take Medicaid or other insurance; providers located outside the geographic area; and too few specialists. Other barriers and gaps identified were: no insurance; inadequate insurance coverage; high deductible plans; affordability of care (co-pay and/or out-of-pocket); cost of medication; can't take time off during working hours; no one to watch children; language barrier; and/or lack of local services (e.g., cancer treatment).

Transportation was named by consumers in meetings and on surveys, for a total of 7% of all mentions within the Access category. Transportation was a big issue in both urban and rural settings, whether the

² https://www.nimh.nih.gov/health/statistics/suicide.shtml, accessed 12-17-18.

problem was no public transportation; inadequate transportation; or cost of transportation (bus fare, bus transfers, car ownership and/or gas purchase).

These issues often intersected. For example, there was a man in Preble County who had a care plan for his cancer, but months later had not yet started treatment. He could not find anyone willing to give him a ride back and forth to appointments in another county. On a positive note, many people expressed satisfaction with school-based health centers and would like to see more of them.

The secondary data reflects that many counties have provider shortages. Twenty counties have fewer dentists than their state ratios of one dentist per 1,660 (Ohio), 1,561 (Kentucky), or 1,852 (Indiana). Eighteen counties have fewer primary care physicians (PCP) than their state ratios of one PCP per 1,310 (Ohio), 1,507 (Kentucky), or 1,505 (Indiana).

Chronic disease

The most common chronic diseases cited were: heart disease, cancer, and diabetes. Hypertension was commonly cited, and stroke, allergies, and arthritis were mentioned several times. Many responses used the more generic term, 'Chronic disease.'

Lung cancer and Type 2 Diabetes significantly impact the region, according to the secondary data. Greene County is the only county with lung cancer mortality rates lower than the national rate of 39.4 lung cancer deaths per 100,000. The counties with the highest rates represent all three states: Ohio (82.9) and Switzerland (80) in Indiana; Adams (70.7) and Brown (81.2) in Ohio; and Campbell (81.2) in Kentucky. Eighteen counties have high percentages of residents with diabetes, above the national percentage of 10.7%. Three counties in Ohio had much higher percentages: Adams (17.5%), Clinton (17%), and Shelby (19.2%).

Sixteen counties had high rates of chronic lower respiratory disease deaths for people aged 65 and older. The table on page 92 shows that arthritis, cardiovascular, heart, and respiratory issues were among the top 20 most common diagnoses of hospitalized patients in the region.

Healthy behaviors

This category is the flip side of chronic disease. This is where people described all the habits that they would like to change to avoid illness or increased risk of death. Some people did just answer 'healthy behaviors,' but the most common specific recommendations were: eat healthier; exercise more; quit smoking; and lose weight. This category also captured comments to: quit taking drugs or stop drinking alcohol.

Secondary data supports the public perception of needing to address alcohol intake, physical inactivity, smoking, and/or weight. Twenty-two counties have higher percentages of adults who smoke, compared to the national percentage of 16.5%. Nineteen counties have more residents who are physically inactive, compared to the national percentage of 25.2%. Seventeen counties exceed the national percentage of adults who are obese (29.2%). Eleven counties have high percentages for all three

indicators (adult smoking, obesity, and physical inactivity). They are the five Indiana counties and 6 counties in Ohio: Butler, Clark, Clinton, Darke, Fayette, and Montgomery.

In answer to the question, "What is your perception of the overall health status of your community," 114 respondents (11.1% of the 1,026 who answered) thought it was very good (7.4%) or excellent (3.7%). Thirty-four percent, or 349, believed it was good. Fifty-five percent, or 563, thought it was poor or fair. The 'Fair' answer attracted the most responses: 413, or 40.3% of the total.

The top five priorities described above reflect the top average rankings, based on frequency of votes or mentions, from meeting participants, consumer surveys, agency surveys, and health department surveys in 2018. Most of the quantitative data are for the year 2016, the most recent year available for the majority of measures. These statistical data support the qualitative data. Fourteen, or about 10%, of the 140+ data measures exceeded state averages and had a negative impact on 16 to 25 counties (64%-100%). They are listed in descending order of how many counties in the region were affected by high rates or percentages:

- Rate of injury deaths (e.g., suicide, homicide, drug poisoning, traffic accident, fall) 25 counties
- Ratio of mental health providers 24
- Rate of lung cancer mortality 24
- Rate of drug poisoning deaths 23
- Percentage of adult smoking 22
- Overall cancer mortality rate 22
- Ratio of dentists 20
- Percentage of residents with physical inactivity 19
- Average number of poor mental health days (in past 30 days) 18
- Percentage engaging in binge/excessive drinking 18
- Percentage of people with diabetes 18
- Ratio of Primary Care Physicians 18
- Percentage of adult obesity 17
- Percentage of driving deaths with alcohol-impairment 16
- Rate of chronic lower respiratory disease deaths for age 65+ 16
- Rate of stroke deaths 16
- Rate of suicide 16

Primary data from meetings and surveys was collected from April through July of 2018. The technique of discourse analysis was used to categorize comments, sort and count them, and calculate how often ideas were repeated. Secondary data started with the resources of County Health Rankings, but added more data from national and state sources in Indiana, Kentucky, and Ohio. Priorities were determined by consensus between the primary data responses and the supporting statistics. The priorities were also demonstrated by the average rank order according to each source of data (e.g., meeting, surveys, health department, statistics). The vulnerable populations who were oversampled in this CHNA were: African-Americans; Elderly residents; Latino residents; LBGTQ+ residents; refugees from Rwanda; and urban residents. Community Need Index scores were utilized to identify the likelihood of healthcare disparities at the ZIP Code level for all ZIP Codes in 25 counties.

Social Determinants of Health

This report features a new chapter on Urban Health. Three years ago, Social Determinants of Health (SDHs) were mentioned many times in the cities, but the results were diluted when combined with all regional responses. This time SDHs became top priorities for people who live in urban areas but also for people considering the child health issues. Healthy People 2020 (HP2020) defines SDHs as the "conditions in the environments in which people live, learn, work, play, worship, and age that affect a wide range of health, functioning, and quality-of-life outcomes and risks."

CHNA participants cited Poverty most often overall as an SDH. The SDH category also included mentions related to education, employment, environment (living conditions at home and/or hazards in the immediate community such as pollution or crime), violence, race, ethnicity, housing, homelessness, culture, and language. All four primary sources agreed on SDHs as a barrier to child wellness. In this context, 80% of the SDH comments specified education. Among urban participants, 11% cited SDHs as a top priority; housing and safety were mentioned most often. Although SDHs did not emerge as a top regional priority overall, the issue was identified among the top non-financial barriers and the top unmet needs at the regional level.

Emerging Issues

Several emerging areas of interest from the qualitative data are worth noting, although they are not yet high priorities. During the last cycle, the emerging ideas were the burden of high-deductible insurance plans and the heroin epidemic. This time around, those are identified as priority areas within Access to care and Substance abuse. For this cycle, many comments cited the following needs:

- Support for parents and families especially young parents who may lack the information and/or skills to be proactive in areas of child development, immunization, school attendance, and school readiness:
- Care for children especially the growing number of children whose parents are heroin addicts or have died from a drug overdose;
- Initiatives to combat addiction They should address all types of addiction, not just heroin; quite a
 few people mentioned the devastating impact of alcoholism on families, for example; and
- Social/emotional health including dealing with bullying, coping skills, positive outlook, self-control, stress management, and community activities that bring people together.

Community coalitions to address infant mortality and substance abuse were frequently mentioned as being 'handled well,' but always with the caveat that more remained to be done. Fourteen counties had infant mortality rates greater than the national rate of 5.9 per 1,000 live births. Nine counties had rates exceeding their state's rates. The highest mortality rates were found in Adams (10.1) and Highland (10), two of the poorest counties in Ohio. The well-publicized efforts around infant mortality may have influenced its having a lower profile among the top priorities this time.

Not surprisingly, some of the topics already discussed surfaced in the questions about unmet needs and barriers. All meeting attendees and survey respondents agreed that these issues were not being

³ https://www.healthypeople.gov/2020/topics-objectives/topic/social-determinants-of-health, accessed 12/19/2018.

handled well or addressed enough: Access to care/services; Mental health; Social Determinants of Health; and Substance abuse. Transportation made it to both the financial and non-financial list of barriers. The difference might be no public transportation in the county vs. not having enough money to put gas in the car.

The primary and secondary data agree to a remarkable degree at all levels: regional, county, and urban. They reflect similar concerns across a large and diverse region, and they reinforce the value of a comprehensive and collaborative approach to the Community Health Needs Assessment. There are few surprises; the region is aware of its challenges. Their daunting nature underscores the importance of working together to address complex and often systemic issues that can impact an individual and a community's health both directly and indirectly.

COMMUNITY HEALTH NEEDS ASSESSMENT

Chapter 1. Collaborative Partners

Nonprofit hospitals in the Greater Cincinnati and Greater Dayton regions combined their efforts and resources to produce a comprehensive and collaborative Community Health Needs Assessment (CHNA). Each participating healthcare system designated a representative to join the CHNA Committee. They signed an agreement with their respective member organizations, The Health Collaborative in Cincinnati or the Greater Dayton Area Hospital Association (GDAHA), to create the process and produce a report. The Southwest District of the Association of Ohio Health Commissioners partnered in the effort. They also provided representatives who could speak on the behalf of the 17 Ohio counties served by the hospitals. The hospitals will use the report as a basis for determining their top health priorities. They are listed on the cover of the report and below:

- The Christ Hospital Health Network
- Cincinnati Children's Hospital Medical Center
- Clinton Memorial Hospital
- Highpoint Health
- Kettering Health Network
 - o Fort Hamilton Hospital
 - Grandview Medical Center
 - Greene Memorial Hospital
 - Kettering Behavioral Medicine Center
 - o Kettering Medical Center
 - Soin Medical Center
 - Southview Medical Center
 - Sycamore Medical Center
- Lindner Center of Hope
- Mercy Health | Cincinnati region
 - Mercy Health Anderson Hospital
 - Mercy Health Clermont Hospital
 - Mercy Health Fairfield Hospital
 - o Mercy Health West Hospital
 - o The Jewish Hospital Mercy Health
- Mercy Health | Springfield Urbana region
 - Mercy Health Urbana Hospital

- Springfield Regional Medical Center
- Premier Health
 - Atrium Medical Center
 - Miami Valley Hospital
 - Miami Valley Hospital North
 - o Miami Valley Hospital South
 - Upper Valley Medical Center
- TriHealth
 - Bethesda Butler Hospital
 - Bethesda North Hospital
 - Good Samaritan Hospital
 - o McCullough-Hyde Memorial Hospital
 - o TriHealth Evendale Hospital
- UC Health
 - Daniel Drake Center for Post-Acute Care
 - o University of Cincinnati Medical Center
 - West Chester Hospital
- Wilson Health
- Wayne HealthCare

All county-level public health departments completed surveys, plus 5 city health departments.⁴ The health departments in Southwest Ohio and Northern Kentucky provided additional support, such as secondary data collection. The partnership with the Southwest District of the Association of Ohio Health Commissioners included:

- Adams County Health Department
- Brown County Health Department
- Butler County Health Department
- Champaign-Urbana County Department
- Cincinnati Health Department
- City of Hamilton Health Department
- Clark County Combined Health District
- Clermont County Public Health
- Clinton County Health Department
- Darke County General Health District
- Fayette County Public Health
- Greene County Public Health
- Hamilton County Public Health
- Highland County Health Department

⁴ In this report, all local health jurisdictions are referred to as 'health departments,' which means the operational entity of a county or city health district. The Northern Kentucky Health Department serves 4 counties.

- Miami County Public Health
- Middletown City Health District
- Norwood Health Department
- Piqua City Health Department
- Preble County Public Health
- Public Health Dayton & Montgomery County
- Sidney Shelby County Health Department
- Springdale Health Department
- Warren County Combined Health District

The CHNA Team involved four entities working closely together: The Health Collaborative (lead agency); the Greater Dayton Area Hospital Association; Gwen Finegan (lead consultant and project manager); and Public Health - Dayton & Montgomery County (secondary data collection for Ohio counties). The Health Collaborative (THC) contracted with Ms. Finegan to conduct a comprehensive and collaborative assessment for the healthcare systems and hospitals. The lead consultant assembled a team of four sub-contractors to assist her. Both THC and the Greater Dayton Area Hospital Association (GDAHA) managed the relationships and signed agreements with their respective member hospitals. The lead consultant initiated the connection with the Southwest District of the Association of Ohio Health Commissioners (AOHC), and both she and THC representatives attended six AOHC meetings. The lead consultant worked closely with Erik Balster, Director for the SW District of AOHC and Health Commissioner of Preble County to incorporate AOHC's requests and ensure smooth communication.

The lead consultant also worked closely with Dawn Ebron, Community Health Improvement Planning and Epidemiology Supervisor, and epidemiologists Kyle Wallace, Ashley Seybold, and Susan Herzfeld at Public Health - Dayton & Montgomery County to coordinate meetings and for secondary data collection. Interact for Health provided data from their Greater Cincinnati Health Status Survey as did PreventionFirst! from its PRIDE survey. Louise Kent, Planning Administrator for the Northern Kentucky Health Department, identified additional data sources for the Commonwealth of Kentucky and the three northern counties. The Cincinnati Health Department gathered data for the City of Cincinnati. Many others contributed to a successful process, and they are listed in Appendix A. Acknowledgments.

ROLES AND RESPONSIBILITIES

Hospitals

The hospitals agreed to the following:

- Identify a single point-of-contact as a representative on the CHNA Committee;
- Attend quarterly CHNA meetings or send a delegate;
- Participate in planning and design;
- Distribute invitations (by mail, email, in person, social media, and/or on bulletin boards) two weeks in advance of a scheduled meeting; and
- Provide feedback on the draft report.

Public Health Departments

AOHC represented its members by:

- Identifying the Southwest District Director as the single point-of-contact for communication and coordinator;
- Attending the quarterly CHNA Committee meetings;
- Forming an ad hoc working group and convening the region's public health epidemiologists; and
- · Sharing minutes and sign-in sheets from meetings.

CHNA Team

The Health Collaborative

Angelica Hardee, PhD, CHES

Senior Manager, Gen-H

The Health Collaborative is a nonprofit organization serving the Greater Cincinnati area. It works with its member hospitals on healthcare improvement projects, shares best practices, and gains exclusive access to comprehensive data. The CHNA project was assigned to the Gen-H team. Gen-H is a community-wide commitment to making health and healthcare a shared value in Greater Cincinnati and Northern Kentucky. Dr. Hardee served as THC's staff lead on the CHNA project, staring in mid-September 2017. Her responsibilities were to:

- Convene member hospitals;
- Manage the contractual agreements with hospitals;
- Liaison with GDAHA;
- Liaison with hospitals;
- Liaison with community partners;
- Recruit and direct the student interns;
- Coordinate design of the report cover;
- Manage the contractual agreement with the lead consultant;
- Arrange for administrative support for consulting team;
- Provide day-to-day oversight; and
- Report results to the board and other community stakeholders.

Colleen O'Toole, PhD

Chief Administrative Officer

Dr. Colleen O'Toole served as THC's staff lead on the CHNA project from May 2017 until mid-October 2017. As THC's executive sponsor, Dr. O'Toole initially contacted its member hospitals to determine their interest in sharing the cost and services of a consultant. They agreed to pursue a collaborative regional approach, and, for the third time, The Health Collaborative served as the convener and conduit for conducting a regional CHNA. She also reached out to Bryan Bucklew at GDAHA, and they agreed to combine efforts for one report to cover the service areas for both greater Cincinnati and greater

Dayton hospitals. Dr. O'Toole contracted with the lead consultant Gwen Finegan, who had crafted the 2016 Collaborative CHNA and been responsible for the 2013 CHNAs for six Mercy Health hospitals. Dr. O'Toole notified hospital members when it was time to budget for the CNHA project, and she initiated the process of obtaining signed agreements with each hospital or health system. She continued to provide executive oversight and guidance for the duration of the project.

Jason Bubenhofer

Manager, Business Intelligence

Mr. Bubenhofer collaborated with consultant Gwen Finegan to identify more than a dozen key health factors in which the Greater Cincinnati and Dayton regions have below average outcomes vs. United States national rates. He led the design and production efforts to create regional maps for each of these health factors at the county level.

Emily Kimball

Coordinator, Gen-H

Ms. Kimball scheduled team meeting times, disseminated meeting invitations, set up quarterly CHNA meetings, helped arrange webinar training for CHNA meetings, managed the student interns, procured all supplies, and provided handouts and refreshments for the county-level meetings.

Lisa Sladeck

Events Administrator

Ms. Sladeck researched hosts and sites for community meetings to ensure convenient and accessible locations, preferably in ZIP Codes at high risk for healthcare disparities. She scheduled more than 20 meetings across the tristate region. She coordinated all details with facilities, such as YMCAs, libraries, public health departments, and other community-based sites.

GDAHA

Shawn Imel

Director, Health Information Technology

Mr. Imel served in a capacity similar to Dr. Hardee's, providing liaison with GDAHA's member hospitals. GDAHA is a nonprofit organization serving the Greater Dayton area. It works with its member hospitals on healthcare improvement projects, shares best practices, and gains exclusive access to comprehensive data. Shawn continued his role from the 2016 CHNA to serve as GDAHA's lead on the project. He worked closely with the CHNA Team and helped identify meeting sites and participants in Greater Dayton. When he left GDAHA in July 2018, his supervisor Marty Larson took over his duties and oversight responsibility.

Marty Larson

Executive Vice President

Mr. Larson replaced Mr. Imel in July 2018 as GDAHA's representative. He too had involvement in the 2016 CHNA process and was able to assume responsibility seamlessly.

Bryan Bucklew

President and CEO

Mr. Bucklew led the strategic direction and operations of GDAHA from 2005 to 2018. He was the executive sponsor of the CHNA at GDAHA. Mr. Bucklew reached out to the member hospitals and recruited them to participate in this collaborative effort. Mr. Bucklew notified hospital members when it was time to budget for the CNHA project, and he initiated the process of obtaining signed agreements with each hospital or health system. He provided executive oversight and guidance for the duration of the project.

Consultants

The scope of work for the consultants included these deliverables:

- Primary data gathered via community meetings in 25 counties and via hard-copy and electronic surveys, with emphasis on identifying the needs of vulnerable and underserved populations.
- Collection of more than 140 secondary data measures for 25 counties.
- Conduct quarterly meetings with representatives of 35 hospitals.
- Attend meetings and coordinate efforts with the Director for the SW District of AOHC.
- Analysis and interpretation for each county as well as for the region.
- Write a comprehensive Community Health Needs Assessment report that consolidates all data and reflects the region's most pressing issues.
- Perform project management and supervision of subcontractors.

Gwen Finegan

Lead Consultant

Gwen Finegan is a senior consultant with extensive experience in the areas of planning, community development, community engagement, program development and evaluation, board retreats, training, and meeting facilitation. She has expertise in initiating and completing large-scale projects and engaging community participation at neighborhood and regional levels. She is the owner of Gwen Finegan Consulting Services and a partner in StoryCoaches, for digital storytelling. She has a BA degree from Wilmington College in Strategic Organizational Leadership.

Past CHNA experience includes her role as the Regional Director, Community Outreach for Mercy Health, where she developed the process, researched, and wrote the Community Health Needs Assessment reports for six hospitals serving urban, suburban, and rural areas. She shared best practices with other hospital members of the Greater Cincinnati Health Council (now known as The

Health Collaborative), and she served on a statewide committee of Catholic Health Partners to understand and implement the new IRS regulations for Community Health Needs Assessments. Ms. Finegan worked with THC and GDAHA and their member hospitals to produce the 2016 Collaborative CHNAs (one for Cincinnati hospitals and one for Dayton hospitals). She co-presented on collaborating with the Cincinnati Health Department at the 2016 annual meeting of the American Public Health Association. Three health systems hired her to assist them in developing their Implementation Strategies in response to the 2016 CHNA.

She teaches the Health Data Management course for the Department of Health Services Administration at Xavier University and currently serves on the Global Paramedic Higher Education Council (GPHEC)™.and the National Center for Accountable Care Communities, Inc.

Her role involved responsibility for the following activities:

- Day-to-day management of operations
- Identifying and vetting data resources
- Liaison with THC and GDAHA
- Regular reporting to THC
- Liaison with community organizations
- Liaison with Southwest Association of Ohio Health Commissioners
- Process design and implementation (including but not limited to timeline creation; creation of materials; creation of survey questions; meeting design; and overall approach and methodology)
- Quality control and oversight
- Supervision of subcontractors
- Support for hospital and public health representatives (including presentation at meetings, webinar training, communication by phone and email, facilitation of specific requests, and sharing best practice resources)
- Selection of data and creation of tables for mapping
- Creation of regional data tables
- Research for causes of death
- Designing and formatting final report
- Writing final report

She assembled the following team of qualified subcontractors with varied and complementary knowledge and experience:

Sadie Healy, Masters of Public Health

Sadie has an MPH from George Washington University and a Social Work degree from Calvin College. This educational combination is unique and enables her to carefully listen and quickly assess needs, problem areas, and opportunities for success. She worked on the family planning team to organize programs, campaigns and research projects at Jhpiego, an affiliate of Johns Hopkins University. Sadie managed customer relationships with over 200 hospitals in 22 low-resource countries for an NGO that sold surgical equipment. In addition to those relationships she worked with bio-medical engineers who maintained the surgical equipment and the doctors who trained the new staff on how to use the

equipment. She also managed the Homeless Prevention and Rapid Re-Housing program for the city of Santa Monica. She worked to ensure clients, many of whom struggled with addiction, were able to remain housed following the financial crisis.

Her role involved responsibility for the following activities:

- Assisting with communications and operational strategies
- Managing the process of scheduling and marketing meetings
- Liaison with community organizations
- Meeting facilitation
- Primary data collection and analysis
- Creation of community profiles
- Creation of the regional resource list

Tomika Hedrington, Masters in Human Resource Development

With more than 13 years of experience in the housing field, Tomika Hedrington is skilled at HUD program development, compliance, and audit process. She is a specialist in Assessment of Fair Housing, CDBG, and HOME programs. Tomika manages the Fair Housing and Section 3 programs for the City of Hamilton in Butler County. She also has work experience in mental health advocacy, case management, and housing placement. During her personal time, she is a board member on the Butler County Housing and Homeless Coalition and City of Hamilton Diversity and Inclusion Committee.

Her role involved responsibility for the following activities:

- Meeting facilitation
- Secondary data collection
- Analysis of secondary data and creation of tables
- Primary data collection
- Creation of community snapshots and CNI maps
- Creation of community profiles
- Analysis of primary data and creation of tables
- Compilation of data resource list
- Contributing to the section on child health in Greater Dayton

Robyn Reepmeyer, Masters of Public Health

Robyn Reepmeyer holds a Bachelors of Arts in Communication and a Masters of Public Health. She is an experienced program manager with a 12-year history of public health advocacy and assisting hospitals with quality improvement, physician engagement, community engagement, and partnerships.

Past experience includes six years as a Program Manager with MindPeace, working to increase access to mental healthcare for children in Greater Cincinnati. She managed relationships with 65+ school teams, including creating detailed needs assessments and establishing the first quantitative data collection tool to be used by school mental health teams. For three years, Ms. Reepmeyer was the Provider Network Development Specialist at Cincinnati Children's Hospital with the Health Network by

Cincinnati Children's, which served high risk children on Medicaid in the region. She managed relationships with independent pediatric practices and was an active leader in numerous community events organized to serve vulnerable children and families in the community. Ms. Reepmeyer also worked for the TriHealth Physician Hospital Organization, where she cultivated and managed relationships with 60+ independent physician practices. She provided training for practice teams on value-based reimbursement.

In her personal time, Robyn volunteers with Junior League of Cincinnati and has served as Chair of Refugee Connect and Chair of the Community and Outreach committee. For the last four years, she has served on the LSDMC for the Academy of World Languages, a Cincinnati Public School.

Her role involved responsibility for the following activities:

- Meeting facilitation
- Identifying and vetting data resources
- Secondary data collection
- Analysis of secondary data and creation of tables
- Primary data collection
- Creation of community snapshots and CNI maps
- Creation, formatting, proofreading, and editing of community profiles
- Analysis of primary data and creation of tables
- Creation of population graphs
- Research on resources

Amelia Bedri

A 2018 graduate of Xavier University's Health Services Administration program, Amelia Bedri works at Paradise Home Care, LLC. She previously worked for three years as a Validation Specialist with Anthem Blue Cross Blue Shield and earned her Accident/Health and Life Insurance License in 11 states. Ms. Bedri also did Market Research for Anthem and has a solid background on the Affordable Care Act.

Her role involved responsibility for the following activities:

- Meeting facilitation
- Secondary data collection
- Analysis of secondary data and creation of tables
- Primary data collection
- Creation of community snapshots and CNI maps
- Creation of community profiles
- Analysis of primary data and creation of tables
- Research and description of vulnerable populations

See the Acknowledgments in Appendix A for a full list of everyone who contributed to a successful effort.

Chapter 2. Communities Served

DESCRIPTION

Hospitals reviewed their standard method of evaluating a geographic service area, for example where 75% or more of their patients live. They also considered geographic areas where vulnerable and underserved populations live – both within the service area (in a 'doughnut hole') or in areas immediately adjacent to the service area traditionally considered for marketing or statistical purposes. This approach recognizes that people may live in or next to a service area but encounter financial or other barriers that keep them from seeking hospital care. Figure 1, below, shows the 25 counties of the Tristate region included in the CHNA: three in Northern Kentucky, five in Indiana, and 17 in Ohio.

Regional Map **Community Health Needs Assessment** THE HEALTH **Cincinnati-Dayton Region** ard City 1 Shelby [33] Winchester (33) [35] Champaign Darke [36] Miami Castle Clark 70 Richmo Montgomery Union Fayette Butler Clinton Highland Hamilton Dearborn Versailles Ohio Brown Adams Falmouth 9 68 [27] 75

FIGURE 1. 25-COUNTY REGION

DEFINITION

The healthcare systems identified which counties included the geographic areas served by their hospitals. See Table 1 below.

TABLE 1. HOSPITAL SERVICE AREAS

Participating Hospitals and Counties Served

Hospital / System Name	Hospital Facilities	Service Areas
	Included in CHNA	Defined by County
The Christ Hospital Network	The Christ Hospital	Butler, Clermont, Hamilton and Warren Counties in Ohio; Boone, Campbell, and Kenton Counties in Kentucky
Cincinnati Children's Hospital Medical Center	Limited Scope: Requested results from three questions about Child Health and provided Cincinnati Children's summary.	Butler, Clermont, Hamilton, and Warren Counties in Ohio; Boone, Campbell, and Kenton Counties in Kentucky; and Dearborn County in Indiana
Clinton Memorial Hospital	Clinton Memorial Hospital	Clinton and Fayette Counties in Ohio
Highpoint Health	Highpoint Health	Dearborn, Ohio, and Switzerland Counties in Indiana
Kettering Health Network	Fort Hamilton Hospital	Butler County in Ohio
Kettering Health Network	Grandview Medical Center	Montgomery and Preble Counties in Ohio
Kettering Health Network	Greene Memorial Hospital	Greene County in Ohio
Kettering Health Network	Kettering Behavioral Medicine Center	Montgomery County in Ohio
Kettering Health Network	Kettering Medical Center	Miami, Montgomery, and Warren Counties in Ohio
Kettering Health Network	Soin Medical Center	Clark and Greene Counties in Ohio
Kettering Health Network	Southview Medical Center	Montgomery County in Ohio
Kettering Health Network	Sycamore Medical Center	Montgomery County in Ohio
Lindner Center of Hope	Lindner Center of Hope	Butler, Clermont, Clinton, Hamilton, Montgomery, and Warren Counties in Ohio
Mercy Health Cincinnati Region	Mercy Health - Anderson Hospital	Clermont and Hamilton Counties in Ohio
Mercy Health Cincinnati Region	Mercy Health - Clermont Hospital	Brown, Clermont, Clinton, and Hamilton Counties in Ohio
Mercy Health Cincinnati	Mercy Health - Fairfield	Butler, Hamilton, and Warren
Region	Hospital	Counties in Ohio
Mercy Health Cincinnati	The Jewish Hospital - Mercy	Butler, Clermont, Hamilton, and
Region	Health	Warren Counties in Ohio
Mercy Health Cincinnati Region	Mercy Health - West Hospital	Hamilton County in Ohio
Mercy Health Springfield Region	Mercy Health - Urbana Hospital	Champaign County in Ohio

Participating Hospitals and Counties Served, continued

Hospital / System Name	Hospital Facilities Included in CHNA	Service Areas Defined by County
Mercy Health Springfield Region	Springfield Regional Medical Center	Clark County in Ohio
Premier Health	Atrium Medical Center	Butler and Warren Counties in Ohio
Premier Health	Miami Valley Hospital	Greene, Miami, Montgomery, and Shelby Counties in Ohio
Premier Health	Miami Valley Hospital North	Miami and Montgomery Counties in Ohio
Premier Health	Miami Valley Hospital South	Greene and Montgomery Counties in Ohio
Premier Health	Upper Valley Medical Center	Darke, Miami, and Shelby Counties in Ohio
TriHealth	Bethesda Butler Hospital	Butler County in Ohio
TriHealth	Bethesda North Hospital	Butler, Clermont, Hamilton, Warren Counties in Ohio
TriHealth	Good Samaritan Hospital	Butler, Clermont, Hamilton, Warren Counties in Ohio
TriHealth	McCullough-Hyde Memorial Hospital	Butler and Preble Counties in Ohio; Franklin and Union Counties in Indiana
TriHealth	TriHealth Evendale Hospital	Butler, Clermont, Hamilton, Warren Counties in Ohio
UC Health	Daniel Drake Center for Post-Acute Care	Butler, Clermont, Hamilton, Warren Counties in Ohio
UC Health	University of Cincinnati Medical Center	Butler, Clermont, Hamilton, Warren Counties in Ohio
UC Health	West Chester Hospital	Butler and Warren Counties in Ohio
Wilson Health	Wilson Health	Shelby County in Ohio
Wayne HealthCare	Wayne HealthCare	Darke County in Ohio

Chapter 3. Process and Methods

For the third time, The Health Collaborative (THC) convened nonprofit hospitals to participate in a collaborative CHNA. THC retained the elements that worked well three years ago, incorporated feedback for improvement, and reached out to local health departments for more active partnership. What worked well was the willingness of hospitals in Greater Cincinnati and Greater Dayton to work together on a combined regional plan. Another asset was the active participation of hospital and health department representatives in the design process and at quarterly meetings. These features were contributing factors to the significant increase in participation for primary data collection. The CHNA Team applied the same guiding principles as in the prior cycle.

PRINCIPLES

The approach to designing a regional and community-oriented CHNA started with five key attributes:

Collaborative – The hospitals were active participants in contributing to the design and execution of the CHNA. Their member organizations, THC and the Greater Dayton Area Hospital Association (GDAHA), were key to the collaboration and had representatives at the table. Other organizations joined the effort, especially members of the Southwest Association of Ohio Health Commissioners, the Northern Kentucky Health District, and Interact for Health, a grantmaking nonprofit which serves 20 counties in the Greater Cincinnati, Northern Kentucky, and Southeast Indiana region.

Inclusive – THC, hospitals, and health departments cast the net widely to include vulnerable populations and the agencies serving them. Choices of meeting spaces took into consideration access, transportation, welcoming environment, and locations easily accessible to underserved populations.

Participatory – About one hour of each 90-minute community meeting was devoted to hearing from the people who arrived to share their ideas and experiences. In addition to community meetings, surveys contained mostly open-ended questions. Every effort was made to ensure that opinions were captured verbatim.

Reproducible – Facilitators asked the same questions at meetings, interviews, and in surveys. If people could not attend a meeting, they had the opportunity to respond to the same questions via survey. Facilitators asked consistent questions in urban areas, rural areas, large counties, and small counties.

Transparent – The consultants created 'County Snapshots' from secondary data to share at community meetings. Each County Snapshot was one page. Attached to the Snapshot was a Community Need Index (CNI) map for all the ZIP Codes per county, which was one or two pages depending on the number of ZIP Codes. (The City of Cincinnati shared city-level data with participants in the meetings they hosted and facilitated.) Meeting attendees first answered the question about the 'most serious health issues' in their county or city before receiving the Snapshot and CNI map to avoid influencing their first top-of-mind answer. Attendees had the same information that the meeting facilitators had. At each meeting, facilitators shared when and where the final report would be available to the public – on THC, GDAHA, and hospitals' websites.

INVOLVEMENT OF LOCAL HEALTH DEPARTMENTS

THC had previously included the Cincinnati Health Department, Hamilton County Public Health, and the Northern Kentucky Health Department as partners in the 2016 CHNA. Effective January 1, 2020 the Ohio Department of Health (ODH) requires that local health departments and tax-exempt hospitals align to a three-year timeline for assessments and plans. ODH recommends one of two models for partnering on implementation: 1) one joint plan that serves all participating health departments and nonprofit hospitals engaged in its development, or 2) individual assessment plans that are aligned and informed by collaborative assessment and planning efforts of a collaborative group. Either option satisfies the State's requirement to link priorities and implementation plans to its own State Health Improvement Plan. As a result, THC and its lead consultant reached out to the Southwest Association of Ohio Health Commissioners (AOHC) in the spring of 2017. Rather than wait until 2020, the consultant believed that it was important to identify ways to collaborate and to align population health planning in advance of the mandatory timeframe, for the benefit of the communities served as well as to ease the future transition.

Starting in June 2017, the Southwest AOHC graciously invited the THC representatives to two of its regular member meetings and formed an ongoing working group that represented 14 Health Departments. See Appendix B for list of members who volunteered on 9/13/17 to serve on the ad hoc CHNA Public Health Work Group and others who subsequently attended a meeting. Below is a summary of the meetings for discussing the CHNA process and how best to align efforts. See Appendix C for a crosswalk of the IRS requirements for nonprofit hospital CHNAs and Public Health requirements for Community Health Assessments (CHAs).

TABLE 2. MEETINGS BETWEEN CHNA TEAM AND AOHC - SW DISTRICT

Date	Location	Type of Meeting
6/23/17	Greene County Public Health in Xenia	AOHC SW district meeting
8/25/17	Springdale Health Department	AOHC SW district meeting
10/26/17	Warren County Combined Health District in Lebanon	CHNA Public Health Work Group (Work Group) ad hoc meeting
11/16/17	Warren County Combined Health District in Lebanon	Work Group meeting
11/28/17	Wright State University in Dayton	Work Group meeting with focus on epidemiologists and those responsible for data collection
3/30/18	Greene County Public Health in Xenia	AOHC SW district meeting

The Health Departments shared the additional requirements for their PHAB accreditations, made requests for additional data, and helped in several key ways. The Health Departments requested more demographic data; additional data points for mental health, substance abuse, and chronic disease; and hospital utilization data. Epidemiologists from Public Health -- Dayton and Montgomery volunteered to use their resources to extract 141 data points for the past two years for Ohio counties. These data included what the prior CHNA collected as well as SW AOHC's additional data requests. The Cincinnati Health Department collected and analyzed their own data in alignment with county data. The Director of

the Southwest AOHC agreed to be the point person and coordinate communications with THC and the consultant. The Health Departments offered to publicize meetings within their jurisdictions, and asked if they could conduct supplemental meetings.

OVERVIEW OF METHODS

For the collaborative design, the process for gathering primary data, and the process for identifying, collecting, interpreting, and analyzing secondary data, the consultants referenced numerous methods for both qualitative and quantitative data. The consultants sought data that reflected recent as well as emerging issues by people who lived in the hospitals' service areas, with attention to vulnerable populations and social determinants of health. Secondary data provided information about demographics, health conditions, and health-related issues as of 2016. Primary data reflected the opinions and attitudes of individuals and agencies motivated to attend a meeting or complete a survey. Their passion and level of interest is helpful to hospitals who are contemplating future programs that depend on community support. While not designed to be statistically representative of all 3.3 million residents of the region, there was often remarkable alignment among the top 5-10 priorities from meetings, individual surveys, agency surveys, and health departments. Here is a brief description of the activities and tools utilized most often.

- Analysis of priorities to identify areas of consensus from all data sources
- Communication by email and letter to past and prospective meeting attendees
- Community meetings that included a visual, interactive, and collective multi-voting exercise (3 dots) to identify the top three priorities of residents
- Community Need Index (See Appendix D for more information.)
- Comparison of most frequent topics by geographic area and across data source (i.e., community meeting participant or survey response from individual, agency, or health department)
- Consultation with topic experts (i.e., epidemiology, air quality, public health)
- Design and feedback meetings with hospital and health department representatives
- Discourse analysis to categorize and analyze key concepts and topics in all collected responses
- Geographic Information System (GIS) mapping program to identify compelling data and represent data visually
- Marketing materials for hospitals, health departments, and meeting hosts to use or adapt to their needs
- Meeting sites, with refreshments, in convenient locations that were welcoming, accessible, and perceived as community asset or resource
- Online databases for researching accurate and reliable data
- Oversampling with vulnerable populations and the general public, including focus groups, use of interpreters and translators, and surveys administered one-to-one in person and via tablet at events
- Proofreading at least twice of secondary data entry for accuracy and consistency
- Regular communication with hospital and health department representatives
- Review of reports and publications on health, and health-related, topics
- Scripts, handouts, and supplemental resource materials provided to trained facilitators and scribes
- Shared data at meetings in form of County Snapshots and Community Need Index maps
- Standard set of stakeholder questions (for individual, agency, meeting, health department)

- SurveyMonkey (Gold) for tracking responses at meetings, from interviews, or on surveys, and use
 of feature to create custom tags for each response
- Tabulation of responses by geographic area, region-wide and for immigrants, children, and urban residents
- Team approach with diverse consultants
- Training, in person and via webinar, for CHNA Team, health departments, hospitals, and nonprofits
 interested in facilitating and scribing for supplemental meetings to target sub-populations or subcounty geographic areas. This ensured consistent facilitation, process, and recording of meeting
 comment and priorities.
- Trend analysis that considered local data measures worse that state and/or U.S. measures and/or trending worse than prior years
- Word count to determine frequent categories and to identify dominant topic within a category (e.g., how many times 'heroin' was mentioned within 'Substance abuse' category)

VULNERABLE POPULATIONS

The IRS requires that hospitals gather input from medically underserved, minority, and low-income populations and encourages a broad range of input from people who live or organizations who serve vulnerable residents of the community. There can be dynamic tension between asking for open sharing of opinions while also requesting potentially sensitive demographic information. Participants were not asked to disclose demographic information at meetings. Individual survey respondents were given the option to disclose race, ethnicity, or address.

To ensure broad representation but also inclusion of vulnerable populations, the CHNA Team and its partners did the following:

- Marketing the community meetings through hospitals, health departments, and community-based nonprofit organizations with follow-up email and phone calls to nonprofit agencies that had not been engaged in past CHNA meetings.
- Addressed two meetings of grantees for Interact for Health's Thriving Community initiative to publicize the meetings and share the link to the online survey.
- Solicited input in smaller focus group settings for people who were African-American; Latino; elderly; identifying as belonging within the LBGTQ+ community; or members of Cincinnati's Creating Healthy Communities initiative – and asked them to share the survey link with friends, family, and colleagues.
- Engaged native speakers who were health and outreach workers to conduct one-on-one surveys with Latinos and refugees from the conflict in Rwanda.
- Sent college student interns to community events and festivals, which attracted the general public as well as those which targeted specific populations, such as Cincy Cinco, Asian Food Fest, and Juneteenth (among others) they conducted the surveys on mobile tablets with drop-down menus.
- People Working Cooperatively also administered mobile surveys in low-income homes, for elderly and disabled residents, where their nonprofit was making repairs and/or accessibility modifications.
- Medical offices shared surveys with patients who were minorities or receiving substance abuse treatment.

Survey Responses from Agencies

Responding agencies served all counties, with at least 3 agencies in each county and as high as 34 agencies serving Hamilton County, the most populous county. Of those agencies which identified the populations most impacted by priority health issues, here are the populations mentioned. (They do not include specific neighborhoods or towns that were mentioned by name.) The survey question was: "What populations within your community are most impacted by these health issues?"

TABLE 3. AGENCIES: POPULATIONS MOST IMPACTED

Populations Most Impacted Identified by Agencies

Populations Most Impacted	# Mentions	% of Mentions
Low-income	30	49.0%
Children	20	19.6%
African Americans & people of color	14	13.7%
Children and the elderly (not including children mention separately)	12	11.8%
People who live in a city	5	4.9%
Young adults	5	4.9%
Elderly (not including elderly mentioned with children)	4	3.9%
People with disabilities	3	2.9%
People with low level of education	3	2.9%
People who live in rural areas	2	2.0%
People with mental health and substance abuse	2	2.0%

Survey Responses from Health Departments

The CHNA Team received responses from all County Health Departments plus local Health Departments in City of Cincinnati, City of Hamilton, City of Middletown, City of Norwood, and City of Springdale. Of those Health Departments which identified the populations most impacted by priority health issues, below are the populations mentioned. (The table does not include specific neighborhoods or towns that were mentioned by name.) The survey question was: "What populations within your community are most impacted by these health issues?"

TABLE 4. HEALTH DEPARTMENTS: POPULATIONS MOST IMPACTED

Populations Most Impacted Identified by Health Departments

Populations Most Impacted	# Mentions	% of Mentions
Low-income	14	32.6%
Children	8	18.6%
African Americans & minorities	5	11.6%
People with mental health issues, including addiction	4	9.3%
Elderly	3	7.0%
Families	2	4.7%
Young adults	2	4.7%

Supplemental Surveys

A total of 223 mobile surveys were collected by People Working Cooperatively, a nonprofit organization, and by college student interns between 4/12/18 and 7/26/18. The interns were undergraduate and graduate students from the University of Cincinnati Health Promotion and Education Department. THC utilized a mobile version of the survey to collect additional responses from people who might not attend meetings. The CHNA Team modified the consumer survey with more drop-down menus (vs. open-ended questions) to enable quicker completion. Events were found via Facebook, community event postings, non-profit websites, and social media. They included events designed to attract Latinos, African-Americans, LGBTQ+ community, Asians, families with children, and/or the general public. All surveys at events were collected at either public places (e.g. parks, community centers) or with permission of private sponsors. Two to four students attended each event. Respondents lived in 13 counties, with the most participants living in Hamilton County (142, or 63.7%), Butler County (23, or 10.3%), and Montgomery County (22, or 9.9%). PWC surveyed seniors at whose homes they were making home repairs and/or accessibility modifications. Their representatives used tablets to collect answers at the resident's home. The interns collected responses on tablets at the following community events:

- Asian Food Fest
- Center for Closing the Health Gap Expo
- Child Health Expo
- Cincy Cinco
- City Flea Market
- Family Day at the YMCA
- Food Truck Rally
- FreeStore FoodBank's Hunger 5K
- Juneteenth
- Over-the-Rhine 5K
- Salsa on the Square
- YMCA Healthy Kids Day

Supplemental Meetings

Public Health - Dayton & Montgomery County conducted additional meetings to obtain input from vulnerable populations: 2 meetings with African-Americans, Latinos, seniors, and 3 meetings with members of the LGBTQ+ community. THC also conducted an extra meeting in Hamilton County for members of the LGBTQ+ community in Greater Cincinnati.

Race & Ethnicity Information

Below are the results, from the surveys, of how many people voluntarily identified their race and/or ethnicity. For comparison, below is the breakdown by state and for the two most populous counties (with the largest cities) as of 2016:

TABLE 5. COMPARATIVE DEMOGRAPHICS - RACE & ETHNICITY

Region's	Race	and	Ethnicity	Data
----------	------	-----	------------------	------

Race/Ethnicity	Hamilton County	Montgomery County	ОН	KY	IN
American Indian	0.1%	0.2%	0.9%	0.2%	0.2%
Asian	2.4%	2.0%	2.4%	1.3%	2.0%
Hispanic	2.9%	2.6%	3.5%	3.3%	6.5%
Black	25.7%	20.5%	12.1%	7.9%	9.2%
White	66.4%	71.7%	80.0%	87.5%	84.0%
Two or more races	2.5%	3.0%	2.2%	2.1%	2.2%

For the THC-administered surveys, there were optional questions for personal information, including race. These questions were not asked at the county meetings. Race and ethnicity results were available for the WeTHRIVE! survey administered separately by Hamilton County Public Health and shared with the CHNA Team for inclusion in the Community Profile for Hamilton County. The combined survey response from individuals yielded a total of 1,286 responses. Of which 62%, or 799, provided information about race and/or ethnicity. Of those who replied, 77.7% percent identified as white; 15.6% black; and 8.8% Latino. Below are the results by survey for participants who did provide this information.

Online Consumer Survey

- Total responses: 492
- 245, or 49.8%, answered the question, "What is your race?" Of those who disclosed race, they were:
 - White: 210, or 85.71% of those who answered the question about race
 - o Black: 33, or 13.47%
 - American Indian or Alaska Native: 1, or 0.41%
 - o Asian: 1, or 0.41%

Latino Consumer Survey

- Total responses: 74
- TriHealth Outreach Ministries and Santa Maria Community Services surveyed their patients/clients who identified as Latino.
- 70, or 94.6%, answered the question regarding race.
 - o 2 people, or 2.9% identified as White.
 - o 68 people, or 97.1% answered 'Other'
 - 53 identified as Hispanic or Latino
 - 15 identified as White and Hispanic
- Some of these respondents shared their country of origin.
 - o 7 identified as Guatemalan
 - o 4 identified as Puerto Rican
 - 1 identified as Honduran

Rwanda Refugee Survey

- Total responses: 39
- Race: Only 4 people, or 10.26%, answered the question regarding race, and all identified as Black.
- Ethnicity: TriHealth Outreach Ministries surveyed patients who were African refugees fleeing the
 conflict in Rwanda. Refugees from Rwanda belong to one of these ethnic groups: Hutus, Tutsis,
 and the Twa. A community health worker asked the questions in the Kirundi language.

WeTHRIVE! Survey

Hamilton County Public Health surveyed county residents (not living in the City of Cincinnati) on the health, safety, and well-being of the population, as part of its WeTHRIVE! initiative. Out of 666 responses that Hamilton County Public Health shared with the consultants, 558 expressed a health or health-related concern. (Not included were concerns about code enforcement, general civic matters, private property complaints, general public services, or staffing.) Below is the breakdown by race and ethnicity.

TABLE 6. RACE & ETHNICITY OF WETHRIVE! RESPONDENTS

WeTHRIVE! Health Responses

Race/Ethnicity	# of Respondents With Health Concerns	% of Respondents with Health Concerns
White Non-Hispanic	409	73.30%
Black Non-Hispanic	88	15.80%
Biracial	4	0.72%
Mixed race	2	0.36%
Hispanic	2	0.36%
Native American	2	0.36%
Asian	1	0.18%
Israelite	1	0.18%
White Middle-Eastern	1	0.18%
Did Not Disclose	48	8.60%

Healthcare Equity and Disparity

The Community Need Index (CNI) identifies the severity of health disparity based on certain barriers known to limit healthcare access. Catholic Healthcare West and Solucient developed the original CNI maps more than 10 years ago. They conducted validation testing on this standardized approach to create a high-level assessment of relative need. Appendix D contains a more detailed description from Dignity Health.⁵

For ambulatory sensitive conditions, the highest need ZIP Codes had hospital admission rates 97% higher than the lowest need ZIP Codes – almost twice as high. These are conditions that can be successfully treated in an outpatient setting and would not usually require hospital admission.

The validation testing affirmed the link between community need, access to care, and preventable hospitalizations. A comparison of CNI scores to hospital utilization showed a strong correlation between high need and high use. Admission rates were more than 60% higher for communities with the highest need (CNI score = 5) compared to communities with the lowest need (CNI score = 1).

CNI scores were calculated based on specific barriers to access, shown in Table 7 on the next page.

⁵ Dignity Health. (nd). Improving public health & preventing chronic disease: CHW's Community Need Index. https://www.dignityhealth.org/-/media/Service%20Areas/arizona/PDFs/dignity-health-community-need-index-brochure3213448.ashx?la=en

⁶ Roth, R., Presken, P., and Pickens G. (2004). "A Standardized National Community Needs Index for the Objective High-Level Assessment of Community Health Care." San Francisco: Catholic Healthcare West. www.dignityhealth.org/stellent/groups/public/@xinternet_con_sys/documents/webcontent/084757.pdf.

TABLE 7. COMMUNITY NEED INDEX - BARRIERS

Barriers Contributing to Health Disparities

Barrier	Description	Reason for Inclusion in CNI Score
Income	Percentage of elderly, children, and single parents living in poverty	Patients may be less able to pay for insurance and/or health expenses.
Cultural/ Language	Percentage Caucasian/ non- Caucasian and percentage of adults over the age of 25 with limited English proficiency	Barrier can contribute to increased prevalence of disease and lower recruitment into government health programs. Patients may not understand medical instructions or be able to read prescription labels.
Education	Percentage without high school diploma	It is an indicator of poor health and increased likelihood of poverty and lack of insurance. Patients may not recognize early disease symptoms or understand medical information.
Insurance	Percentage uninsured and percentage unemployed	Patients may delay or forego treatment, resulting in hospitalization for chronic conditions.
Housing	Percentage renting houses	Rental housing is more likely to be sub-standard and be located in areas with higher crime rates, lower quality schools, limited healthy food choices, and fewer recreational opportunities. It is associated with transitory lifestyles that may deter health prevention.

The CNI is an objective and unbiased assessment of community need and socioeconomic barriers to health care. A high CNI score is a warning sign. It announces: 'Look here! People living in this ZIP Code are more likely to have a disadvantage in accessing care, affording care, preventing and managing disease, obtaining an early diagnosis, having access to health information, and understanding medication and doctors' instructions.'

The CNI is a starting point for looking at geographic areas with a fresh perspective. Hospitals cannot always know about the barriers experienced by people who don't come into the hospital. This is a foundation on which to layer specialized knowledge, local context, and information about emerging trends. Addressing the underlying causes of health inequity and disparity of care can also achieve the Triple Aim of improved care for individuals, improved health of the community, and reduced costs associated with unnecessary hospitalizations and diseases discovered only at a late stage.

PRIMARY DATA

Almost 1,300 people had an opportunity to identify and prioritize health and health-related issues at a meeting or by survey. Twenty-three county- or district-level public health departments responded by survey, and the CHNA Team also received survey responses from 5 city-level health departments. Ninety-six nonprofit organizations completed surveys, and they served residents in every county. Total response far exceeded the level of response experienced three years earlier for the 2016 CHNAs in Cincinnati and Dayton.

Primary data was obtained, with a uniform set of questions, via the following:

- There were 42 meetings, held in 23 counties, which attracted 463 representatives of community organizations, the general public, and/or members of medically underserved and vulnerable populations—to identify barriers to care (financial and non-financial), give input for current needs assessment, prioritize issues, and identify resources to address health and health-related issues.
- Online surveys of individuals (828), agencies (96), and public health departments (28) throughout the region.
- The CHNA Team asked each health system if any hospital had received comments from the public for the CHNA. In July 2018, Good Samaritan Hospital closed in Dayton. Premier Health has held public meetings with community stakeholders. Residents have had the opportunity, and continue to have the opportunity, to express their opinions and wishes as part of the CHNA process. Comments were tabulated and are a part of the CHNA report. As part of the CHNA process, Premier is committed to investing in both healthcare and other economic development activity in the community most affected. This process, related to the reuse of the Good Samaritan site and other community benefit activities, will continue into the future.

None of the other health systems or hospitals reported receiving written comments from the public regarding the 2016 CHNA or its subsequent implementation strategies. THC will accept comments for future CHNAs by emails (chna@healthcollab.org).

Community Meetings

See Appendix E for a list of all meetings and the number of attendees and Appendix E for a list of all attendees, per the sign-in sheets collected at each meeting.

Invitations and Marketing

Any individual or agency representative who gave their address during the 2013 or 2016 CHNA process was added to an invite list, and THC mailed them an invitation to the meeting scheduled in their county. The consultants created an invitation tracking document that included previous attendees and added nonprofit organizations in each county that had either a phone number, street address, or email discoverable through a Google search. A total of 696 individuals or nonprofit agencies were invited. They received a colorful 8-1/2" by 11" flyer with the meeting details and information outlining the purpose and goals for the meeting and CHNA process. THC ensured all invitees were contacted. In total they sent 544 emails and 376 letters by first-class mail. The CHNA Team also added a field for providing an optional email address to the meeting sign-in sheet for future CHNA meetings. (Note: only agencies are required to provide contact information on the sign-in sheet.)

The consultants made phone calls to agencies that had not previously attended a CHNA meeting as well as to strategic organizations that serve vulnerable populations and/or have a broad reach, e.g., United Way. Following the phone conversations, they would send to interested persons an email with the necessary information for them to distribute. THC sent flyers to hospitals and to meeting host sites for posting and distribution. The consultants also posted upcoming meetings every two weeks in the Interact for Health e-newsletter: Health Watch, which is emailed across 20 counties.

The consultants sent flyers to public health departments to post and distribute. Some health departments publicized meetings on their social media pages. Several health departments held additional meetings and publicized the THC/GDAHA meetings simultaneously and/or in a new joint flyer. These included: Cincinnati Health Department, Clark County Combined Health District, Clermont County Public Health, and Public Health - Dayton & Montgomery County. Examples of flyers are provided in Appendix F. THC provided a template, which was easily adapted. The examples show how some health departments and hospitals hosted, promoted, offered incentives, or customized the invite to encourage attendance.

The Stretch goal for meetings was to attract 678 people, representing 0.02% of the region's population. The CHNA Team did not meet this target, but did engage 463 people who attended the meetings. This was a 229% increase over the 202 people who attended a meeting in the previous cycle. The largest turnout was in Dayton, where a hospital was closing and where Public Health - Dayton & Montgomery County provided a free meal for dinner. Public Health - Dayton & Montgomery County also provided \$10 Subway gift cards at their supplemental meetings and promoted meetings on their Facebook page. Part of the increase in attendance is due to the supplemental meetings held by health departments. More than one-third of participants attended a meeting held by the health departments in Clark, Clermont, and Montgomery Counties and the City of Cincinnati.

The CHNA Team collected and reported RSVPs by email. A direct phone number was provided for RSVPs but was seldom utilized.

Types of Stakeholders Invited:

Advocacy groups

American Cancer Society

American Red Cross

Behavioral Health providers

Boards of Mental Health and Addiction Services

Boards of Recovery and Mental Health

Services

Cancer centers

Chambers of Commerce

Charitable pharmacies

Child care providers

Child development centers

Children's advocacy organizations

Children's Services

Churches

Civic groups

Coalitions - Substance abuse

Community Action Agencies
Community coalitions

Community colleges

Community development organizations

Community members

Community outreach workers

Council on Aging

Council on Rural Services

Courts

Crisis centers

Daycare providers

Dental care

Drug prevention & education programs

Drug recovery and treatment centers

Drug-free alliances and coalitions

Early childhood intervention Educational Service Centers

Elected officials

Emergency food distributors

Emergency Management Agencies

Environmental Services

Fair Housing

Faith-based organizations

Family and Children First Councils

Family Resource Centers

Fire & EMS

Food pantries and/or soup kitchens

Foundations Free clinic

Habitat for Humanity

Homeless shelters and advocates

Housing providers

Human service nonprofits Infant mortality coalitions

Insurance

Job & Family Services Job Corps Center K-12 schools

Latino outreach groups Law enforcement

Legal Aid

LGBTQ+ organizations

Libraries

Local government

Local or regional committee focused on health

issue(s)

March of Dimes Medical schools Mentoring

Minority business organizations Minority health nonprofits

National Alliance on Mental Illness (NAMI)

Neighborhood organizations

Nutrition services
One Stop Jobs Centers
Parenting support groups

Parks

Patient advocates and navigators

Patient support groups

People Working Cooperatively

Pharmacies
Physician offices
Planned Parenthood

Policy makers

Pregnancy Resource Centers

Preschool providers Prevent Blindness

Programs supporting mothers and babies

Public housing

Rape survivor support services

Recreation centers Refugee resettlement Regional planning

Rehabilitation & nursing facilities

Religious orders Rotary Clubs Salvation Army School districts

School-based School Centers

Senior Centers

Senior Services agencies

Services for blind and visually impaired Services for developmentally disabled Shelters / services for victims of abuse Soil and water conservation district

St. Vincent DePaul Society

Substance abuse prevention organizations

Support groups
Training programs

Transitional and supportive housing

Transportation agencies

United Way Universities

University Extension Services (OSU & Purdue)

Urban League Veterans

Violence prevention initiatives

Volunteer groups
Wellness Centers
WIC programs
Women's Centers
Workforce development

YMCA

Youth groups

YWCA

Webinar Training

With the active participation of Ohio health departments, several of them expressed interest in holding additional meetings within their jurisdictions in order to sample more sub-county geographic areas or to reach vulnerable sub-populations. There were two opportunities, on 4/5/18 at 2:30 pm and 4/13/18 at

10:30 am, to join a one-hour training via live webinar. A taped recording was made available and shared on 5/2/18. The lead consultant organized the content around an annotated agenda for a typical community meeting and offered tips and suggestions at key points in a meeting. After the webinar, the following materials were shared with attendees:

- Recommended supply list
- Meeting flyer template
- Sign-in sheet to use "as-is"
- Script
- List of hospitals, counties, and health departments for customizing script
- Forms for Question 8 (resource list) and Question 11 (overall health)
- Webinar's PowerPoint slides
- Instructions for submitting community meeting results
- Calendar of community meetings scheduled

A total of 47 people registered for one of the two webinars, and 27 people attended. There were 2 people representing community groups; 19 people attended on behalf of 9 health departments; and representatives of 6 hospitals. Once additional meeting dates were scheduled, the CHNA Team provided each county's snapshot and CNI map for use in the meeting. The webinar training enabled 4 health departments who followed up and conducted an additional 13 meetings.

Purpose of Meetings

The purpose of the meetings was to solicit public input. The desire was to attract individuals or nonprofit organizations with experience or knowledge to share, especially on emerging issues not captured by the secondary data and from the perspectives of medically underserved, minority, and/or low-income populations. The objectives were to:

- Share county-level highlights from the secondary data (and city-level for Cincinnati Health Department meetings)
- Gather diverse people to share their ideas -- general public and community leaders
- Receive input from agencies that represent vulnerable populations
- Hear concerns and questions about existing health/health-related issues
- Obtain information about financial and non-financial barriers to health care
- Identify resources available locally to address issues
- Obtain insight into local conditions from local people
- Discover health and health-related priorities of attendees

Meeting Facilitation

In advance of each meeting, the lead consultant developed a standard script and trained her sub-contractors in active listening as scribes, and each person had the opportunity to rehearse the facilitation of a meeting. The training's content was identical to the webinar for health department representatives. Each consultant was capable of performing, and did perform, both roles – facilitator and scribe. A group of 2-3 consultants went to each meeting, depending on the number of RSVPs.

Each meeting followed the same format and agenda. (A sample agenda is in Appendix G.)
Refreshments were served, and nametags were used to generate a welcoming atmosphere. Locations

were selected for convenience, access, and trusted reputation in the community. The facilitator first shared general Tristate and state-specific health and health-related data to provide context. The survey questions were used, but the first question – about most serious health issues – was asked separately. This technique was intended to capture first thoughts without an opportunity to be influenced by the more specific county-level data or by other attendees. It also served to generate a wide range of ideas for prioritizing later in the meeting. All responses were captured verbatim or shortened with the approval of the speaker.

After the first question, the consultants (a meeting facilitator and at least one scribe) shared the County Snapshot and the CNI Map for the county or counties invited to the meeting. Then the remaining questions were asked and transcribed. The length of the meetings was 90 minutes. The brainstorming with focused questions lasted typically 60 minutes, and discussion involved the whole group. At the end, each person was given 3 colored dots. They walked around the room and placed the dots next to issues they prioritized as most important. People regularly voted for other people's ideas. Each meeting concluded by answering any questions, giving information about next steps, thanking them for their time and ideas, and providing survey links to take home or to work for family, friends, and colleagues to participate.

A total of 440 people (unduplicated) attended 42 meetings.⁷ Of these, 283 were speaking on behalf of an organization; 127 were individuals representing their own point of views; 17 represented themselves and an organization; and 13 did not check either box to identify if they were attending as an individual or representing an agency. In Appendix E is the full list of meeting attendees with their organizational affiliations. There is also a separate list in Appendix H that shows all organizations who participated, either by sending someone to a meeting or completing a survey.

Surveys

The consultants developed three types of surveys: Individual Consumer; Agency; and Health Department. The questions remained the same for each survey. The main differences were 1) the use of 'you' to refer to the consumer vs. 'the people you serve' for the agencies and health departments; and 2) asking for the title and organization for agencies and health departments. The Health Department version also requested the qualifications of the respondents, as required by the IRS. The Individual Consumer survey was also translated into Spanish and adapted for mobile application at community events. The consultants used SurveyMonkey to collect responses, tabulate data, interpret and analyze results, and create categories to track key words and phrases.

Survey Development

The health departments requested questions about perception of overall health and demographics; the latter was optional. Cincinnati Children's added a third question about child health. In 2016, some issues were mentioned more often in urban meetings but lost in a regional roll-up. So, this time she added a question for people to identify which term or terms best identified where they lived (or served): urban, suburban, small town, or rural. She also added a question to identify if someone lived in one of

⁷ There were 463 meeting attendees, but 23 people attended more than one meeting – often because they worked in one county but lived in another county.

the cities where urban health departments had expressed interest in filtering responses by city. The Spanish-language version was reviewed and edited by Ms. Elsa Boyer, who volunteered her time. She is a semi-retired Certified Healthcare Interpreter and native speaker with 16 years of hospital experience. A mobile version of the consumer survey was created using drop-down menus of the most frequent responses for use by student interns with tablets at community events. See Appendix I for examples of the surveys.

Survey Administration

The CHNA Team and partners helped to distribute online versions of the surveys. For example, Public Health - Dayton & Montgomery County promoted the survey at its booth at the 2018 Dayton Pride Festival. Hard copies were used with Spanish-speaking families, refugees from Rwanda, and at treatment facilities and physician offices connected to Mercy Health. TriHealth Outreach Ministries gave 40 \$10 Kroger gift cards as incentives to the Spanish-speaking community health workers and the community health worker working with the French-speaking refugees from Rwanda (who asked the questions in French but recorded the answers in English). The Program Director of Immigrant and Wellness Services at Santa Maria Community Services initially gave the surveys to Latino families who came for services, but quickly realized that she obtained fewer skipped questions when the survey was administered by a bilingual intern one-on-one. Both TriHealth Outreach Ministries and Santa Maria Community Services provided the answers already translated into English for the consultants. A total of 113 immigrant surveys were completed and returned.

At community meetings, the agenda handout had links to the individual consumer and agency surveys printed at the bottom, and the facilitator would call attendees' attention to the link at the end of the meeting.

Completed Surveys

If a person answered the 'most serious' question, then the response was recorded for that question although it was an incomplete survey. This happened occasionally. Surveys where the person only identified the county of residence were not counted, because no real information was shared. This was more likely to happen if a hard copy of a survey was dropped off without the context of a meeting or another person to explain its purpose. The process produced 954 survey responses:

- 715 Individual Consumer Surveys (includes 223 Mobile Surveys)
- 96 Agency Surveys
- 74 Latino Consumer Surveys
- 39 Surveys from refugees from Rwanda
- 29 Health Department Surveys (two from one department)

Appendix J contains the list of the participating health departments in the region and who responded from each department. All County Health Departments responded. Several Health Commissioners completed the survey in collaboration with, or after obtaining input from, senior staff members.

Analysis of Primary Data

The primary data collection and analysis used the narrative method and specifically the technique of discourse analysis. The focus was on collecting data from individuals based on their experience. There were several important steps to ensure a consistent process:

- Verbatim entry of comments this happens automatically with the online survey process and scribes were trained to do this at the community meetings
- Creating custom tags to summarize each response, e.g., cancer, diabetes, heart disease
- Creating themes that connect some of the tags, e.g., Chronic disease
- Proofreading each other's tags and analysis, with review by at least 3 different people to ensure overall consistency
- Use of SurveyMonkey's 'Gold' level enabled the creation of custom tags and initial sorting. It also
 provided a consistent way to compare survey results with meeting responses. It worked for face-toface verbal encounters, such as in meetings, as well as written responses. Comments made in
 person were entered into SurveyMonkey, tagged, and themes identified. The lead consultant
 customized the tagging in SurveyMonkey because she found that its automatic grouping of ideas
 was not precise enough and could not account for context or adapt when responses used different
 words for similar concepts.
- Reviewing tags at the county-level, urban level, and regional level was done to ensure that the tags and themes made sense and were applicable at all levels. For example, the consultants created tags for 'addiction,' 'heroin,' 'meth' as subsets of the 'Substance abuse' theme, because of their apparent frequency at the beginning of the tagging process. They counted each tag and saved the count, but none of these tags reached high enough numbers (more than 5% of mentions) to warrant its own category in the final analysis. See Appendix K for guidelines used to assign categories and for sorting and tabulating responses.
- SurveyMonkey's filter options facilitated the process of sorting and analyzing by county, by groups
 of counties, by type of survey, and/or by sub-population. This is a useful option to consider context
 or culture, such as urban respondents or Latino respondents.

Hamilton County's WeTHRIVE! data were not entered into SurveyMonkey, but the same tags were applied in an Excel spreadsheet. The lead consultant consulted with Hamilton County Public Health's Director of Epidemiology and Assessments and the Director of Health Promotion and Education to confirm which types of responses fit with a health or health-related tag.

Many responses addressed multiple topics; each new idea was tagged. The review process included verifying that each distinct comment, or 'mention,' was tagged once. For example, if smoking was clustered under the 'Healthy behaviors' theme, then it did not appear as its own category. If transportation was mentioned in more than 5% of all mentions, then it might become its own category, especially if this pattern were evident in a majority of counties. Otherwise it was counted under 'Access to care/services.'

The earliest reference to this tool was in the field of linguistics at the University of Pennsylvania in 1952.8 Only more recently has it been applied in the field of healthcare. Here are some descriptions in

⁸ Harris, Z.S. (1952). Discourse analysis: A sample text. Language. 28(5), 474-494.

the literature of discourse analysis as used in a qualitative approach with narrative, whether verbal or written:

"Discourse analysis is the study of social life, understood through analysis of language in its widest sense (including face-to-face talk, non-verbal interaction, images, symbols and documents). It offers ways of investigating meaning, whether in conversation or in culture." ⁹

"Discourse analysis is a qualitative research approach that offers the potential to challenge our thinking about aspects of the reality of health and health care practice." 10

"Discourse has been defined as 'a group of ideas or patterned way of thinking which can be identified in textual and verbal communications, and can also be located in wider social structures.'... DA [Discourse Analysis] has the potential to reveal valuable insights into the social and political contexts in which varied discourses about health take place. Areas of research which are relevant to healthcare concerns include ... conversations between lay people about health risks and issues...."

"This article explores how discourse analysis is useful for a wide range of research questions in health care and the health professions.... Discourse analysis is about studying and analysing the uses of language. Because the term is used in many different ways, we have simplified approaches to discourse analysis into three clusters.... Regardless of approach, a vast array of data sources is available to the discourse analyst, including transcripts from interviews, focus groups, samples of conversations, published literature, media, and web based materials." 12

The consultants identified top priorities by method of collection (meeting or survey), by type of respondent, and by county. They counted and identified most frequent key words and phrases recurring at both the county level and at the regional level. Common themes emerged across counties and respondents. Whenever possible, the consultants respected the word choices of each respondent, and so there is some variation in terms. For example, access to care could include barriers such as lack of transportation or affordability as well as lack of providers or specialists in a rural area. When a specific type of access problem or challenge was repeated by many people, then the subordinate idea was also captured. Each County Profile contains a "Consensus on Priorities" described by the different types of stakeholders. In the prioritization and implementation phases, hospitals can consider the Profiles for the counties they serve and/or the priorities identified in Chapter 4's Regional Summary.

⁹ Shaw, S., & Bailey, J. (2009). Discourse analysis: What is it and why is it relevant to family practice? *Family Practice*, *26*(5), 413–419. http://doi.org/10.1093/fampra/cmp038

¹⁰ Cheek, J. (2004). At the margins? Discourse analysis and qualitative research. *Qualitative Health Research*. Sage Publications. doi: 10.1177/1049732304266820.

¹¹ Yazdannik, A., Yousefy, A., & Mohammadi, S. (2017). Discourse analysis: A useful methodology for health-care system researches. *Journal of Education and Health Promotion*, *6*, 111. doi.org/10.4103/jehp.jehp_124_15.

¹² Hodges, B.D., Kuper, A., and Reeves, S. (2008). Discourse analysis. *British Medical Journal*. 337:a879. doi.org/10.1136/bmj.a879.

For the eight counties served by Cincinnati Children's Hospital Medical Center (Cincinnati Children's), the consultants shared, via Excel spreadsheets, all the Child Health data collected through meetings, interviews, or surveys for further analysis. Cincinnati Children's conducted its own CHNA and identified the overarching themes of Consumer Education and Prevention. For the Greater Dayton area, the consultants compiled and analyzed the responses to the three Child Health questions for its eight counties. See Chapter 5 for details on the findings.

Prioritization of Primary Data

For the community meetings, the top votes (measured by number of dots) determined the priorities at the county and regional level. For the survey results, the regional priorities were the issues receiving the most overall mentions. At the county level, the priorities were sorted by county of residence/service. The threshold for including a priority was 5% or more of all mentions, or at least two mentions. For comparison purposes, priorities were rank ordered with the top priority listed first in the column. For the urban section, topics were sorted by the people who identified they lived in a city, or served the population living there. The Urban Health section is new with the 2019 CHNA. Its results were not used to determine priorities but are provided in the report for the benefit of several city health departments in the region and hospitals serving urban areas.

SECONDARY DATA

Data Collection

The lead consultant designed the initial data collection worksheet, and the interns from the 2016 CHNA cycle created a Data Instruction Manual. Initially, the County Health Rankings (CHR) formed the foundation for data collection with its county-level focus on health outcomes, health factors, health behaviors, quality of life, clinical care, physical environment, and socioeconomic factors. Additional sources supplemented the CHR data.

Publicly available health statistics and demographic were obtained at the state and county level. The methodology varied slightly by state. The epidemiologists for Public Health - Dayton & Montgomery County (PHDMC) volunteered to collect data for the State of Ohio and all the Ohio counties included in the CHNA. They included data through 2016. Unfortunately, Ohio's 2017 data was not finalized in time for this report. Using the same sources as the epidemiologists as much as possible, the sub-contractors performed the research for Indiana and Kentucky counties. They researched more than 140 data measures, although the total could vary county by county. For example, PreventionFIRST!'s Student Drug Use Survey only surveyed these Ohio counties in 2017: Butler, Clermont, Clinton, Hamilton, Highland, and Warren. In some counties, data was suppressed due to small numbers. Kentucky did not have readily available county-level data for measures found in Ohio, such as the number of overdose deaths per 100,000 due to fentanyl, heroin, or prescription opioids.

The Cincinnati Health Department modeled their data collection to match this process for county and state data. Their work was conducted by epidemiologists, graduate student interns, and volunteers. They supplemented with city-specific sources for the period 2012-2016 when data were available.

The sub-contractors worked effectively as a team to verify and proofread data and to ensure consistent formatting. They identified data sources unique to Indiana and Kentucky. They also accessed the interactive CNI tool on the Dignity Health website to create county-level maps and ZIP Code tables. They monitored periodic data updates on the CHR and CNI websites and revised the data worksheets until September 2018.

Data Sources

The standards for researching and including data were:

- Comparable (measures that could be compared, in all three states, to benchmarks such as Healthy People 2020 or state/national rates)
- County-level data (ZIP Code level preferred but rare)
- Focus on health outcome data (preferred over subjective survey data when both were available)
- Reproducible (new update available within three years or at 3-year intervals vs. one-time statistic)
- Reputable source
- Trend data available (more than one data point; 3-5 years preferred)

These standards are consistent with and extend the measurement principles of the Institute for Healthcare Improvement's Triple Aim. ¹⁴ The CHR was an excellent starting point, but the consultants discovered additional sources with more recent data as well as indicators for measures not collected by CHR. The prevalence of certain cancers, the rapid increase of heroin overdose deaths in the region, and additional mortality data are examples of supplemental data. Many excellent sources of information did not have a breakdown below the state level or did not include the entire region. The consultants contacted state health departments, local health departments, and local experts when there was confusion about wording or collection of data that varied by state.

The CHR measures and the supplemental measures are listed below. The biggest change from the prior cycle is that the Department of Health and Human Services no longer maintains the Health Indicators Warehouse as an online source, and it had provided data for 8 key measures. In one case, 'total preterm live births %,' no alternate source was found for the Kentucky counties, and yet it's an important factor in infant mortality. The Ohio health departments also requested the inclusion of more demographic detail. (The number of data measures increased by 33%, from 106 in 2016 to 142 in 2019.) In Appendix L, the List of Data Sources gives more information about each measure and the years covered.

For Ohio counties, PHDMC epidemiologists consulted the following sources for data or data ranges ending with 2016 and one period prior. For Indiana and Kentucky sources, the sub-contractors modeled their data collection on the Ohio process and supplemented with state-specific sources. When possible, they collected four years of data. Here is a list of all data sources:

- AIDSvu http://map.aidsvu.org/map?state=ky
- American Community Survey (5-year estimate 2012-2016)

¹³ https://www.dignityhealth.org/cm/content/pages/community-health.asp. Detailed description is available in Appendix D.

¹⁴ Stiefel M. and Nolan K. (2012). A Guide to Measuring the Triple Aim: Population Health, Experience of Care, and Per Capita Cost. IHI Innovation Series white paper, p. 3. Cambridge MA.

- Business Analyst, Delorme map data, ESRI, U.S. Census provided by RWJF 2018 County Health Rankings
- Cancer Incidence: Ohio Department of Health, Ohio Cancer Incidence Surveillance System, 2014-2015
- Centers for Disease Control and Prevention (CDC), Behavioral Risk Factor Surveillance System
- Centers for Disease Control and Prevention, National Center for Chronic Disease Prevention and Health Promotion, Division of Population Health. 500 Cities Project Data 2016
- Centers for Disease Control and Prevention, National Center for Health Statistics. CDC WONDER
 Online Database, Underlying Causes of Death and Multiple Causes of Death
- Centers for Disease Control and Prevention's Division of HIV/AIDS Prevention
- Centers for Disease Control and Prevention's national HIV surveillance program
- Comprehensive Housing Affordability Strategy (CHAS) data
- County Health Rankings 2018 American Community Survey, 5-year estimates
- County Health Rankings 2018 Area Health Resource File/American Medical Association
- County Health Rankings 2018 Area Health Resource File/National Provider Identification File
- County Health Rankings 2018 Behavioral Risk Factor Surveillance System
- County Health Rankings 2018 Bureau of Labor Statistics
- County Health Rankings 2018 Centers for Disease Control and Prevention Diabetes Interactive Atlas
- County Health Rankings 2018 National Highway Traffic Safety Administration, Fatality Analysis Reporting System
- County Health Rankings 2018 National Center for Education Statistics
- County Health Rankings 2018 National Center for Health Statistics
- County Health Rankings 2018 National Center for HIV/AIDS, Viral Hepatitis, STD, and TB prevention
- County Health Rankings 2018 Small Area Income and Poverty Estimates
- County Health Rankings 2018 U.S. Census Bureau's Small Area Health Insurance
- Dartmouth Atlas of Healthcare. Accessed at http://www.countyhealthrankings.org/explore-health-rankings/rankings-data on 2/6/18
- Data USA (Cincinnati) Access to Care
- ED Facts provided by RWJF 2018 County Health Rankings
- Environmental Protection Agency. Air Quality System Monitoring Data. State Air Monitoring Data.
 Annual PM 2.5 Level (Monitor only). Accessed from Environmental Public Health Tracking Network: www.cdc.gov/ephtracking. Accessed on 03/01/2018
- Environmental Public Health Tracking Network
- Federal Bureau of Investigation (FBI), Uniform Crime Reporting (UCR), Crime in the United States.
 Available at: https://ucr.fbi.gov/crime-in-the-u.s/2016/crime-in-the-u.s.-2016/topic-pages/violent-crime
- Feeding America, Map the Meal Gap, Accessed March 9, 2018
- Greater Cincinnati Community Health Status Survey
- http://www.governing.com/gov-data/health/county-suicide-death-rates-map.html
- Indiana State Health Department
- Kentucky Cancer Registry
- Kentucky State Health Department

- kentuckyhealthfacts.org
- Measure of America
- National Center for Health Statistics Data.CDC.gov
- National Center for Health Statistics Mortality Files
- National Center for Health Statistics Natality files
- National Center for HIV/AIDS, Viral Hepatitis, STD, and TB Prevention
- Northern Kentucky Health District
- Ohio Department of Health, Death Certificates
- Ohio Department of Health, HIV/AIDS Surveillance Program. Data reported through 6/30/17
- Ohio Department of Health, STD Surveillance Program. Data reported through 5/7/2017
- Ohio Department of Health: Center for Public Health Statistics and Informantics. Ohio Public Health Information Warehouse
- Ohio Emergency Medical Services; Naloxone Administration by Ohio EMS Providers, accessed at http://www.ems.ohio.gov/links/emsNaloxoneAdminByCounty2017.pdf on 2/13/18
- Population: Bridged-Race County Population data from National Center for Health Statistics (NCHS), Ohio Department of Health, 2014-2015
- PreventionFIRST! Student Drug Use Survey, through 2017
- Safe Drinking Water Information System
- U.S. Census Bureau, 2012-2016 American Community Survey 5-Year Estimates
- U.S. Census Bureau, County Business Patterns
- U.S. Census Population Estimates
- Uniform Crime Reporting FBI
- USDA Food Environment Atlas

Analysis of Secondary Data

After assembling data worksheets for about 140 measures per county, the consultants applied the following criteria to determine the most significant health needs for a one-page summary, titled a County Snapshot. The criteria for inclusion on a County Snapshot and potential use as a 'call-out' were:

- Top causes of death
- Worsening trend
- · Lagging national and state measures, and
- To a lesser extent, falling behind a Healthy People 2020 target

The analysis included identifying key data points to use as 'call-outs' to make it easy for people at community meetings to see, at a glance, some of the large problems facing their community. For this reason, the consultants collected and analyzed the secondary data in advance of the meetings in order to share county-level data with people and agencies in the community.

Some measures were retained for a County Snapshot, even if not critically important, when the measure was relevant to an adjacent county or for the whole region. Other considerations for inclusion were if a measure represented a risk factor for serious disease (e.g., smoking) or conditions easily treated or prevented (e.g., sexually transmitted disease).

The consultants also kept track of measures mentioned in the previous CHNA and priorities identified at the state level. After reviewing the data at the county level, the County Snapshots and CNI maps helped the consultants to identify regional issues that affected multiple counties. THC created 15 maps from the secondary data that reflect significant issues for the region. The maps and accompanying description are part of Chapter 4. Regional Summary.

Prioritization of Secondary Data

Secondary data was prioritized at the county and regional level. The county-level priorities were the data points that met the criteria of being worse than the state and/or national measures and also trending in the wrong direction. The priorities were sorted for analysis by county of residence/service. At the regional level, the measures that met the criteria, and for which we had complete data, were analyzed for the issues impacting the most counties in the region. For comparison purposes, priorities were rank ordered with the top priority listed first in the Secondary Data column. New for this cycle was compilation of hospital utilization data, which was requested by the health departments in Ohio. These data were not analyzed or included in the prioritization; they reflect residents who received hospital services but do not necessarily represent the whole population.

PRIMARY AND SECONDARY PRIORITIES

This CHNA report describes the five priorities that emerged at the regional level. At the county level, the report describes areas of agreement among data sources for each county, or groups of counties (e.g., Northern Kentucky and Dearborn/Ohio/Switzerland counties in Indiana). Some hospitals operate in a single county while some have a regional presence. To support the prioritization process for all the hospitals, the report provides the following breakdown of regional and county priorities. Table 27 shows the regional priorities most frequently cited in meetings and surveys as well as top issues from the secondary data. For each county profile, there is a paragraph that summarizes "Consensus on Priorities." Hospitals can use either or both summaries as a basis for a joint or individual hospital prioritization process that can also consider any emerging or pressing issues identified by hospital staff, leaders, and/or community advisors.

DATA CHALLENGES AND GAPS

Gaps occur in three ways: 1) Data measures are not collected and/or published publicly; 2) Data collection is not uniform from state to state; and 3) Data suppression makes it difficult to drill down below the state level. For counties with small populations, mortality and disease statistics are sometimes suppressed. The reasons include: preservation of confidentiality and privacy; numbers too small to be reliable; or the reported data is not actual but based on a state average (which can be misleading for a small rural county).

Below are some examples encountered in researching this CHNA report.

Emerging interest – in Adverse Childhood Experiences (ACEs), Trauma, and the impact on children
of losing parents to heroin overdose – are not supported by uniformly collected data in every
locality. There is no single agreed-upon list of experiences for ACEs. There is state-level data for

ACEs, however, and Ohio is one of five states where 1 in 7 children had 3 or more ACEs. The national rate is 1 in 10 children. ¹⁵

- Fentanyl & related drugs overdose deaths, Heroin poisoning overdose deaths, and Prescription
 Opioid overdose deaths: State of Indiana and Commonwealth of Kentucky Data were not
 available for every year.
- Preterm live births percentage: Commonwealth of Kentucky Data were not available.
- Child mortality: State of Ohio Rates based on fewer than 10 child deaths are unstable and not reported.
- HIV prevalence: State of Ohio Rates are not calculated for a case count of fewer than 5.
- Infant mortality: State of Ohio Rates based on fewer than 10 infant deaths are unstable and not reported.
- Motor vehicle crash deaths: State of Ohio Rates are suppressed and considered unreliable when counts are fewer than 20.
- Cancer mortality: CDC Rates are suppressed and considered unreliable when counts are fewer than 20.
- Homicide rate: CDC Rates are suppressed and considered unreliable when counts are fewer than 20
- Mammography screening: CDC Estimates should be interpreted with caution when based on fewer than 50 responses.

The challenge persists in how best to capture sub-county data, such as ZIP Code or census tract. In 2015, the County Health Rankings & Roadmaps (CHRR) funded pilot projects in California, Missouri, and New York each with a different methodology. CHRR reported on their progress at the 2016 American Public Health Association annual meeting. ¹⁶ One suggestion was tapping into commercial data sources, but those too can vary by location. This could work for a deep-dive into one particular community, but there is not yet any known replicable and comparable data for the 3-state Cincinnati-Dayton region that includes part of Appalachia. Here is the current status of funded pilots in Missouri and New York and their different approaches:

- In April 2018, the Missouri Hospital Association launched its new platform, exploreMOhealth.org to assist hospitals with CHNA secondary data analysis using county- and ZIP Code-level data on health and social factors. It provides a rich set of information to explore sub-county variation in health.¹⁷
- The Washington University School of Medicine used hospital and census-derived data to provide sub-county data. One limitation they identified is that "The population pool for hospital data sets may not be as representative of the general population as population-based surveys." Hospital utilization data is more likely to represent an existing patient population and less likely to include

¹⁵ Sacks, V. and Murphey, D. (2018). The prevalence of adverse childhood experiences, nationally, by state, and by race or ethnicity. February 20. Accessed 10/23/18 at https://www.childtrends.org/publications/prevalence-adverse-childhood-experiences-nationally-state-race-ethnicity

¹⁶ Givens, M. (2016). Refining the health snapshot in local communities: Approaches to enhancing data availability and unmasking health gaps. Presentation at APHA Annual Meeting in Denver by County Health Rankings & Roadmaps, with partners from the Missouri Hospital Association, Washington University School of Medicine, and New York State Department of Health. October 31.

¹⁷ Missouri Hospital Association (2018). New Missouri Health Data Resource Unveiled. *Quality News*. April. Accessed 10/23/18 at https://www.mhanet.com/mhaimages/SQI/Newsletter/2018/QualityNews_April2018.pdf

under-served or unserved people. In the future they plan to create an interactive platform for Missouri stakeholders and to evaluate performance of this method on successive years of data, in other states, and with the inclusion of additional data sources for domains not readily captured in hospital and census-derived data sets. For example, they found that restricting measures to hospital and census-derived data limited the data available in the environmental health factors subdomain, which CHRR had previously identified as a challenge. 19

- The New York Department of Health identified sub-county data, based on three different geographic levels, for 11 measures.²⁰ They are:
 - o ZIP Code level:
 - Age-adjusted preventable hospitalization rate per 10,000 Aged 18+ years
 - Asthma emergency department visit rate per 10,000 population
 - Asthma emergency department visit rate per 10,000 Aged 0-4 years
 - Age-adjusted heart attack hospitalization rate per 10,000
 - Adolescent pregnancy rate per 1,000 females Aged 15-17 years
 - School District level: (outside New York City only)
 - Percentage of children and adolescents who are obese
 - o Minor Civil Division (Outside New York City) or Community District (for City boroughs):
 - Percentage of premature deaths (before age 65 years)
 - Percentage of preterm birth
 - Percentage of infants exclusively breastfed in the hospital
 - Percentage of unintended pregnancy among live births
 - Percentage of live births that occur within 24 months of a previous pregnancy

These examples illustrate the need for a consistent nationwide approach. Not all states have the resources to invest in this complicated arena. There are many metropolitan areas, and hospitals that serve them, which extend across state boundaries. At this time, none of these pilots is being scaled for use nationally or in other regions.

¹⁸ Nagasako, E., Waterman, B., Reidhead, M., Lian, M., and Gehlert, S. (2018). Measuring subcounty differences in population health using hospital and census-derived data sets: The Missouri ZIP Health Rankings Project. *Journal of Public Health Management and Practice : JPHMP*, *24*(4), 340-349.

¹⁹ Hendryx M, Ahern MM, and Zulig KJ. (2013). Improving the environmental quality component of the County Health Rankings model. *Am J Public Health*. 103:727–732.

²⁰ New York State Prevention Agenda Dashboard - Methodology and Limitations. Accessed 10/23/18 at https://webbi1.health.ny.gov/SASStoredProcess/guest?_program=/EBI/PHIG/apps/dashboard/pa_dashboard&p=abt2

Chapter 4. Regional Summary

There are five different types of source materials: Meeting responses; Consumer survey responses; Agency survey responses; Health Department survey responses; and secondary data for more than 140 publicly available measures.

This chapter summarizes the common themes expressed across 25 counties, and it identifies areas of consensus among 1,416 participant responses: 463 people who came to meetings and 828 who completed surveys online. The meeting responses were transcribed from comments recorded at the 42 community meetings. Online surveys provided responses from consumers, nonprofit agencies, and local health departments. The chapter will also compare the priorities from primary data sources with 15 issues affecting most of the region as indicated by the secondary data.

While collecting primary and secondary data, the consultants noticed that many of the priorities identified three and six years ago still concerned Tristate residents and organizations. The most striking difference from 2013 to 2016 was the increased attention to, and severity of, the heroin and prescription drug abuse problem in the region. For this 2019 report, public awareness has become even more sophisticated and focused on the myriad and complex array of connected issues. There were more comments about addiction of all types; underlying mental health issues; the impact of trauma; lack of mental health providers; need for more access to treatment; and the toll of addiction on communities and families, especially children whose parents had a fatal overdose. These themes echoed throughout the comments from all primary data sources. Substance abuse and Infant mortality were the two topics most cited as areas where there was meaningful and visible community collaboration. At the same time, respondents explained that while the progress was good, much more needed to be done.

OVERVIEW OF SIGNIFICANT NEEDS

Two questions focus attention on what's missing and where there is room for improvement. They include the questions about barriers: financial and non-financial. The question about which issues are not being addressed enough identifies where there are unmet needs. Social Determinants of Health (SDHs) are addressed as one of the top 7 unmet needs. The answers to these questions are consistent with the findings shown in Table 27, which shows top priorities by source. The secondary data and primary data agreed on five issues: Substance abuse; Mental health; Access to care/services; Chronic disease; and Healthy behaviors.

PRIMARY DATA

Unmet Needs

One of the CHNA questions, "What important health issues are not being addressed enough," revealed perceived gaps related to important health and health-related issues. Four issues emerged as prioritized needs for all respondents: Access to care/services; Mental health; Social determinants of health; and Substance abuse. Within the category of 'Access to care/services,' lack of providers was mentioned the most often, for 16% of all access issues. The issues included providers who didn't take Medicaid or other insurance; providers located outside the geographic area; and too few specialists.

Transportation was named by consumers in meetings and on surveys, for a total of 7% of all mentions within the Access category.

TABLE 8. REGION: PRIORITIZED UNMET NEEDS IN THE REGION

Most Frequent Answers to 'Not Being Addressed Enough' Question

(in descending order of number of mentions)

Meetings	Consumers	Agencies	Health Depts.	
Access to care/services	Substance abuse	Access to care/services	Access to care/services	
Social determinants of health	Access to care/services	Substance abuse	Mental health	
Mental health	Social determinants of health	Mental health	Substance abuse	
Substance abuse	Mental health	Social determinants of health	Social determinants of health	

All sources agreed on three additional areas of unmet needs, but these issues did not receive as many mentions: Chronic disease, Health education/Promotion, and Healthy behaviors. Two more areas of unmet needs received mentions by some sources but not all: Healthy food/Nutrition (not mentioned by health departments) and Obesity (not mentioned at the community meetings).

Barriers

On the next three pages are comparisons of the financial and non-financial barriers to health care identified by the various groups who provided their feedback. Some respondents provided non-financial answers for the 'Financial Barrier' question. In some cases, the barrier was the absence of an assigned Medicaid provider near where they lived. In rural counties, the assigned primary care provider might be located out of the county, and there were few specialists. Even with Medicaid, this scenario felt like no coverage. People with commercial insurance also reported the challenge of finding a local provider in their network. The people in these situations felt that they would still have to pay out-of-pocket for care from a provider of their choice, when insurance didn't cover the services. The lack of providers and/or inadequate insurance coverage became a financial barrier. This is also why 'cost of care' is considered a significant barrier, even for those with coverage.

During the 2016 CHNA, participants began bringing up the barrier of co-pays and high-deductible plans. These comments were more frequent and widespread during the 2019 CHNA. Not being able to afford lost wages and (unpaid) time off work seemed less of a barrier this time than the 'income' barrier of having a low-paying job and/or needing to work two minimum-wage jobs in order to survive. The cost of prescription medicine remains an ongoing concern.

Transportation was mentioned more often this cycle, both as a financial and non-financial barrier. As a financial barrier, it included the rising cost of bus fare and transfers; cost of gas; and not being able to afford the purchase of a car. Many parts of the region have no public transportation, which is reflected in the non-financial barriers. More prominent this cycle were Social Determinants of Health, with subcategories of race, culture, language, and discrimination receiving many mentions. Figure 4 shows Access and SDHs were the two largest categories for non-financial barriers, when their sub-categories were combined. Access for people with Mental disability is a new concern voiced by consumers.

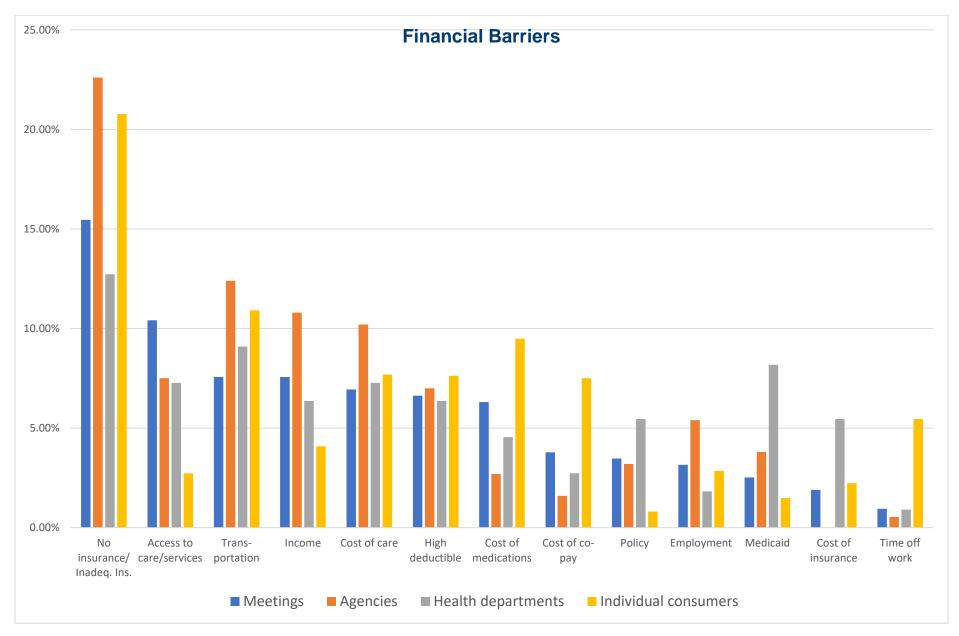


FIGURE 2. REGION: FINANCIAL BARRIERS

Non-Financial Barriers Identified

(through meetings and surveys)

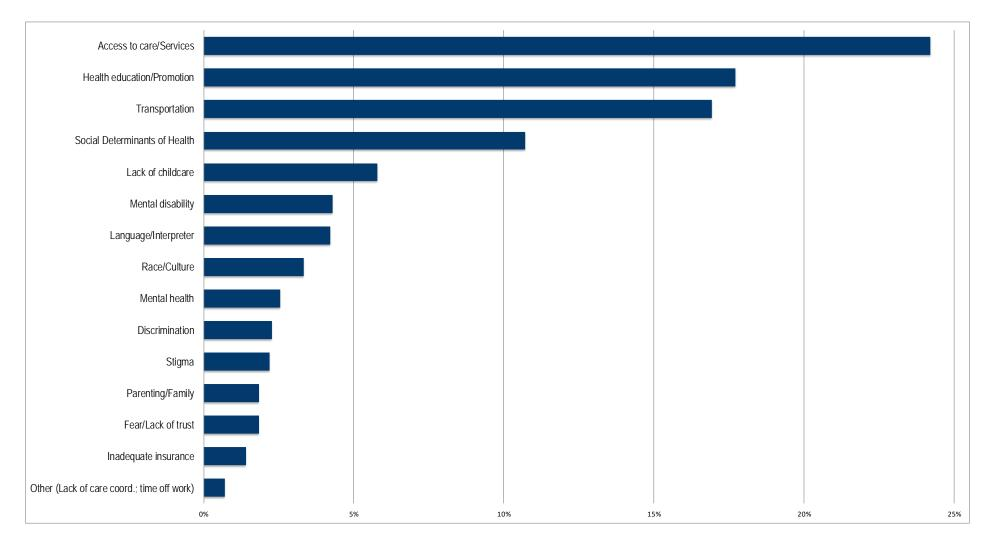


FIGURE 3. REGION: NON-FINANCIAL BARRIERS

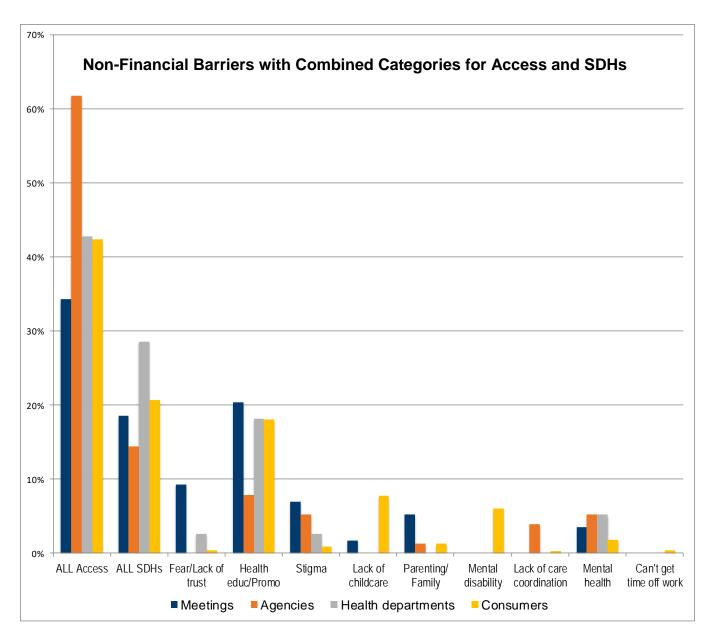


FIGURE 4. REGION: NON-FINANCIAL BARRIERS COMBINED

Issues Handled Well

There is more variation among groups of respondents for this question, "Which important health issues are being handled well in your community?" Only two issues had consensus in the top five: Substance abuse and Wellness/Prevention. This is the same result as three years ago.

As noted earlier, for Substance abuse, respondents noted that progress was good but more needed to be done. Other issues where groups agreed were: Access to care (in top 4 for Meetings, Consumers, and Agencies); Community collaboration (in 2nd place for Meetings, Agencies, and Health Departments); and Chronic disease (in top 5 for Meetings, Consumers, and Health Departments). Mental health and Healthy food/Nutrition were mentioned by 3 groups but not all 4, and these issues were in 5th to 8th place.

TABLE 9. REGION: ISSUES HANDLED WELL

Most Frequent Answers to 'Important Issues Handled Well' Question (in descending order of number of mentions)

Meeting	Consumer	Agency	Health Department	
Wellness/Prevention	Substance abuse	Substance abuse	Substance abuse	
Community collaboration	Chronic disease	Community collaboration	Community collaboration	
Access to care	Access to care	Wellness/Prevention	Chronic disease	
Substance abuse	Wellness/Prevention	Access to care	Wellness/Prevention	
Chronic disease	Health education/Promotion	Mental health	Health education/Promotion	
Healthy food/Nutrition	Healthy behaviors	Infant mortality	Access to care	
Infant mortality	Healthy food/Nutrition	Healthy food/Nutrition	Infant mortality	
Mental health	Environmental health	Chronic disease	Mental health	

Ways to Improve Health

During the 2016 CHNA process, 'eat healthier' and 'exercise more' comprised 70% of responses. During this cycle, they are still frequent replies but now there are even more answers to the questions, "What can you do to improve your health?" and "What can people, whom your organization serves, do to improve their health?" In the last cycle, 'Get more information' received merely 0.9% of mentions. In the top 5 responses for all groups, there was consensus on (in descending order of total mentions):

- Eat healthier foods (172)
- Access health education (157)
- Exercise more (126)
- Receive preventive care (84)

All 4 groups agreed on Get enough sleep but in 9th or 10th place. Other specific ways to improve health that were mentioned by 3 groups, although not all in the top 5, were: Get involved in the community; Drink more water; and Manage stress.

TABLE 10. REGION: WAYS TO IMPROVE HEALTH

Most Frequent Answers to 'Ways to Improve Personal Health' Question

(in descending order of number of mentions)

Meeting	Consumer	Agency	Health Department
Exercise more	Make better lifestyle choices	Exercise more	Access health education
Access health education	Access health education	Access health education	Exercise more
Eat healthier foods	Receive preventive care	Eat healthier foods	Receive preventative care
Receive preventive care	Exercise more	Receive preventive care	Eat healthier
Make better lifestyle choices	Eat healthier	Make better lifestyle choices	Manage stress

Another new question this cycle was, "What is your perception of the overall health status of your community?"

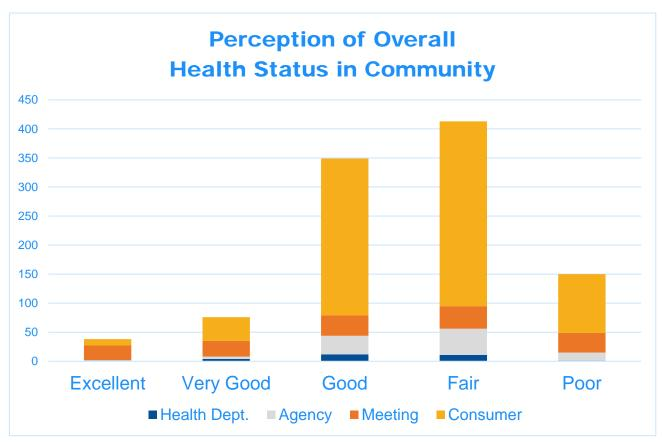


FIGURE 5. REGION: PERCEPTION OF HEALTH STATUS

Priorities from Community Meetings

At the meetings, each attendee received three colored dots to apply next to the issues they deemed most serious or important, based on their knowledge and experience and the interactive discussion during the meeting. All the comments, from all questions, were posted on the walls. The consultants observed some attendees conversing with each other and often voting for another's idea, instead of their own. Percentages represent how many dots an issue received divided by the number of total votes. There were 1,131 total votes. Figure 6 shows all topics receiving more than 20 votes, or at least 2%.

Meeting Priorities Percentage of all votes

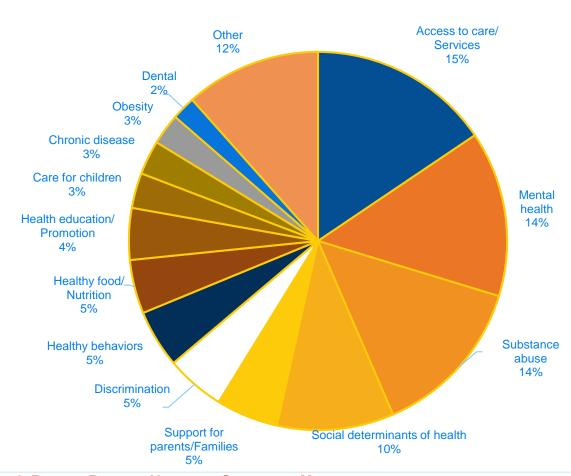


FIGURE 6. REGION: PRIORITY VOTING AT COMMUNITY MEETINGS

Discrimination was called out as its own category because of the number of votes it received from Butler (1), Greene (3), Hamilton (14), and Montgomery (39) Counties combined. Social Determinants of Health would have been an even larger slice of the pie, if discrimination had been counted there.

The top votes from Figure 6 reflect concerns shared across the region. Concern about parents and families is an emerging topic. It encompasses kinship care due to the opioid crisis and the needs of children born to parents who don't understand the importance of kindergarten readiness, school attendance, immunizations, or developmental milestones. The priorities reported by the most counties are shown below in Table 11. Many counties share other concerns as well, but meeting attendees did not assign them the highest priority. See Appendix E for the full list of meeting participants.

TABLE 11. REGION: MEETING PRIORITIES SHARED ACROSS COUNTIES

Categories of 'Serious Issues' Receiving Most Votes as 'Top Priorities'

	Access to care/ Services	SDH + Discrimi- nation	Mental health	Sub- stance abuse	Parents/ Families	Healthy behavior	Healthy food/ Nutrition	Health education /Promo.	Care for children	Chronic disease	Obesity	Dental
Boone			4	1				1	4	2		
Campbell	2		1			2		3				
Kenton		1	3	4	2	1		1				
Dearborn/Ohio/ Switzerland	14	5	17	19	12	22	1	3		3	2	3
Franklin	3		2	3								
Union				3				4				
Adams	6	10	11	16	2	1	2				4	
Brown	7	3		3					1	1		
Butler	5	1	7	11	1	2				1	2	
Champaign	10	8	3	11	2			1		2		2
Clark	34	22	25	14	8	10	8		8	8	3	8
Clermont	7	3	5	10	1	3	6	1			2	1
Clinton	2							1				
Darke	17		4	6	4			5	5	3	2	
Fayette	1	2			4	5						
Greene	7	3	1	2		1		3			4	
Hamilton	25	62	26	8	3	4	16	12	7	2	3	
Highland	4		2	2					2			
Miami					7		2					
Montgomery	19	47	33	27	11	5	12	8	8	8	6	4
Preble	5	1	6	1					3	3		2
Shelby	8		6	7	1		2	7			1	3
Warren		2	4	8	2		3				1	
Total Votes	176	170	160	156	60	56	52	50	38	33	30	23

Priorities from Consumer Surveys

New sub-categories emerged from the 1,131 comments of 715 consumer survey respondents. Within the category of Substance abuse, there were more mentions, compared to three years ago, about addiction in general, and not only in relation to opioids. Within the area of Mental health, Adverse Childhood Experiences (ACEs), suicide, and trauma were mentioned specifically. Under Access to care/services, transportation was listed as a priority in both urban and rural parts of the region. Table 12, below, shows the top priorities from the consumer surveys.

TABLE 12. REGION: PRIORITIES FROM CONSUMER SURVEYS

Most Frequent Answers to 'Priorities' Question on Consumer Surveys (in descending order of number of mentions)

Priority	# Mentions	% Mentions
Substance abuse (addiction=61; opioids=38; heroin=7; alcohol=7)	238	23.3%
Chronic disease (diabetes=43; cancer=36; heart=30; hypertension=15; respiratory=9)	135	13.2%
Mental health (trauma=4; child mental health=3; ACEs=3, suicide=2)	100	9.8%
Obesity	100	9.8%
Access to care/services (affordability=23; more drug treatment=11; insurance=11; transportation=7; dental=4)	77	7.5%
Healthy food/Nutrition (healthy food=42; nutrition=12; food insecurity=7)	75	7.4%
Healthy behaviors (quit smoking=27; exercise=18; lose weight=11; eat healthier=9; make healthier lifestyle choices=4)	70	6.9%

Priorities from Agency Surveys

A total of 96 organizations completed the survey online and contributed 204 priorities. The nonprofits served one or more counties. A few organizations had more than one person from the agency respond. Fifty-eight agency respondents provided their contact information. They represent a good cross-section of sectors and geographic areas. Although the category, Care for children, received just under 5% of mentions. The report includes 'Care for children' here because it was also a new emerging category at meetings and with health departments. Most mentions concerned the general well-being and value of children in the community, but the category also included care for the children of addicts, childhood mental health, child hunger, school readiness, childcare, after-school programs, and safe places to play.

Appendix H lists the agencies that responded to the survey and provided their organization's name.

TABLE 13. REGION: AGENCY PRIORITIES

Most Frequent Answers to 'Priorities' Question on Agency Surveys (in descending order of number of mentions)

Priority	# Mentions	% Mentions
Substance abuse	44	21.57%
Mental health	24	11.76%
Access to care/services (e.g, cost, specialty care/services, transportation)	15	7.35%
Chronic disease (diabetes=5, cancer=4, heart=3)	13	6.37%
Infant mortality	13	6.37%
Obesity	13	6.37%
Healthy food/Nutrition (nutrition=8)	11	5.39%
Healthy behaviors (smoking/tobacco=6)	11	5.39%
Care for children	10	4.90%

Priorities of Health Departments

Each of the county-level health departments responded, as well as the Cities of Cincinnati, Norwood and Springdale within Hamilton County and the Cities of Hamilton and Middletown in Butler County. They provided 87 responses to answer the question, "What are your top priorities?" Substance abuse was the top priority for 19 health departments in 16 counties. Mental health was a priority for health departments in 14 counties, and Chronic disease was a priority for 10 health departments in 8 counties. Table 14 below shows all priorities receiving more than 5% of mentions.

Appendix J provides a list of participating public health departments, the officials who completed the survey, and their qualifications.

TABLE 14. REGION: HEALTH DEPARTMENT PRIORITIES

Most Frequent Answers to 'Priorities' Question from Health Departments (in descending order of number of mentions)

Priority	# Mentions	% Mentions
Substance abuse	19	21.8%
Mental health	14	16.1%
Chronic disease	10	11.5%
Obesity	7	8.0%
Care for children	6	6.9%
Healthy behaviors	6	6.9%
Maternal & child health / Infant mortality	6	6.9%
Access to care/services	5	5.7%

We don't know if we have an infant mortality problem, because there's no birth center, prenatal care, or OB/Gyn doctor in Fayette County.

Public health official

SECONDARY DATA

This section focuses on measures that transcend county boundaries. The Community Need Index provides an opportunity to look at ZIP Codes where health disparities may exist. Fourteen measures indicate negative outcomes, poor access, and/or risk factors that affect multiple counties. The CHNA team created maps to illustrate where there are areas of concern.

Health Disparities

A regional map, based on CNI scores for each ZIP Code, is shown below. As discussed on pages 34-35, the CNI is a validated high-level assessment of the risk of health disparities. CNI – Sixty-eight ZIP Codes, or 26% of the region's 262 ZIP Codes, had high scores (3.4 to 5.0) indicating a likelihood of disparities in their experience, or lack, of health care. Hamilton County contained 27 of these ZIP Codes, and Montgomery County had 12 of them. Four of the 6 ZIP Codes in Adams County reflect high likelihood of health disparities. About one-third of counties in the region do not show high CNI scores. That does not mean that no disparity exists. There can be pockets of need in every county.

Regional CNI Map

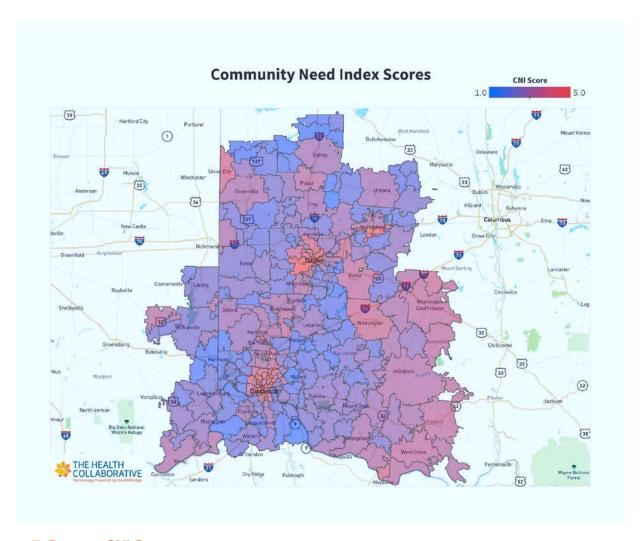


FIGURE 7. REGION: CNI SCORES

Shared Health Concerns

There are 14 measures where 2016 data is available for all counties, and where outcomes are worse than U.S. rates or percentages. At the end of this section are maps for each measure. Each of these maps represents either poor health outcomes or indicators of serious health factors which contribute to disease. Not mapped, but contained in the table below are an additional 10 measures where local rates or percentages lag the U.S. But for this group, either Kentucky and/or Indiana data is missing or the problems don't affect quite as many counties. This second group is included because some of these issues were cited in meetings and/or surveys.

TABLE 15. REGION: POOR HEALTH OUTCOMES OR FACTORS SHARED BY MULTIPLE COUNTIES

Health Issues from Secondary Data – Affecting 64% to 100% of Counties

Health or Health-related Measure	# of counties	% of counties
Injury deaths (per 100,000)	25	100%
Mental health providers (ratio of 1 provider per)	24	96%
Lung cancer mortality (rate per 100,000)	23	92%
Drug poisoning deaths (per 100,000)	23	92%
Adult smoking (%)	22	88%
Overall cancer mortality (rate per 100,000)	22	88%
Dentists (ratio of 1 dentist per)	20	80%
Physical inactivity (%)	19	76%
Average # of poor mental health days (in past 30 days)	18	72%
Binge/excessive drinking (%)	18	72%
Diabetes (%)	18	72%
Primary care physicians (ratio of 1 PCP per)	18	72%
Adult obesity (%)	17	68%
Alcohol-impaired driving deaths (%)	16	64%
Unmapped: Incomplete data or not as widespread:		
Chronic lower respiratory disease deaths age 65+ (rate per 100,000)	16	64%
Stroke deaths (rate per 100,000)	16	64%
Suicide (rate per 100,000)	16	64%
Heart disease deaths (rate per 100,000)	15	60%
Heroin poisoning overdose deaths (per 100,000)	14	56%
Infant mortality (rate per 1,000 births)	13	52%
Food insecurity (%)	10	40%
Motor vehicle crash deaths (per 100,000)	10	40%
Children in poverty (%) (<18yrs.)	8	32%
Depression (%)	8	32%

Butler, Clinton, and Dearborn Counties had high numbers for most measures. Some counties had mixed results. For example, Shelby County had the highest numbers for Adult obesity, Physical inactivity, and Diabetes, but its Adult smoking and Binge drinking percentages were on the low end. Preble County had

the highest numbers for Poor mental health days, Adult smoking, and Binge drinking, but it was on the low end for Adult obesity and Diabetes. Brown County had the highest numbers for Binge drinking and Injury deaths, and the 2nd highest rate for Lung cancer. Brown County, however, had low percentages of Adult obesity and Diabetes.

Here is a description of the significance of each metric.

- Injury deaths (per 100,000) Injury deaths include intentional (e.g. suicide by firearm, suicide by suffocation, homicide by firearm) and unintentional (e.g., poisoning, motor vehicle traffic, fall) injury deaths. All 25 counties in the region had high rates of injury deaths. The rates ranged from 97.6 in Adams County to 45.5 in Warren County. The national rate was 45.3. The state averages were all high: Indiana at 70; Kentucky at 88; and Ohio at 61.2. The Healthy People 2020 goal is 53.7.
- Mental health providers (ratio of 1 provider per): 24 counties in the region had low numbers of mental health providers for their residents. The rate of people served by one provider ranged from 415 in Hamilton County to 7,250 in Union County, IN. The national rate was 1 provider per 470 residents. The state ratios were all high: Indiana at 1 per 701 people; Kentucky at 1 per 525 people; and Ohio.at 1 per 636 people. The average of all three states is 1 mental health provider per 613 people. There is no Healthy People 2020 goal.
- Lung cancer mortality (rate per 100,000): 23 counties in the region had high rates of lung cancer deaths. The rates ranged from 38.2 in Greene County to 82.9 and 80.in the Indiana counties of Ohio and Switzerland Counties respectively. The national rate was 39.4. The state rates were all high: Indiana at 55.1; Kentucky at 67.3; and Ohio.at 48.2. The Healthy People 2020 goal is 45.5.
- Drug poisoning deaths (per 100,000): 23 counties had high rates of drug poisoning deaths. A fact sheet published in August 2017 provides a sobering context.²¹ Poisoning is the leading cause of injury death, and drugs (legal or illegal) are responsible for most of the poisoning deaths. From 1999 to 2015, the age-adjusted rate tripled nationally from 6.1 to 16.3 drug poisoning deaths per 100,000. There were increases in deaths caused by heroin, synthetic opioids (excluding methadone), cocaine, and psychostimulants, such as methamphetamine and ritalin. In 2015 Ohio, Kentucky, and Indiana all had statistically higher rates than the national rate. Kentucky and Ohio were among the 4 states with the highest age-adjusted drug poisoning deaths in the U.S. Regionally, the rate ranged from 12.4 in Ohio County, IN to 56 and 58 in adjacent Kentucky counties of Kenton and Campbell, respectively. The Healthy People 2020 goal is 11.3.
- Adult smoking (%): 22 counties have high percentages of adults who smoke. The range is 10% in Warren County and 43% in Preble County. Brown County was the next highest at 37%. The state percentages are all higher than the national percentage of 16.5%: 21% in Indiana; 24% in Kentucky; and 22% in Ohio. The Healthy People 2020 goal is 12.
- Overall cancer mortality (rate per 100,000): 22 counties had high rates of overall cancer deaths.
 The death rate ranged from 153.8 in Warren County to 232.1 in Ohio County, IN. The state
 percentages are all higher than the national rate of 157.1: 182.2 in Indiana; 197.8 in Kentucky; and
 174.3 in Ohio. The Healthy People 2020 goal is 161.4.
- Dentists (ratio of 1 dentist per): 20 counties in the region had low numbers of dentists for their residents. The rate of people served by one provider ranged from 1,210 in Greene County to 6,250 in Brown County. The average of all three states was 1 dentist per 1,691 people. The state ratios

_

²¹ National Center for Health Statistics (2017). NCHS data on drug-poisoning deaths. CDC. August.

- were all high: Indiana at 1 per 1,852 people; Kentucky at 1 per 1,561 people; and Ohio.at 1 per 1,660 people. There is no Healthy People 2020 goal.
- Physical inactivity (%): 19 counties had high percentages of residents who are physically inactive.
 The range varied from 16% in Warren County to 43% of residents in both Champaign and Shelby Counties. The national percentage is 25.2%, and all three states had slightly higher rates. The Healthy People 2020 goal is 20.1%.
- Average # of poor mental health days (in past 30 days):
 – 18 counties had residents with high number of 'poor mental health days' in the previous 30 days. They all exceed the national average of 3.7 days. The highest number was an average of 7.3 days for Preble County residents. Residents of Champaign County had 7 days. Eight counties exceed the region's average of 4.124 days. Fayette County residents reported the fewest with 1.9 days. There is no Healthy People 2020 target.
- Binge, or excessive, drinking (%) Binge drinking is defined as men having 5 or more drinks in one sitting, or women having 4 or more at a time. 18 counties had percentages at 16% or higher. All counties were under the Healthy People 2020 target of 24.4%, but the region's average of 17% exceeds the national average of 16.6%.
- Diabetes (%): 18 counties had a higher percentage of residents with diabetes than the national percentage of 10.7%. It's 13% in Kentucky and 11% in Ohio and Indiana. The Healthy People 2020 goal is 16%. Adams (17.5%), Clinton (17%), and Shelby (19.2%) Counties had the highest percentages and exceeded the HP2020 target.
- Primary care physicians (ratio of 1 PCP per): 18 counties in the region had low numbers of primary care physicians for their residents. The rate of people served by one provider ranged from 920 in Hamilton County to 10,424 in Switzerland County, IN. The average of all three states was 1 primary care physician per 1,441 people. The state ratios ranged from 1 PCP for 1,310 people in Ohio to 1 PCP for approximately 1,500 people in Indiana and Kentucky. There is no Healthy People 2020 goal.
- Adult obesity (%): 17 counties had percentages of Adult obesity that were higher than the national average of 29.2%. The Healthy People 2020 goal is 30.5%. 52% of residents in Shelby County were obese, and 44% of Darke County residents. What's surprising is that, despite the high obesity percentage, Darke County had one of the lowest percentages of Diabetes (8.4%).
- Alcohol-impaired driving deaths (%)::- 16 counties had higher percentages of motor vehicle accidents with alcohol involvement. The regional and national percentage was 30%, and there is no Healthy People 2020 target. Ohio's percentage was 34%, while Indiana and Kentucky were 22% and 28% respectively. The 4 counties with the highest percentages (39%-42%), surprisingly had low percentages for Binge drinking (Clark, Highland, Montgomery, and Shelby).

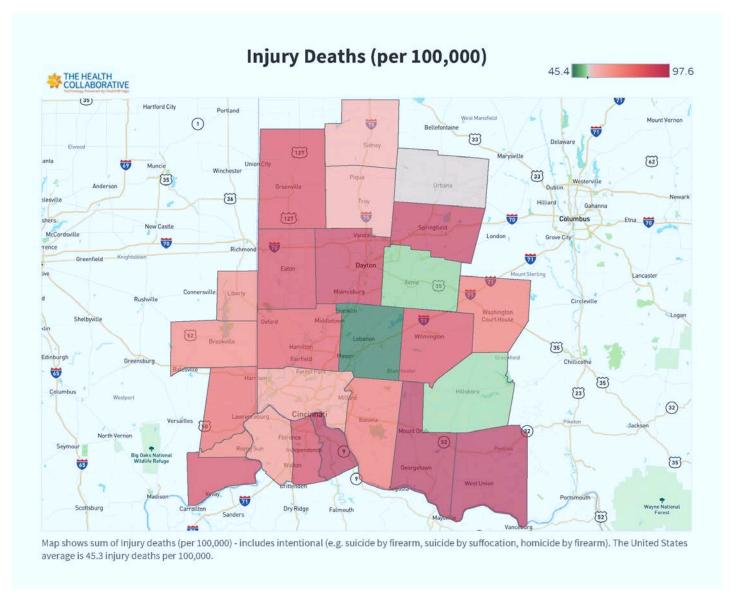


FIGURE 8. INJURY DEATHS (PER 100,000)

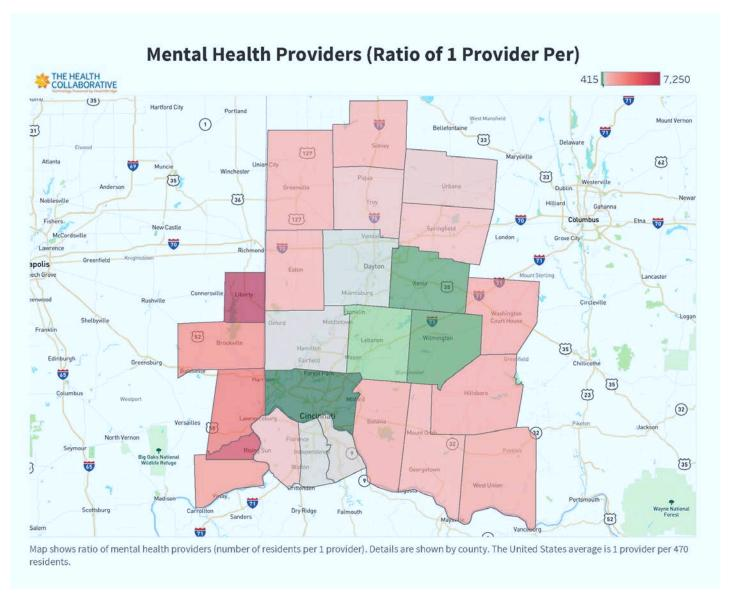


FIGURE 9. MENTAL HEALTH PROVIDERS (RATIO OF POPULATION PER 1 PROVIDER)

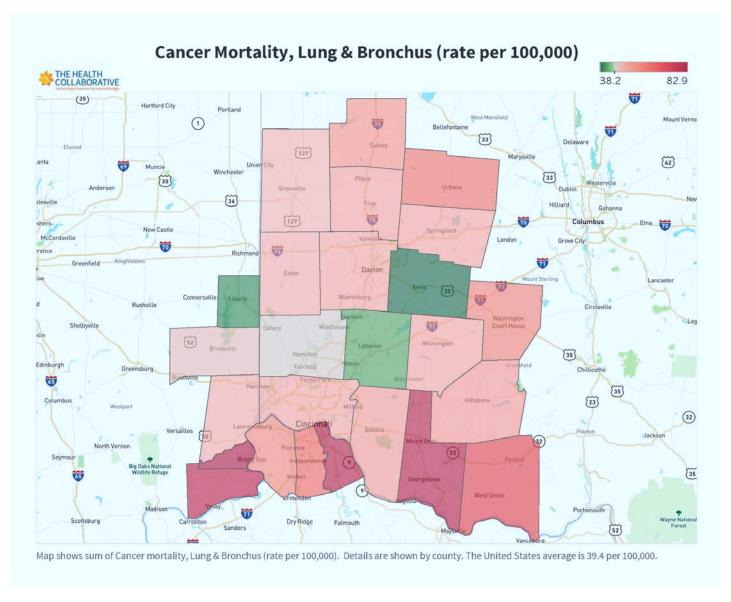


FIGURE 10. LUNG CANCER MORTALITY (PER 100,000)

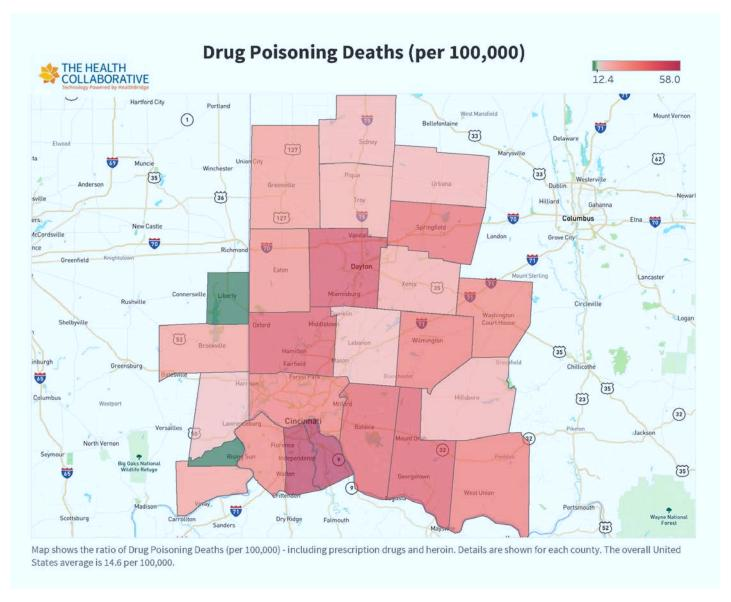


FIGURE 11. DRUG POISONING DEATHS (PER 100,000)

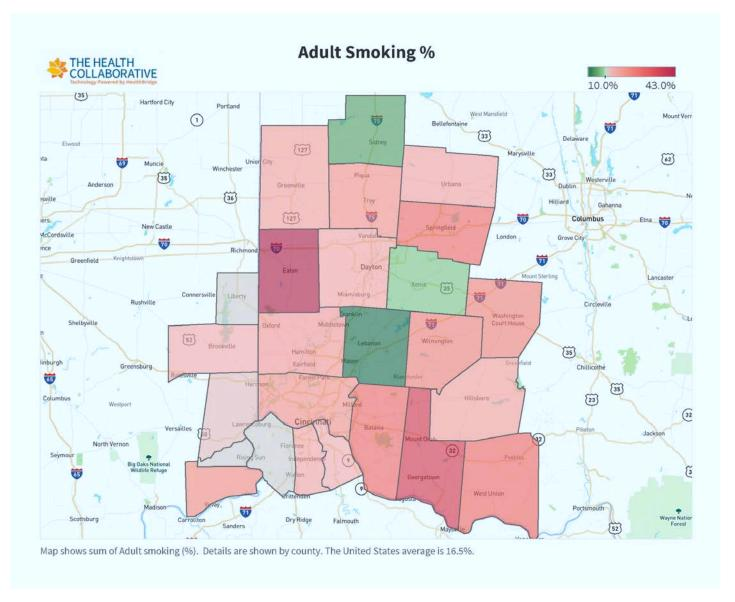


FIGURE 12. ADULTS SMOKING (%)

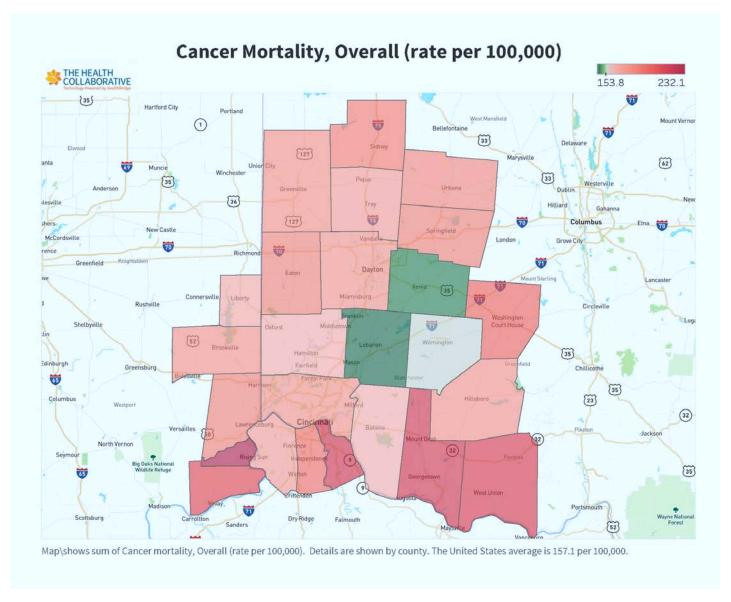


FIGURE 13. OVERALL CANCER MORTALITY (PER 100,000)

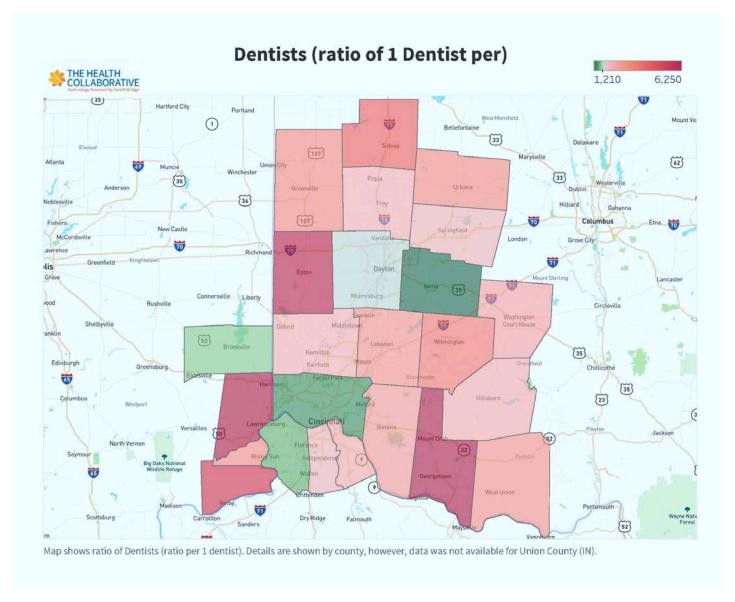


FIGURE 14. DENTISTS (RATIO OF POPULATION PER 1 PROVIDER)

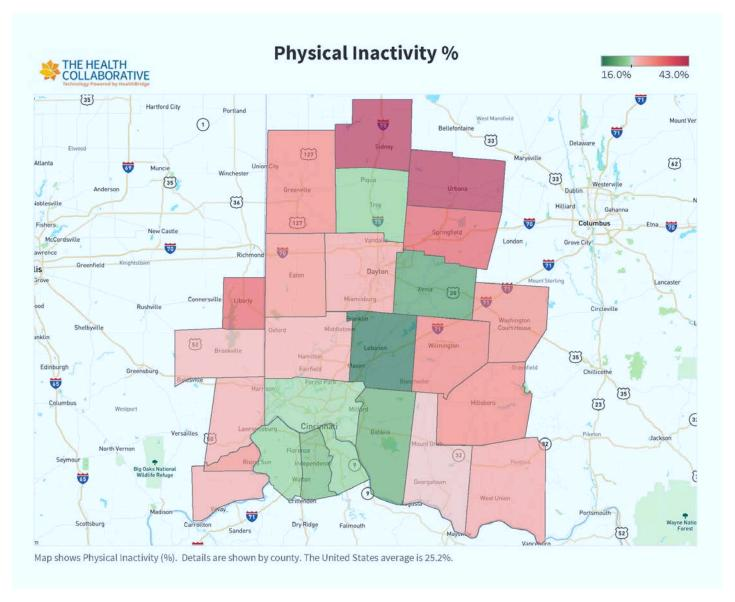


FIGURE 15. PHYSICAL INACTIVITY (%)

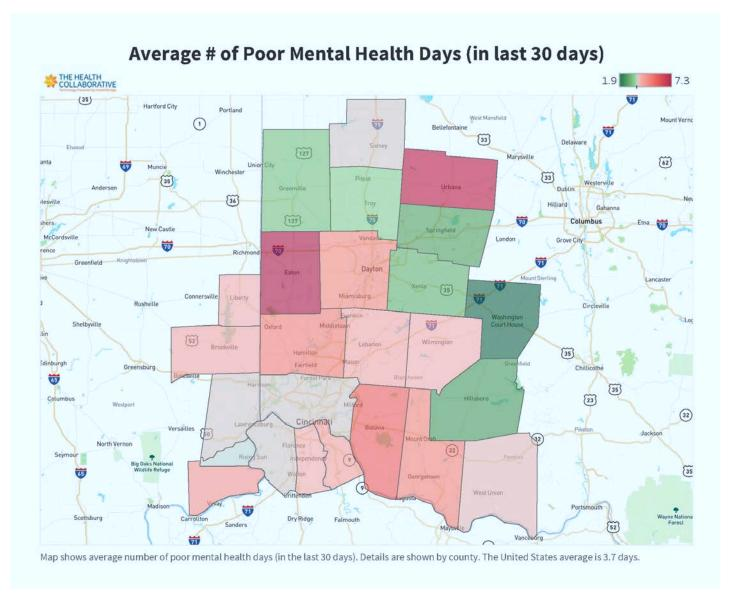


FIGURE 16. AVERAGE NUMBER OF POOR MENTAL HEALTH DAYS (IN PAST 30 DAYS)

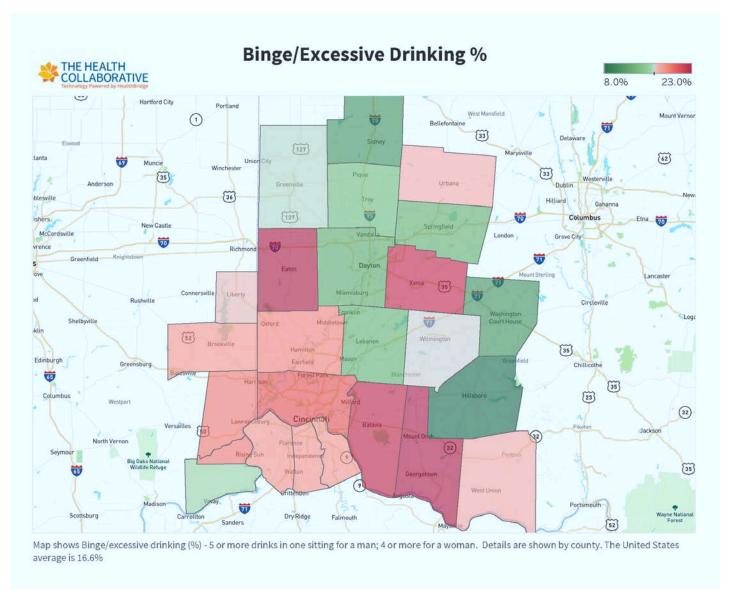


FIGURE 17. BINGE/EXCESSIVE DRINKING (%)

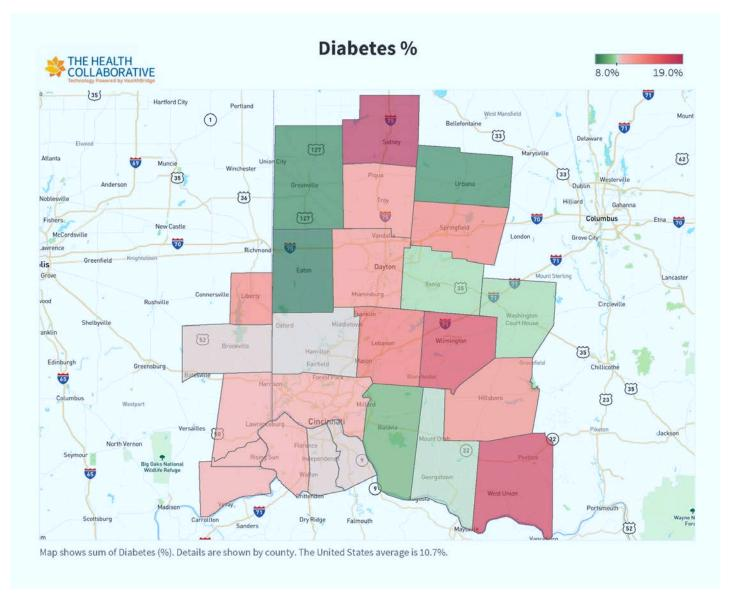


FIGURE 18. DIABETES (%)

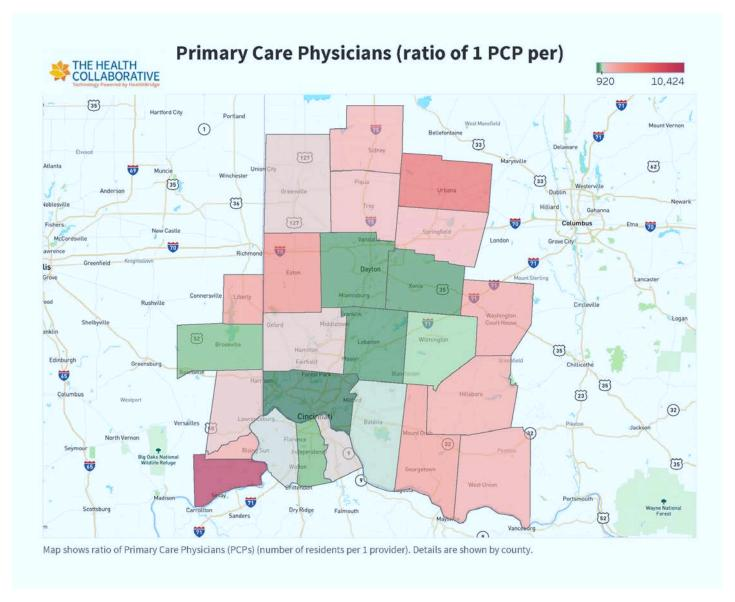


FIGURE 19. PRIMARY CARE PHYSICIANS (RATIO OF POPULATION PER 1 PCP)

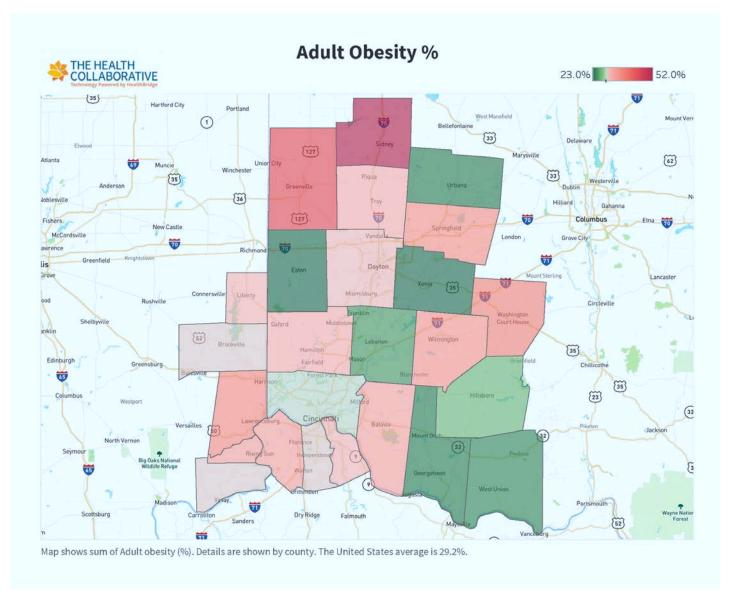


FIGURE 20. ADULT OBESITY (%)

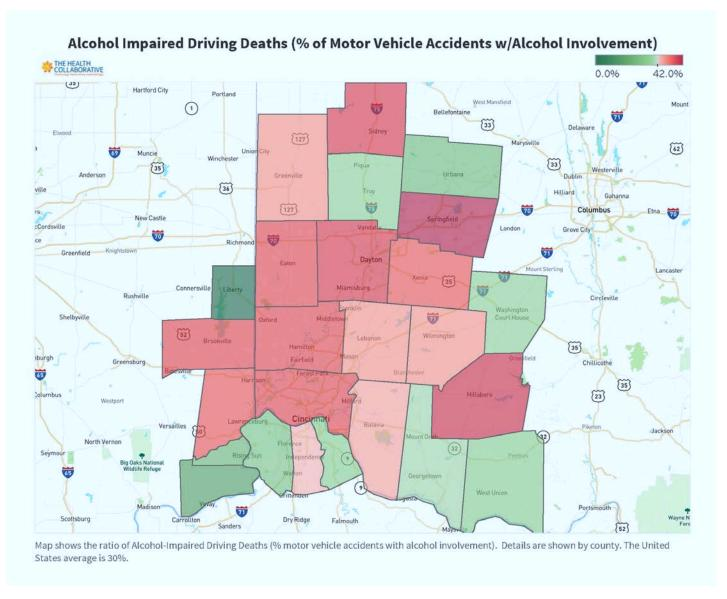


FIGURE 21. ALCOHOL-IMPAIRED DRIVING DEATHS (%)

Causes of Death

The CHNA Report provides two ways of viewing data collected from death certificates. The first version is the "15 Leading Causes" report from CDC Wonder. It clusters similar diseases, such as all types of cancers are grouped under 'malignant neoplasms.' See below.

TABLE 16. REGION: 15 LEADING CAUSES OF DEATH, 2014-2016

15 Leading Causes of Death			
(age-adjusted rates per 100,000)			
2014	2015	2016	
Malignant neoplasms (180.0)	Diseases of heart (181.8)	Diseases of heart (175.8)	
Diseases of heart (176.4)	Malignant neoplasms (178.0)	Malignant neoplasms (174.2)	
Accidents (unintentional injuries) (63.1)	Accidents (unintentional injuries) (71.2)	Accidents (unintentional injuries) (74.8)	
Chronic lower respiratory diseases (46.6)	Chronic lower respiratory diseases (49.6)	Chronic lower respiratory diseases (46.1)	
Cerebrovascular diseases (43.2)	Cerebrovascular diseases (45.8)	Cerebrovascular diseases (45.8)	
Alzheimer's disease (31.7)	Alzheimer's disease (33.1)	Alzheimer's disease (35.8)	
Diabetes mellitus (24.9)	Diabetes mellitus (24.3)	Diabetes mellitus (24.4)	
Influenza and pneumonia (18.3)	Influenza and pneumonia (17.2)	Nephritis, nephrotic syndrome and nephrosis (15.3)	
Nephritis, nephrotic syndrome and nephrosis (14.7)	Nephritis, nephrotic syndrome and nephrosis (14.7)	Influenza and pneumonia (15.2)	
Septicemia (12.7)	Septicemia (14.1)	Septicemia (14.2)	
Intentional self-harm (suicide) (13.5)	Intentional self-harm (suicide) (13.8)	Intentional self-harm (suicide) (14.0)	
Chronic liver disease and cirrhosis (9.7)	Chronic liver disease and cirrhosis (9.5)	Chronic liver disease and cirrhosis (9.7)	
Essential hypertension and hypertensive renal disease (9.0)	Essential hypertension and hypertensive renal disease (8.6)	Essential hypertension and hypertensive renal disease (7.4)	
Parkinson's disease (8.3)	Parkinson's disease (8.2)	Parkinson's disease (7.4)	
Pneumonitis due to solids and liquids (6.1)	Pneumonitis due to solids and liquids (6.7)	Pneumonitis due to solids and liquids (6.5)	

The top 15 have not changed in the three years from 2014 to 2016, although a couple have switched places from year to year.

The "Underlying Causes" table shows the single underlying cause. Lung cancer has remained #1. The table also reveals that accidental drug poisoning is a major component of the unintentional injury deaths.

TABLE 17. REGION: UNDERLYING CAUSES OF DEATH, 2014-2016

Underlying Causes of Death			
	(age-adjusted rates per 100,000)	
0044	0045	0040	
2014	2015	2016	
Bronchus or lung, unspecified -	Bronchus or lung, unspecified -	Bronchus or lung, unspecified -	
Malignant neoplasms (52.3)	Malignant neoplasms (52.0)	Malignant neoplasms (47.7)	
Atherosclerotic heart disease (50.0)	Atherosclerotic heart disease (46.4)	Atherosclerotic heart disease (42.2) Unspecified dementia (37.3)	
Unspecified dementia (43.5) Chronic obstructive pulmonary	Unspecified dementia (39.1) Chronic obstructive pulmonary	Alzheimer's disease, unspecified	
disease, unspecified (34.5)	disease, unspecified (34.0)	(33.7)	
Acute myocardial infarction,	Acute myocardial infarction,	Chronic obstructive pulmonary	
unspecified (33.0)	unspecified (33.6)	disease, unspecified (33.7)	
unspecimed (co.e)	ansposmou (co.o)	Accidental poisoning by and	
Alzheimer's disease, unspecified	Alzheimer's disease, unspecified	exposure to narcotics and	
(30.2)	(32.0)	psychodysleptics [hallucinogens],	
` '	, ,	not elsewhere classified (31.7)	
	Accidental poisoning by and		
Stroke, not specified as	exposure to narcotics and	Acute myocardial infarction,	
haemorrhage or infarction (20.8)	psychodysleptics [hallucinogens],	unspecified (28.7)	
A set leaded as the set of	not elsewhere classified (27.8)		
Accidental poisoning by and			
exposure to narcotics and psychodysleptics [hallucinogens],	Congestive heart failure (21.3)	Congestive heart failure (20.9)	
not elsewhere classified (20.2)			
	Stroke, not specified as	Stroke, not specified as	
Congestive heart failure (19.2)	haemorrhage or infarction (21.2)	haemorrhage or infarction (19.0)	
	Accidental poisoning by and	Accidental poisoning by and	
Droumonia unangoified (1E 4)	exposure to other and unspecified	exposure to other and unspecified	
Pneumonia, unspecified (15.4)	drugs, medicaments and biological	drugs, medicaments and biological	
	substances (15.0)	substances (14.1)	
Accidental poisoning by and			
exposure to other and unspecified	Pneumonia, unspecified (14.2)	Atherosclerotic cardiovascular	
drugs, medicaments and biological		disease, so described (13.7)	
substances (14.2)			
Atherosclerotic cardiovascular	Atherosclerotic cardiovascular	5 1 (40.4)	
disease, so described (13.1)	disease, so described (13.4)	Pneumonia, unspecified (13.6)	
,			

Underlying Causes of Death, continued			
Breast, unspecified - Malignant neoplasms (12.2)	Breast, unspecified - Malignant neoplasms (13.3)	Septicaemia, unspecified (13.4)	
Septicaemia, unspecified (11.8)	Septicaemia, unspecified (13.1)	Breast, unspecified - Malignant neoplasms (12.1)	
Pancreas, unspecified - Malignant	Pancreas, unspecified - Malignant	Colon, unspecified - Malignant	
neoplasms (11.4)	neoplasms (12.4)	neoplasms (11.9)	
Colon, unspecified - Malignant	Colon, unspecified - Malignant	Pancreas, unspecified - Malignant	
neoplasms (10.8)	neoplasms (11.5)	neoplasms (11.3)	
Unspecified diabetes mellitus,	Unspecified diabetes mellitus,	(8.2) Hypertensive heart disease without	
without complications (9.3)	without complications (8.8)	(congestive) heart failure	
Malignant neoplasm without	Darkinson's disease (0.1)	Malignant neoplasm without specification	
specification of site (8.8)	Parkinson's disease (8.1)	of site (8.1)	
Parkinson's disease (8.2)	Malignant neoplasm without specification of site (7.9)	Unspecified diabetes mellitus, without complications (8.1)	

State Health Priorities

The consultants researched and kept in mind the priorities established by the States of Ohio and Indiana and by the Commonwealth of Kentucky. Comments at meetings and on surveys echo many of these priorities. The following tables provide the health priorities and sub-priorities for Ohio, Indiana, and Kentucky, developed from their Community Health Assessments and detailed in their State Health Improvement Plans.

TABLE 18. OHIO STATE HEALTH IMPROVEMENT PLAN, 2017-2019

Ohio Health Priorities, 2017-2019

Priority and Sub-Priority Topics			
Mental Health and Addiction	Chronic Disease	Maternal & Infant Health	
Reduce depression	Reduce heart disease	Reduce preterm births	
Reduce suicide deaths	Reduce diabetes	Reduce low birth-weight births	
Reduce drug dependence/abuse	Reduce child asthma morbidity	Reduce infant mortality	
Reduce unintentional drug overdose deaths			

In preparation for developing the next set of priorities for Ohio and the 2020-2022 State Health Improvement Plan, the Ohio Department of Health, Health Policy Institute of Ohio, and the Hospital Council of Northwest Ohio held State Health Assessment forums in five regions of the state. At the Southwest Ohio forum in Dayton, they shared an update on the 2017-2019 outcomes. The Southwest region comprises the same 17 Ohio counties covered by this report.

TABLE 19. REGION: PROGRESS ON OHIO'S 2017-2019 SHIP OUTCOMES

Progress on SHIP outcomes for Ohio and SW region

Desired Outcome	Indicator	Ohio 2015 (Baseline)	Ohio 2017	SW OH region 2017
Improve overall health status	% adults with fair or poor health	16.5%	18.9%	20.4%
Reduce premature death	Years of potential life lost before age 75 (per 100,000)	7,876.1	8,774.5	9,685.4
Reduce suicide deaths	# deaths due to suicide (per 100,000)	13.9	14.8	14.0
Reduce unintentional drug overdose deaths	# deaths due to unintentional drug overdoses (per 100,000)	27.7	44.1	65.3
Reduce heart disease	% adults ever diagnosed with coronary heart disease	4.2%	4.7%	5.1%
Reduce heart disease	% adults ever diagnosed with heart attack	4.9%	5.5%	5.8%
Reduce heart disease	% adults ever diagnosed with hypertension	34.3%	34.7%	33.3%
Reduce diabetes	% adults told by a health professional that they have diabetes	11%	11.3%	10.9%
Reduce preterm births	% live births born earlier than 37 weeks	10.3%	10.4%	10.42%
Reduce preterm births	% live births born earlier than 32 weeks	1.7%	1.8%	1.74%
Reduce low birth weights	% births where baby weighed <2500 grams	8.5%	8.7%	8.55%
Reduce infant mortality	Rate of infant deaths per 1,000 live births	7.2	7.2	7.22
Reduce infant mortality	Rate of neonatal infant deaths per 1,000 live births	4.8	5	5.09
Reduce infant mortality	Rate of post-neonatal infant deaths per 1,000 live births	2.4	2.2	2.13

The table above shows that there have been no areas of improvement in Ohio or in the Southwest region, for those measures where data is available. Improvement was measured by a positive change of 10% or more. There was little or no detectable change in Southwest Ohio for:

- Number of suicide deaths
- Percent of adults diagnosed with hypertension
- Percent of adults diagnosed with diabetes
- Percent of preterm and very preterm births
- Percent of low birth-weight babies
- Infant mortality rates

Southwest Ohio was getting worse for:

- Percent of adults with fair or poor health
- Years of potential life lost before age 75
- Number of deaths due to unintentional drug overdoses
- Percent of adults diagnosed with coronary heart disease or heart attack (and worse than state)

TABLE 20. INDIANA STATE HEALTH IMPROVEMENT PLAN, 2018-2021

Indiana Health Priorities, 2018-2021

Priority and Sub-Priority Topics				
Maternal & Infant Health	Opioid Epidemic	Chronic Disease	Public Health Infrastructure	
Infant mortality	Prevent Substance Use Disorder (SUD)	Obesity	Maintain & develop partnerships	
Maternal & infant health outcomes	Minimize harm due to SUD	Active living	Timely & accurate data available	
Safe sleep	Treatment for Opioid Use Disorder	Healthy eating	Increased capacity of public health to deliver quality & equitable care	
Prenatal care		Tobacco use		
		Chronic disease self- management (diabetes & cardiovascular)		
		Asthma		
		Cancer screening		

TABLE 21. KENTUCKY STATE HEALTH IMPROVEMENT PLAN, 2017-2022

Kentucky Health Priorities, 2017-2022

Priority and Sub-Priority Topics				
Substance Abuse Disorder	Smoking	Obesity	Adverse Childhood Experiences	Integration to Health Access
Early childhood education	Reduce youth and adult smoking	Increase breastfeeding	Increase awareness	Reduce health insurance complexity
Non-medical use of pain relievers	Secondhand smoke	Access to healthier foods	Knowledge and skills for treatment	Expand access to healthcare services
Non-opioid pain reduction therapies	Treatment to quit smoking	Increase physical activity	Collaboration with partners	Cross-sector health coalitions
Patient experience with non-fatal overdose in ED	Reduce lung cancer mortality			
Naloxone	Quality of care for COPD patients			
Treatment for substance abuse disorder				

Hospital Utilization

The local health departments in Ohio requested hospitalization data, to which they have not had access in the past. GDAHA and THC ensured that there were data sharing agreements in place that permitted sharing as part of the CHNA. Since hospitals are already familiar with their own information, and since the CHNA is intended to include residents who are not being served, these data are not included in the CHNA's analysis. Here are some regional statistics for the residents of the 17 Ohio counties in this CHNA. (All data used the place of residence and not the place of service.) This will be useful to health departments where many residents need to leave the county to obtain some healthcare services.

In 2016, there were 404,647 hospital discharges of SW Ohio residents, with an average length of stay of 4.3 days. Here is demographic information for patients admitted or seen in the Emergency Department.

TABLE 22. REGION: DEMOGRAPHICS FROM HOSPITAL UTILIZATION DATA, 2016

Demographic Information from 2016 Hospital Utilization Data

	# Emergency Visits	# Admissions
PAYER/INSURANCE TYPE		
Medicaid	776,622	131,471
Medicare	306,238	143,436
Private commercial	426,297	112,352
Self-pay and charity	135,426	10,498
Workers Comp	23,020	893
Other Government	12,135	3,364
Other	24,379	4,427
GENDER		
Female	973,237	234,075
Male	730,862	172,404
AGE		
Ages 0-17	303,799	62,676
Ages 18-64	1,125,871	196,827
Ages 65 years and older	274,476	146,992
RACE/ETHNICITY		
Black	368,306	61,291
White	1,226,748	321,853
Latino	37,576	8,007

See the table below for the most common diagnoses for Emergency Department visits for the residents of Southwest Ohio. The most visits were for acute upper respiratory infection. The common cold is the best known upper respiratory infection. Uncomplicated upper respiratory infections also account for millions of visits every year to physician offices and clinics.²²

TABLE 23. REGION: EMERGENCY VISIT DIAGNOSES, 2016

Common Diagnoses in SW Ohio Region – 2016 Emergency Department Visits

Diagnosis (based on ICD Codes)	# Visits
Acute upper respiratory infection, unspecified	37,220
Chest pain, unspecified	33,357
Other chest pain	33,032
Urinary tract infection, site not specified	28,746
Fever, unspecified	24,747
Unspecified abdominal pain	22,010
Low back pain	21,923
Nausea with vomiting, unspecified	19,235
Acute pharyngitis, unspecified	17,779
Age-related physical debility	14,679
Unspecified injury of head, initial encounter	14,298
Chronic obstructive pulmonary disease with (acute) exacerbation	12,608
Epigastric pain	12,402
Pneumonia, unspecified organism	11,183
Strain of muscle, fascia and tendon of lower back	11,035
Other symptoms and signs with cognitive functions and awareness	10,203
Strain of muscle, fascia and tendon at neck level	9,866
Acute bronchitis, unspecified	7,537
Sepsis, unspecified organism	6,449
Generalized abdominal pain	5,664

_

²² Zoorob, R. et al. (2012) Antibiotic use in acute upper respiratory tract infections. *Am Fam Physician*. Nov 1;86(9):817-822.

The table below shows conditions requiring hospitalization. Childbirth is a major reason for admission. Delivery of infants is prominently represented in this table.

TABLE 24. REGION: ADMISSION DIAGNOSES, 2016

Common Diagnoses in SW Ohio Region – 2016 Hospitalized Patients

Diagnosis (based on ICD Codes)	# Admissions
Single liveborn infant, delivered vaginally	26,069
Sepsis, unspecified organism	15,471
Single liveborn infant, delivered by cesarean	12,060
Acute kidney failure, unspecified	7,153
Pneumonia, unspecified organism	6,932
Chronic obstructive pulmonary disease with (acute) exacerbation	6,338
Non-ST elevation (NSTEM) myocardial infarction	5,296
Maternal care for scar from previous cesarean delivery	3,781
Unilateral primary osteoarthritis, right knee	3,656
Unilateral primary osteoarthritis, left knee	3,356
Acute on chronic diastolic (congestive) heart failure	3,178
Urinary tract infection, site not specified	3,059
Acute and chronic respiratory failure with hypoxia	2,537
Cerebral infarction, unspecified	2,402
Acute on chronic systolic (congestive) heart failure	2,394
Post-term pregnancy	2,346
Acute respiratory failure with hypoxia	2,024
Major depressive disorder, single episode, unspecified	1,660
Major depressive disorder, recurrent sever w/o psych features	1,525
Complication of labor and delivery, unspecified	1,344

The next table, below, shows the number of visits to hospital Emergency Departments for injuries, chronic diseases, and mental health. These data support many of the primary data collected and prioritized for the CHNA report. Mental illness, substance abuse, dental problems, falls, motor vehicle accidents, and suicide are all represented as well as chronic diseases. They are listed in descending order by number of visits.

TABLE 25. REGION: ED VISITS—INJURIES, CHRONIC DISEASE & MENTAL HEALTH, 2016

Diagnoses for Emergency Department Visits in SW Ohio Region – 2016 Injuries, Chronic Disease, and Mental Health

Diagnosis	# Visits
Hypertension, primary	303,070
Diabetes, Type 2	156,813
Accidents (falls)	135,629
Anxiety, dissociative, stress-related, somatoform & oth nonpsychotic mental disorders	134,149
Asthma	125,723
Major depressive disorder	104,854
Accidents (transport)	41,100
Bipolar disorder	32,612
Dental	32,050
Alcohol-related disorders	30,947
Opioid-related disorders	18,366
Assault	11,673
Opioid poisoning & adverse effects	11,124
Schizophrenia	9,654
Heart attack	6,525
Stroke	4,519
Intentional self-harm	1,550
Hypertension, secondary	1,413
Alcohol toxic effects	33

Here are the same diagnostic codes for hospital admissions, in descending order of frequency. Some Emergency Department visits result in a hospital admission. Some people may have more than one visit to the Emergency Department and/or hospital admission.

TABLE 26. REGION: ADMISSIONS—INJURIES, CHRONIC DISEASE & MENTAL HEALTH, 2016

Diagnoses for Hospital Admissions in SW Ohio Region – 2016 Injuries, Chronic Disease, and Mental Health

Diagnosis	# Admissions
Hypertension, primary	121,641
Diabetes, Type 2	79,415
Anxiety, dissociative, stress-related, somatoform & oth nonpsychotic mental disorders	55,118
Major depressive disorder	47,789
Asthma	34,411
Alcohol-related disorders	16,832
Accidents (falls)	15,006
Bipolar disorder	11,813
Heart attack	10,829
Opioid-related disorders	9,516
Stroke	6,569
Schizophrenia	3,938
Opioid poisoning & adverse effects	3,740
Accidents (transport)	2,500
Dental	1,286
Assault	544
Intentional self-harm	462
Hypertension, secondary	456

REGIONAL PRIORITIES

Criteria were applied to determine which health and health-related issues were regional priorities:

- Regional rates lagging state and/or national rates
- Worsening trend
- Risk factor for serious disease
- Local rates not meeting national targets of Healthy People 2020
- Measure is a state priority

The table on the next page shows the combined regional priorities from all five data sources: Meetings, consumer surveys, agency surveys, health departments, and secondary data.

Heart disease and cancer are the top two killers in the nation and will always be priorities in health care. However, for the secondary data column in the table below, the focus is on those issues impacting many counties across the region and where the regional data lags the nation. Many of the health factors and health behaviors influence the development of serious diseases that can lead to death.

Five issues appear as the region's top priorities overall, across all five sources of input (four primary sources plus the secondary data). They are sorted in descending order according to average placement, where 1 = first place, and 10 = tenth place. These priorities are key findings of the CHNA report, because they show the areas of agreement between secondary data and all sources of primary data for the region.

- Substance abuse (2.2) (e.g., abuse of alcohol and/or drugs)
- Mental health (3.2) (e.g., depression, suicide, lack of providers, # of poor mental health days)
- Access to care/services (3.8) (e.g., cost, insurance, lack of providers, transportation)
- Chronic disease (4.4) (eg., cancer, diabetes, heart, respiratory diseases, stroke)
- Healthy behaviors (6.4) (e.g., doctor visits, exercise, quit smoking, self-care, weight loss)

Two issues appear four times.

- Healthy food/Nutrition (7) (meetings, consumers, agencies, and secondary data)
- Care for children (8.25) (meetings, agencies, health departments, and secondary data)

Two issues appear as priorities three times.

- Obesity (4.67) (consumers, agencies, health departments)
- Infant mortality (6.3) (agencies, health departments, and secondary data)

There are three issues that surfaced the most only in community meetings.

- Social Determinants of Health (2nd place)
- Parenting/Families (5th place)
- Health education/Promotion (8th place)

TABLE 27. REGION: COMBINED TOP PRIORITIES OF PRIMARY AND SECONDARY DATA (in descending order)

Meetings	Consumers	Agencies	Health Departments	Secondary Data
Access to care/services	Substance abuse	Substance abuse	Substance abuse	Injury deaths
Social determinants of health (especially Discrimination)	Chronic disease	Mental health	Mental health	Access to care: Lack of providers (Mental health; Dental; Primary care)
Mental health	Mental health	Access to care/services (esp. cost, specialty care/services, transportation)	Chronic disease	Chronic disease (esp. cancer; diabetes; heart; respiratory; stroke)
Substance abuse	Obesity	Chronic disease (esp. diabetes; cancer; heart)	Obesity	Substance abuse (esp. binge drinking; drug poisoning; heroin poisoning overdose)
Parenting/Families	Access to care/services	Infant mortality	Care for children	Healthy behaviors (esp. drinking, smoking, obesity, physical inactivity)
Healthy behaviors	Healthy food/Nutrition	Obesity	Healthy behaviors	Mental health (esp. poor mental health days; suicide; depression)
Healthy food/Nutrition	Healthy behaviors	Healthy food/Nutrition (esp. nutrition)	Maternal & child health / Infant mortality	Infant mortality
Health education /Promotion		Healthy behaviors (esp. smoking/tobacco)	Access to care/services	Food insecurity
Care for children		Care for children		Motor vehicle crash deaths
Chronic disease				Children in poverty

Parenting/Families seems to be an emerging issue, and community meetings were a conducive atmosphere for discussion of the topic. Health education/Promotion was often mentioned in conjunction with many other issues, where the lack of awareness and knowledge was perceived as a contributing factor to other serious issues. There are two issues that only one source reported, but they are worth noting in more detail: Injury deaths and Social Determinants of Health.

The statistic for Injury deaths were not echoed directly in the primary sources of data. Every county has rates of injury deaths higher than the national rate of 45.3 deaths per 100,000. Regional rates go as high as 97.6. Injury deaths include motor vehicle crashes, intentional harm (suicide), unintentional harm (drug overdose, poisoning, firearm accident), violence (homicide, rape, child abuse/neglect), sports injuries, and falls, among other causes. Considering the numerous sub-categories, the rate of Injury deaths is aligned with concerns about Mental health, Substance abuse, Care for children, and Care for elderly that were expressed at meetings and in surveys.

Social Determinants of Health, especially discrimination, received votes in 14 counties, with the highest number of votes at meetings in Cincinnati and Dayton, where a lot of people are impacted.

Chapter 5. Regional Assessment of Child Health Needs

Cincinnati Children's is a partner of this collaborative CHNA and analyzed this year's meeting and survey data while also drawing on their own sources to contribute a section dedicated to child health needs in Greater Cincinnati (Butler, Clermont, Hamilton, and Warren Counties in Ohio; Boone, Campbell, and Kenton Counties in Kentucky; and Dearborn County in Indiana). Their summary of Child Health in Greater Cincinnati begins on page 106.

Dayton Children's concluded their most recent CHNA in 2017. For this report, the consultants are sharing Dayton Children's priorities and supplementing it with the results they have obtained in 2018. The results include the answers to three questions, specific to child health, from the community meetings and survey responses from consumers, agencies, and health departments in these counties: Champaign, Clark, Darke, Greene, Miami, Montgomery, Preble, and Shelby Counties in Ohio.

OHIO TRENDS

The health of children in Ohio has become an increasing topic of concern, similar to other communities in the country. A recent study conducted by the Health Policy Institute of Ohio states that approximately 80% of children's health issues are ultimately "affected by factors beyond medical care" and include issues more related to their environment, health behaviors, and socioeconomic status. Ohio ranks 'poor' in the categories of obesity, child hospitalizations for asthma, and infant mortality.²³

Another factor that can have profound impact on the health of a child is an Adverse Childhood Experience (ACE). Examples of ACEs are traumatic experiences that have occurred within a child's environment (e.g., emotional or physical abuse or neglect; divorce; death of a parent; violence in the immediate neighborhood; substance abuse in the home; parent in prison; family member with mental illness). Ohio is one of the five worst states for ACEs. One in seven Ohio children have experienced three or more ACEs.²⁴

²³ Neese, A.W. (2018). Report: Ohio needs to do more to tackle challenges affecting children's health. *The Columbus Dispatch*, September 27. Accessed 10/10/18: https://www.dispatch.com/news/20180927/report-ohio-needs-to-do-more-to-tackle-challenges-affecting-childrens-health

²⁴ Sacks, V. and Murphey, D. (2018). The prevalence of adverse childhood experiences, nationally, by state, and by race or ethnicity. *Child Trends*. February 12. Accessed 10/10/18 at https://www.childtrends.org/publications/prevalence-adverse-childhood-experiences-nationally-state-race-ethnicity

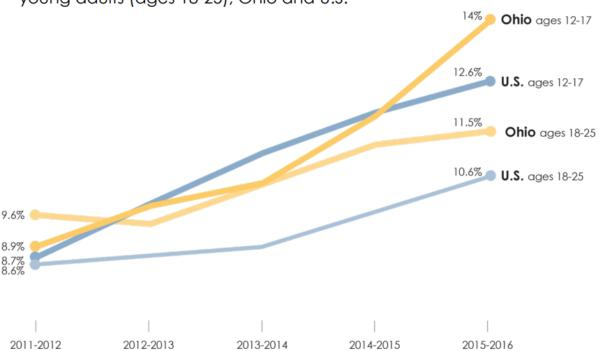
As the State of Ohio embarks on the next State Health Assessment, its Maternal, Infant and Early Childhood Home Visiting partnership is focused on the following benchmarks:²⁵

- Improvements in maternal and newborn health;
- Improvements in school readiness and achievement;
- Improvements in Family Economic Self-Sufficiency;
- Reduction of Child Injuries, Child Abuse, Neglect, or Maltreatment and Reduction of Emergency Department Visits;
- Reduction of Domestic Violence; and
- Improvement in Coordination and Referrals for other Community Resources and Supports

The State Health Assessment Forum included a chart that connects to the concerns expressed at CHNA meetings and in surveys about child mental health and depression in general. A higher percentage of Ohio youth are experiencing major depressive episodes than national percentages.

Major depressive episodes

Major depressive episode in the past year, youth (ages 12-17) and young adults (ages 18-25), Ohio and U.S.



Note: Major depressive episode is defined as a period of at least two weeks when a person experienced a depressed mood or loss of interest or pleasure in daily activities and had a majority of specified depression symptoms. **Source:** National Survey on Drug Use and Health

FIGURE 22. CHILD HEALTH: MAJOR DEPRESSIVE EPISODES – OH & US²⁶

²⁵ Health Policy Institute of Ohio (2018). SHA Forum: Maternal and Child Health Presentation. October 12. Accessed 11/7/18 at https://www.healthpolicyohio.org/wp-content/uploads/2018/10/MCH_Forum_Presentation_combined_SouthwestOhio_FINAL.pdf ²⁶ Op. cit.

REGIONAL DATA

Hospital Utilization by Diagnosis

According to hospital utilization data for the 25-county region, there were 303,799 Emergency visits and 62,676 hospital admissions for ages 0-17. The most common reason for a child to visit a hospital's Emergency Department was acute upper respiratory infection.

TABLE 28. CHILD HEALTH: ED DIAGNOSES

Common Diagnoses in Region – 2016 Emergency Visits for Ages 0-17

Diagnosis (based on ICD Codes)	# Visits
Acute upper respiratory infection, unspecified	22,319
Fever, unspecified	8,828
Acute pharyngitis, unspecified	8,189
Other long term (current) drug therapy	7,235
Streptococcal pharyngitis	7,096
Contact with and exposure to environ tobacco smoke	6,966
Unspecified injury of head, initial encounter	5,948
Viral infection, unspecified	5,764
Hemorrhage from respiratory passages, unspecified	4,307
Nausea with vomiting, unspecified	4,193
Constipation, unspecified	4,059
Vomiting, unspecified	3,840
Unspecified asthma, uncomplicated	3,636
Acute obstructive laryngitis (croup)	3,607
Presence of alcohol in blood, level not specified	2,508
Diarrhea, unspecified	2,225
Laceration w/o foreign body of other part of head, initial encounter	2,063
Otitis media, unspecified, right ear	1,979
Unspecified asthma with (acute) exacerbation	1,921
Noninfective gastroenteritis and colitis, unspecified	1,839

TABLE 29. CHILD HEALTH: DIAGNOSES FOR ADMISSIONS

Common Diagnoses in Region – 2016 Admitted Patients Ages 0-17

Diagnosis	# Admitted
Single liveborn infant, delivered vaginally	26,069
Single liveborn infant, delivered by cesarean	12,060
Carrier of infectious disease, unspecified	11,674
Neonatal jaundice, unspecified	2,162
Other heavy for gestational age newborn	1,069
Dehydration	913
Neonatal jaundice associated with preterm delivery	793
Gastro-esophageal reflux disease without esophagitis	695
Twin liveborn infant, delivered by cesarean	695
Unspecified enterovirus as the cause of diseases classified elsewhere	684
Hypoxemia	643
Other viral agents as the cause of diseases classified elsewhere	616
Major depressive disorder, single episode, unspecified	543
Newborn affected by maternal infec/parasitic diseases	531
Acute upper respiratory infection, unspecified	517
Encounter for routine and ritual male circumcision	509
Other neonatal hypoglycemia	479
Constipation, unspecified	472
Contact with and exposure to environ tobacco smoke	462
Feeding problem of newborn, unspecified	440

GREATER DAYTON - CHILD HEALTH

Dayton Children's has already completed their CHNA. For the portrait of child health in Greater Dayton, the report includes excerpts from Dayton Children's CHNA and Implementation Plan. Their service area includes 92 ZIP Codes from 5 counties: Clark, Greene, Miami, Montgomery, and Warren. To complement their findings, our CHNA results from meetings and surveys are summarized below. The consultants used 8 counties to filter the answers to three child health questions: Champaign, Clark, Darke, Greene, Miami, Montgomery, Preble, and Shelby. (Warren was not included because it is part of the Cincinnati Children's section.)

Dayton Children's

Recent trends reveal that children (ages 0-11) in the Greater Dayton Area are diagnosed with asthma at a higher rate than children in Ohio and the United States. Data from the 2017-2021 Dayton Children's Implementation Plan provides additional support for this finding, as reducing asthma is listed as a health outcome for the chronic disease priority. According to their data, 7% of parents with a child aged 0-5 stated that their child had been diagnosed with asthma, and 10% of parents with a child aged 6-11 stated that their child had been diagnosed with asthma.

TABLE 30. CHILD HEALTH: DAYTON CHILDREN'S PRIORITIES, 2017-2020

Dayton Children's Implementation Plan Priorities, 2017-2020

Priority and Health Outcome Areas			
Mental Health and Addiction Chronic Disease		Maternal and Infant Health	
Child/family mental health	Obesity	Safe Sleep	
Substance abuse	Food insecurity	Breastfeeding	
	Asthma		

Dayton Children's CHNA data states that approximately 36% of Greater Dayton Area parents reported their child experienced an ACE. Nine percent had two or more ACEs. Depression is one potential outcome of ACEs, and data suggests that children residing in the Greater Dayton Area are diagnosed with depression at a rate slightly higher than children in Ohio. The Ohio percentage exceeds the U.S. percentages. This is just one example of the negative impact of ACEs and their effects on child health. In a May 2018 update to its Implementation Plan, Dayton Children's reported a "32% increase in the number of referrals to the Mental Health Resource Connection over the last year" and more than a "35% increase in both psychology and psychiatry visits over the last fiscal year."

The priorities also reflect the high rates of infant mortality and substance abuse in Southwest Ohio. Half of the children sampled were overweight (14%) or obese (36%). Nineteen percent of children had allergies. Thirteen percent of parents reported food insecurity.

CHNA Findings from Meetings and Surveys

At the request of Cincinnati Children's, the consultants added three child health questions to meetings and surveys. Respondents in all counties answered the questions. Cincinnati Children's analyzed the data for their service area – see the next section. Below are results from respondents in the Greater Dayton area. The consultants analyzed results from community meetings, consumer surveys, local health department surveys, and agency surveys. The tables below show the most common answers to the three questions:

- What are the most important child health issues in your community?
- What is the most important thing that can be done to improve child health?
- What is the biggest barrier to child wellness?

Access to care and/or services and Social Determinants of Health were areas of agreement that surfaced in answers to all three questions. They are cited as very important issues, barriers to wellness, and also the best areas of opportunities for improving child health. More detail follows. Answers were included if they received at least two mentions.

²⁷ Dayton Children's (2018). Community Health Needs Assessment: Action step updates. May. Accessed 10/17/18 at https://www.childrensdayton.org/sites/default/files/CHNA%20Updates%20May%202018.pdf

Primary Data Responses – Most Important Child Health Issues

(in descending order of mentions)

Meeting Attendees	Consumers	Health Departments	Agencies
Social Determinants of Health (esp. Violence & Poverty)	Healthy behaviors	Mental health	Parenting/Family
Social/Emotional health	Chronic disease	Healthy behaviors	Obesity
Mental health	Substance abuse	Obesity	Social Determinants of Health (esp. Violence & Poverty)
Healthy behaviors	Healthy food/Nutrition	Access to care: Dental	Healthy behaviors
Healthy food/Nutrition	Social Determinants of Health	Social Determinants of Health: Education	Mental health
Parenting/Family	Care for children	Infant mortality	Healthy food/Nutrition
Substance abuse	Access to care (esp. dental)	Parenting/Family	Access to care (esp. Dental)
Access to care	Mental health	Technology	Social/Emotional health: Bullying
Infant mortality	Infant mortality	Wellness	Chronic disease
			Substance abuse

The following issues were shared as the 'most important' by all 4 primary sources:

- Healthy behaviors
- Social determinants of health, especially poverty and violence
- Mental health
- Access to care, especially for dental health

Three out of 4 sources agreed on these issues as 'most important:'

- Parenting/Family
- Healthy food/Nutrition
- Substance abuse
- Infant mortality

Issues shared as 'most important' by 2 out of 4 sources include:

- Obesity
- Social/Emotional health
- Chronic disease

TABLE 32. CHILD HEALTH—GREATER DAYTON: WAYS TO IMPROVE CHILD HEALTH

Primary Data Responses – Ways to Improve Child Health

(in descending order of mentions)

Meeting Attendees	Consumers	Health Departments	Agencies
Social Determinants of Health	Healthy food/Nutrition	Access to care/services	Access to care/services (esp. Dental)
Health education/ Promotion	Social Determinants of Health	Parenting/Family	Healthy behaviors
Parenting/Family	Access to care/services	Healthy behavior s	Parenting/Family
Access to care/services	Healthy behaviors	Mental health	Healthy food/Nutrition
Healthy behaviors	Substance abuse	Social Determinants of Health	Social Determinants of Health
Healthy food/Nutrition	Wellness		Mental health
Mental health	Reproductive health		Healthy environment
Social/Emotional health	Chronic disease		
Wellness	Mental health		

All 4 primary sources agreed on these areas for improving child health:

- Access to Care/Services
- Social Determinants of Health
- Healthy behaviors
- Mental health

Three out of 4 primary sources agreed on these areas for improvement:

- Parenting/Family
- Healthy food/Nutrition

Primary Data Responses – Barriers to Child Wellness

(in descending order of mentions)

Meeting Attendees	Consumers	Health Departments	Agencies
Access to care/services	Social Determinants of Health	Access to care/services	Social Determinants of Health
Education	Parenting/Family	Parenting/Family	Parenting/Family
Care for children	Access to care/services	Social Determinants of Health	Access to care/services (incl. Dental)
Cultural competency	Healthy food/Nutrition		Health education/Promotion
Substance abuse	Healthy behaviors		Healthy behaviors
Social Determinants of Health (not incl. Education)	Substance abuse		
	Environmental health		
	Wellness		

All 4 primary sources agreed on these barriers to child wellness:

- Access to care/services
- Social Determinants of Health (Education was cited in 80% of all SDH mentions).

Three out of 4 primary sources agreed on these barriers to child wellness:

Parenting/Family

Two out of 4 primary sources agreed on these barriers:

- Healthy behaviors
- Substance abuse

GREATER CINCINNATI - CHILD HEALTH²⁸

Cincinnati Children's conducted the Regional Assessment of Child Health Needs in collaboration with The Health Collaborative and other health and community partners. The methodology and findings are summarized below:

Methodology

To assess the child health needs of the community, Cincinnati Children's used internal and external secondary data, community surveys, key informant interviews, and focus group data.

Secondary Data

Cincinnati Children's collected secondary local and national data from a wide range of sources outside the hospital, including:

- Centers for Disease Control
- Cincinnati Health Department
- Cincinnati Public Schools
- Cradle Cincinnati
- Data Resource Center for Child and Adolescent Health
- Every Child Succeeds
- Hamilton County Department of Health
- Interact for Health
- National Children's Alliance
- Ohio Department of Health
- Ohio Hospital Association
- Substance Abuse and Mental Health Services Administration
- Success by 6
- United States Census Bureau

Data were also collected through specialized internal programs addressing child and community health issues, and some sources included:

- Asthma Improvement Collaborative
- Behavioral Medicine and Clinical Psychology
- Comprehensive Children's Injury Center
- Division of Psychiatry
- General Pediatrics
- James M. Anderson Center for Health Systems Excellence
- Mayerson Center for Safe and Healthy Children
- Perinatal Institute

In addition to using secondary data, the survey team conducted a community survey, completed key informant interviews, and completed community focus group meetings to identify issues of need in the community (See Appendix M).

²⁸ The Community Health Needs Assessment Report will be available on Cincinnati Children's website in 2019.

Community Surveys

Cincinnati Children's partnered with Interact for Health and the Institute for Policy Research (IPR) to conduct the Child Well Being Survey throughout Greater Cincinnati and Northern Kentucky region. The telephone interviews were done by random-digit-dial, with phone numbers purchased through Survey Sampling. The calls were made to both landlines and cellular phones to ensure a diverse sampling. Screening questions then determined if there were children under age 18 living in the household and the caller randomly selected a member of the household over the age of 18 who has the most recent birthday to complete the survey. This process ensures that each child in a household has an equal chance of being selected. Among survey respondents, 20.2% of the respondent's children are African-American, 71.8% are Caucasian and 8.0% are other races. The majority of survey respondents live in the City of Cincinnati (30.8%), Boone, Campbell, Grant or Kenton County Kentucky (24.3%) and Hamilton County Suburbs (16.8%). Additionally, 15.5% were below 100% of the Federal Poverty Guidelines (FPG), 29 20.4% were between 101% and 200% FPG, and 64.1% were above 200% FPG.

The questions, covering a range of topics, gathered information about the child's health and education, as well as the caregiver's access to healthcare services and healthcare information. The questions were developed from national models and community input. For a full list of questions, see Appendix N.

The 2017 spring/summer survey, conducted June-July 2017, interviewed 2,757 randomly selected caregivers. Data was compiled and analyzed to determine key themes and priority health needs.

Key Informant Interviews

Key informant interviews were conducted with 29 individuals representing 23 organizations from across Cincinnati Children's eight-county primary service area. Organizations included social service agencies, government agencies, and health departments who serve medically underserved, low-income and minority populations. Key informants were selected because of their knowledge and professional experience working on major child health issues in the community and their valuable insight into current challenges and future opportunities. Interviews were conducted by phone, by a person working for Cincinnati Children's Human Resources and a third-party institution, and via internet survey from February 2018 to May 2018. Key informant interviews included both closed-ended questions and openended questions to allow key informants to rate well-determined child health needs and to allow for exploration of needs affecting the community. Questions addressed the general health of children in Greater Cincinnati, specific health conditions, as well as barriers, facilitators, and next steps in achieving improved child health.

Community Focus Groups

Cincinnati Children's partnered with The Health Collaborative, a 501c3 non-profit with the mission of improving health and healthcare in Greater Cincinnati, to conduct focus groups in each of our primary service areas and beyond during the Summer of 2018. The focus group sessions were conducted across 25 counties in Ohio, Kentucky and Indiana. The counties included: Adams, Brown, Butler, Champaign,

²⁹ In 2018, 100% FPG was \$25,100 for a family of four and 200% FPG was \$50,200. https://aspe.hhs.gov/poverty-guidelines

Clark, Clermont, Clinton, Darke, Fayette, Greene, Hamilton, Highland, Miami, Montgomery, Preble, Shelby and Warren in Ohio; Boone, Campbell and Kenton in Kentucky; and Dearborn, Franklin, Ohio, Switzerland and Union in Indiana. The focus groups included participants representing government agencies, FQHCs, health departments, and other social service organizations who serve thousands of people throughout the counties. Participants were invited to learn about the health of their county and respond to discussion questions about the health of their county. Participants were asked for their opinion about health issues and what could be done to improve health challenges facing their community. Specifically for child health, participants were asked:

- 1. What would you say is the most important child health issue in your community?
- 2. What would you say is the most important thing that can be done to improve child health in your community?
- 3. What is the biggest barrier to child wellness in your community?

Child Health Needs in the Greater Cincinnati Region

The Cincinnati Children's health needs assessment identified eight child health priority areas as well as other health needs. Barriers to child health and wellness were also identified. They are summarized in alphabetical order below:

Access to Care/Primary Care

Cincinnati Children's serves children across our primary service area with five primary care offices and three school based health centers. In the 2017 community survey, 98.2% of caregivers reported that their child had a place to go when sick or in need of advice about their health. Of caregivers with a usual place to go, 74.4% identified their preferred place as a private doctor's office. In the past 12 months, 85.1% of caregivers reported their child had received preventative care and only 7.5% reported that there was a time where care was delayed or not received.

Key informants also identified a number of barriers to care, including inflexible clinic hours for families with hectic work or life schedules, insufficient funding for public health clinics, lack of medical homes, lack of transportation to healthcare providers, long wait times for appointments, the need for specialists, a shortage of primary care providers accepting patients insured through Medicaid, and poverty. The Greater Cincinnati and Tri-State region rank among the highest in poverty with more than 100,000 children living below the Federal Poverty Level based on 2017 Census Data.

Asthma

According to the Centers for Disease control, asthma is the leading chronic disease in children and affects 8.3% of children in the United States. Locally, the Cincinnati Health Department reported that one in six students in Cincinnati Public Schools has asthma (https://www.cincinnati-oh.gov/health/assets/File/EDIT%20THIS%20CHA_12_21_17%20FINAL.pdf). In 2016, there were 2,693 visits to the Cincinnati Children's Emergency Department for asthma and 850 hospital admissions. In 2017, the numbers were slightly better with 2,623 visits to the Emergency Department and 772 hospital admissions for asthma. The community survey found that 12.9% of caregivers were told by a doctor or healthcare provider that their child has asthma. Key informants believe that asthma is a high or very high child health need (72.4%) and that asthma is staying the same or getting worse in the community (68.9%).

TABLE 34. ASTHMA EMERGENCY DEPARTMENT VISITS AND HOSPITAL ADMISSIONS³⁰

	Emergency Department Visits	Hospital Admissions
2014	2,281	1,053
2015	2,471	934
2016	2,693	850
2017	2,623	772

Child Mental Health

Child mental health is a continuing and growing concern throughout the Greater Cincinnati area. In 2016-2018, more than 35,000 patients each year were seen at Cincinnati Children's a year for mental health as a primary or secondary diagnosis and another 14,000 patients each year were seen in outpatient clinics. Cincinnati Children's Emergency Department has seen more than 15,000 children a year in 2016 and 2017 for mental health evaluation. The Cincinnati Children's Psychiatry Department has seen a 91% rise in the number of children coming to the Emergency Department for mental health evaluation (from 4,362 in 2011 to 8,324 in 2017) and a 113% rise in outpatient visits (from 6,064 in 2014 to 8,324 in 2017) and a 41% rise in outpatient visits (from 37,430 in 2014 to 52,605 in 2017). Additionally, Cincinnati Children's has seen a 25% rise in inpatient Psychiatric bed days (from 26,315 in 2014 to 32,868 in 2017).

Caregivers completing the community survey reported that 13% of their children were identified by a doctor or healthcare provider as having ADHD, 5.1% as having depression, and 11.5% as having anxiety. Caregivers reported that in the past 12 months, 12.6% of children had received treatment or counseling from a mental health professional. In addition, 5.4% of Caregivers rate their child's mental or emotional health as fair or poor. In 2016, caregivers completing the community survey said that 11.6% of their children were identified by a doctor or healthcare provider as having a mental health challenge. Among key informants surveyed, 96.7% believe that child mental health is a high or very high need, and 86.6% believe child mental health need is getting worse. Community focus groups identified mental health as a top child health need, with 22% choosing mental health as the top child health need for our region.

³⁰ Based on Inpatient and Outpatient admission to Cincinnati Children's

9,000 8,500 8.324 8,000 ,623 7,500 7,000 6.593 6,500 ,064 6,000 5,500 5,301 5,000 .811 4,500 4,000

2014

2015

2016

2017

TABLE 35. CINCINNATI CHILDREN'S MENTAL HEALTH EMERGENCY DEPARTMENT VISITS BY YEAR 31

Child Safety and Unintentional Injury

2011

2012

Nationally, unintentional injury is the leading cause of death for children ages 1 to 19 (https://www.cdc.gov/injury/wisqars/LeadingCauses.html). At Cincinnati Children's, more than 2000 patients are admitted to the hospital each year for injuries (Cincinnati Children's Trauma Registry). In 2017, 2,153 patients were seen inpatient for injuries and an additional 35,982 were seen in the Emergency Room or Urgent Care.

2013

Safety and violence were also mentioned as child health issues in our community. The Mayerson Center for Safe and Healthy Children — a program at Cincinnati Children's for children who are victims of physical and sexual abuse and neglect — served 1,224 children in 2017. Hamilton County had 5,594 new reports of child abuse and neglect in 2017; Clermont County had 1,348 new reports; Butler County had 2,992 new reports; and Warren County had 788 new reports (Public Children Services Association of Ohio, http://www.pcsao.org/resources/safety-reports).

111

³¹ Cincinnati Children's Division of Psychiatry

TABLE 36. UNINTENTIONAL INJURY DATA BY YEAR 32

	2015	2016	2017
All CCHMC Admitted Patients	2,540	2,499	2,154
All CCHMC Ohio Patients	1,959	1,924	1,677
Butler	340	299	278
Clermont	252	254	196
Hamilton	1,037	1,054	917
IN Dearborn County	45	55	41
KY Boone County	102	133	86
KY Campbell County	89	82	49
KY Kenton County	159	125	144
Warren	137	106	139

Childhood Obesity

Childhood obesity is another key priority throughout Cincinnati Children's primary service area. Cincinnati Health Department collected data according to the Ohio Department of Education Guidelines the data showed students from Cincinnati Public Schools for the 2016-17 school year (most recent data available) shows 36.3% of students were obese or overweight. Compared to the 2013-14 where 33% of Cincinnati Public students were obese or overweight. Caregivers responding to the community survey said that 37.9% of children were severely or very severely obese.

Caregivers reported in the 2017 community survey, that 10.9% of children were severely obese and 27.0% were very severely obese. Caregivers also reported that 27.3% of their child exercised or participated in physical activity for at least 60 minutes every day. Additionally, 7.2% of caregivers responded that is it difficult to purchase healthy food in their neighborhoods with the main reason being food costs too much (34.6%). Key informants rated obesity as a high or very high need (80%) and reported childhood obesity is getting worst or staying the same (90%).

Dental

Pediatric dental care is a growing concern in Cincinnati Children's primary service area. In the 2017 community survey, 70.6% of caregivers reported that their child's teeth were in excellent or very good condition. Additionally, 54.5% of caregivers reported that their child had been seen by a dentist for a preventative care visit. However, 30.6% of caregivers that had delayed care for their child reported the care needed was dental. According to the Cincinnati Department of Health, 42.7 % of Cincinnati Public Schools students during the 2017-18 school year required a referral for follow-up, an indication of dental disease.33 Poverty is a risk factor for dental disease in children.34 In key informant interviews, dental care was identified as a gap in resources for child health.

³² Cincinnati Children's In House Trauma Registry Patients

³³ Office of Community Oral Health Programs, Cincinnati Health Department

³⁴ Centers for Disease Control

Early Literacy/School Readiness

Early literacy plays an important part in child health and development. For Cincinnati Public Schools Kindergarteners, the percentage of students ready for kindergarten in the 2014-15 school year was 52.2%, compared to 58.8% in the 2017-18 school year based on the Kindergarten Readiness Assessment. Key informants rate child literacy and reading as a high or very high need (86%), however 44.8% of key informants believe the need is improving.

Caregivers with children in child care settings completing the community survey reported that 40% of children were in a child care center, public or private preschool or Headstart or Early Headstart. A key indicator of school readiness and literacy is preschool attendance. Of 2017-18 kindergartners at Cincinnati Public who attended preschool were before kindergarten, 67.9% were ready for kindergarten based on the KRA compared to 55.1% of kindergarteners who did not attend preschool.

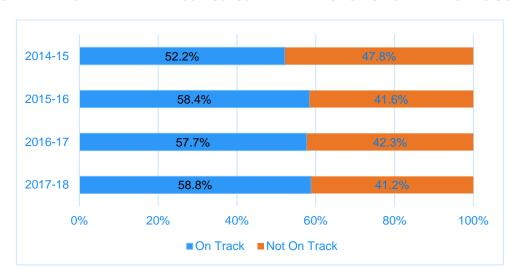


TABLE 37. KINDERGARTEN READINESS ASSESSMENT LEVELS FOR CINCINNATI PUBLIC SCHOOLS³⁵

Infant Mortality

Hamilton County ranks among the worst 10% for infant mortality in the country. The Cradle Cincinnati Annual Report³⁶ reports that in 2017, 97 infants died in Hamilton County. In 2008-2012, Hamilton County had an infant mortality rate of 10.24 compared to 2013-2017 where the infant mortality rate decreased to 8.98. The infant mortality rate among African-Americans is 15.73 over the same time period. Infant mortality was rated as a high or very high need by 57% of key informants. Key informants (63.3%) also believed that infant mortality is improving in the community.

³⁵ Kindergarten Readiness Assessment Report

³⁶ https://www.cradlecincinnati.org/wp-content/uploads/2018/04/CC-2017-Annual-Report-Web.pdf

Other Identified Child Health Needs

In addition to these eight priorities, community members and key informants identified a number of other issues of concern:

Medical:

- Allergies
- Drug and alcohol abuse
- Emotional trauma
- Heart disease
- Lead poisoning
- Reproductive health education and services
- Sexually transmitted diseases
- Sickle cell disease
- Teen pregnancy and births
- Toxic stress
- Untreated parental Mental Health Issues
- Vaccinations
- Vision care

Social:

- Food insecurity (highest rated)
- Housing conditions
- Transportation
- Unemployment of parents

Community Strengths and Resources

While key informants and community members identified a list of needs and barriers, they also identified many community strengths. High among them is the ability of the community to work together.

A strength identified was that the Cincinnati community has strong institutions and strong partnerships to support youth initiatives. The community is actively looking for ways to coordinate programs and care. Key informants and community members supported Cincinnati Children's for community-focused initiatives that are contributing to improved child health, such as work to prevent violence and to improve outcomes for children with asthma. Cincinnati Children's efforts to improve child health are summarized below.

TABLE 38. CHILD HEALTH COMMUNITY EFFORTS

Issue	Programs and Partners
Asthma	Asthma Improvement Collaborative, Collaboration to Lessen Environmental Asthma Risks (CLEAR)
Dental/ Access to Care/ Prevention	Cincinnati Children's Pediatric Primary Care Clinics, School-Based Health Centers; Growing Well Cincinnati; Cincinnati Children's clinical network; First Ladies for Health Initiative; Every Child Succeeds; The Community Builder's Health Champions;
Early Literacy/School Readiness	Cincinnati Public Schools Quality Improvement Initiative; Imagination Library; Reach Out and Reading; Reading Bears; Reading and Crafts; and School Partnerships
Infant Mortality	Perinatal Institute; Cradle Cincinnati; Every Child Succeeds
Mental Health	Behavioral Medicine and Clinical Psychology Integration into Primary Care; Bridge Clinic; Cincinnati Children's College Hill Campus; MindPeace; Surviving the Teens; Parents on Point
Obesity	Bengals Play 60; Center for Better Health and Nutrition; Healthworks!; Keeping Kids Nourished and Developing (KIND); Recess at the Stadium
Unintentional Injury and Child Safety	Comprehensive Child Injury Center; Child HELP (Child Health-Law Partnership); Injury Free Coalition for Kids; Mayerson Center for Safe and Healthy Children
Other Child Health/Parenting	All Children Thrive; Avondale Mothers Empowered to Nurse; The Community Builder's Health Champions; Ongoing coordination with county and local health departments on child health prevention and interventions

Chapter 6. Urban Health

In the 2016 CHNAs for Cincinnati and Dayton, Social Determinants of Health were mentioned often in the region's two largest cities. But the regional results diluted that emphasis. For that reason, the consultants decided to add a question on the survey to designate urban, suburban, small town, or rural place of residence or service and added this chapter based on the responses from self-designated urbanites.

PRIORITIES OF URBAN CONSUMERS

More than one-third of, or 255, consumers checked the box 'Urban,' to describe where they lived. Substance abuse attracted almost one-fourth of all responses. Social Determinants of Health came next, with a variety of SDHs mentioned. Tied for 3rd place was Access to care/services; Chronic disease; and Mental health. These respondents provided a lot of examples.

TABLE 39. URBAN: CONSUMER PRIORITIES

Urban Consumer Survey Priorities

Priority	# Mentions	% Mentions
Substance abuse (Opioids=11, Addiction=11)	61	23.9%
Social Determinants of Health (Housing=4, Safety=4, Violence=3, Poverty=2 Education=2, Employment=2, Environmental health=2, Income inequality=2,)	28	11.0%
Access to care/services (Insurance=4, Transportation=1)	23	9.0%
Chronic disease (Cardiovascular=4, Hypertension=4)	23	9.0%
Mental health (Trauma=2, Child mental health=1)	23	9.0%
Obesity	20	7.8%
Healthy food/Nutrition (Food insecurity=1)	18	7.1%
Healthy behaviors (Tobacco=3, Exercise=2, Stress=1)	17	6.7%
Care for children	13	5.1%
Infant mortality	5	2.0%

PRIORITIES OF HEALTH DEPARTMENTS SERVING URBAN POPULATIONS

Most urban residents live in Hamilton and Montgomery Counties. The top 4 priorities (among 21 mentions) from the health departments serving those two counties are listed below. Substance abuse was #1, with a three-way tie for 2nd place among Mental health, Chronic disease, and Maternal & child health/Infant mortality.

TABLE 40. URBAN: HEALTH DEPARTMENTS SERVING LARGEST URBAN POPULATIONS

Priorities of Health Departments Serving Cities in Hamilton and Montgomery Counties

Priority	# Mentions	% Mentions
Substance abuse	4	19.0%
Mental health	3	14.3%
Chronic disease	3	14.3%
Maternal & child health/Infant mortality	3	14.3%

Eleven health departments served 9 counties with cities. They provided 41 priority topics. The top 4 priorities are identical to the table above. Here are the top mentions from the big cities and some smaller ones:

TABLE 41. URBAN: HEALTH DEPARTMENT PRIORITIES

Priorities of Health Departments Serving Nine Counties with Cities

Priority	# Mentions	% Mentions
Substance abuse	7	17.1%
Mental health	6	14.6%
Chronic disease	5	12.2%
Maternal & child health/Infant mortality	5	12.2%
Obesity	4	9.8%
Healthy behaviors	3	7.3%
Health education/Promotion	2	4.9%

UNMET NEEDS

The majority of responses are represented by these five issues that are not addressed enough. These topics totaled 61% mentions by consumers, 66% of mentions by agencies, and 63% of mentions by health departments.

TABLE 42. URBAN: UNMET NEEDS

Top Five Unmet Needs

Consumer	Agency	Health Department
Substance abuse (17%)	Access to care/services (19%)	Social Determinants of Health, (15%)
Mental health (12%)	Social Determinants of Health (15%)	Substance abuse (15%)
Access to care/services (11%)	Healthy behaviors (11%)	Access to care/services (13%)
Healthy behaviors (11%)	Mental health (11%)	Mental health (12%)
Social Determinants of Health, especially Housing (11%)	Substance abuse, esp. Addiction (10%)	Healthy behaviors (7%)

ISSUES HANDLED WELL

Three topics accounted for most of the mentions by consumers, agencies, and health departments: Substance abuse, Access to care/services; and Chronic disease. Bear in mind, that many consumers applauded the community initiatives aimed at reducing opioid overdoses but recognized that more would need to be done. These three topics comprised 46% of mentions by consumers, 43% of mentions by agencies, and 52% of mentions by health departments. See below.

TABLE 43. URBAN: ISSUES HANDLED WELL

Top Three Issues Handled Well

Consumer	Agency	Health Department
Chronic disease (19%)	Substance abuse (17%)	Substance abuse (29%)
Substance abuse (15%)	Access to care/services (13%)	Access to care (14%)
Access to care/services (12%)	Chronic disease (12%)	Chronic disease (9%)

IMMIGRANT HEALTH

The biggest difference between the Latino residents and the refugees from conflict in Rwanda was, for many of them, their legal status. Refugees are eligible for Medicaid, while undocumented Latinos do not have insurance. With both the Latino and Rwanda refugee respondents, the concerns about drugs and violence were connected directly to the safety of their children at school and in the lower-income neighborhoods where they live.

Latino Residents

Focus Groups

Five Latino people attended a meeting in Dayton, and they all mentioned obesity as a priority. Other concerns were: healthy behaviors, low-paying jobs, and education for parents.

Surveys

Here are the comments from 74 clients of Santa Maria Community Services and TriHealth. They lived in Butler and Hamilton Counties.

TABLE 44. URBAN: LATINO PRIORITIES

Survey Responses from Latino Residents

Priorities	# Mentions	% Mentions
Access to Care	29	37.7%
Lack of medical insurance	9	11.7%
Care for children	7	9.1%
Substance abuse	6	7.8%
Health education/Promotion	6	7.8%
Violence	3	3.9%
Social Determinants of Health	3	3.9%
Chronic Disease, esp. Diabetes	2	2.6%
Prenatal Care	2	2.6%
Prostitution	2	2.6%
Transportation	2	2.6%

Refugees from Rwanda

These results emerged from a natural consensus. What began as one-on-one survey administration became a quasi focus group. As the community health worker asked questions, the interviewees started to compare notes. When a group discovered an answer that resonated, then they all gave that answer when it was their turn to complete the survey. As stated before, the refugees were very concerned about the conditions where they lived and the risks faced by their children. They lived in Butler and Hamilton Counties.

TABLE 45. URBAN: PRIORITIES OF REFUGEES FROM RWANDA

Survey Responses from Refugees from Rwanda

Priorities	# Mentions	% Mentions
Substance Abuse	27	45.0%
Violence	22	36.7%
Environmental Health	6	10.0%
Healthy food/nutrition	3	5.0%

LGBTQ+ FOCUS GROUPS

Three meetings occurred in Dayton and one in Cincinnati. A total of 28 people attended. Here are the priorities that were mentioned more than once:

- Culturally competent care/providers: 19
- Suicide: 7
- Safe places/programs/services for trans youth: 6
- Insurance: 5
- Mental health (not including suicide): 5
- Access to care/services: 4Healthy foods/Nutrition: 4
- Birth certificates with incorrect gender: 3
- Substance abuse: 3
- Violence toward trans people: 3
- Health education/Promotion: 2
- Sexually transmitted diseases, including HIV: 2
- Social/emotional health: 2

AIR QUALITY: OZONE LEVEL

This measure reflects adverse conditions for eight counties, including but not limited to the most populous. An increase in ozone level is not exclusively an urban concern, but the table is placed here because it is not region-wide and there are several urban counties on the list. Of most concern are the counties where there was an increase in the number of poor air quality days. Even one day is not acceptable. See below.

TABLE 46. AIR QUALITY: OZONE LEVEL

Number of Days Exceeding National Ambient Air Quality Standard (maximum 8-hour average ozone concentration)

County	2015	2016
Boone Co., KY	1	0
Campbell Co., KY	5	3
Butler Co., OH	3	11
Clark Co., OH	4	6
Clermont Co., OH	3	5
Clinton Co., OH	3	4
Fayette Co., OH	3	1
Greene Co., OH	4	1
Hamilton Co., OH	5	12
Miami Co., OH	2	3
Montgomery Co., OH	2	6
Preble Co., OH	1	1
Warren Co., OH	4	9

There are so many environmental allergies in this community. I never knew people had so many sinus allergies until I moved to this area..

- Green County resident

CAUSE OF DEATH FOR METROPOLITAN COUNTIES

One of the report options with CDC Wonder is a filter for what the CDC calls 'large central metro counties.' The definition is:

"Counties in a Metropolitan Statistical Area (MSA) of 1 million population that:

- 1) contain the entire population of the largest principal city of the MSA, or
- 2) are completely contained within the largest principal city of the MSA, or
- 3) contain at least 250,000 residents of any principal city in the MSA."

Metropolitan counties are home to 809,099 residents or 24% of the region's total population of 3,399,267 (per CDC Wonder for 2016).

TABLE 47. 2016 CAUSES OF DEATH IN METROPOLITAN COUNTIES

Metropolitan Counties – Underlying Causes of Death in 2016			
Cause	# of Deaths	Age-adjusted Rate per 100,000	
Bronchus or lung, unspecified – Malignant neoplasms	427	44.6	
Atherosclerotic heart disease	415	41.3	
Unspecified dementia	380	37.8	
Alzheimer's disease, unspecified	301	29.4	
Chronic obstructive pulmonary disease, unspecified	272	28.0	
Accidental poisoning by and exposure to narcotics and psychodysleptics (hallucinogens), not elsewhere classified	249	32.0	
Acute myocardial infarction, unspecified	216	22.3	
Congestive heart failure	204	20.5	
Stroke, not specified as hemorrhage or infarction	172	17.0	
Septicemia, unspecified	131	13.8	
Colon, unspecified – Malignant neoplasms	123	13.1	
Pneumonia, unspecified	122	12.5	
Breast, unspecified – Malignant neoplasms	121	12.9	
Hypertensive heart disease without (congestive) heart failure	108	11.5	
Pancreas, unspecified – Malignant neoplasms	106	11.0	
Cardiac arrest, unspecified	104	10.8	
Chronic kidney disease, stage 5	99	10.3	
Atherosclerotic cardiovascular disease, so described	90	9.5	
Heart failure, unspecified	84	8.5	
Malignant neoplasm of prostate	81	8.4	

500 CITIES PROJECT: LOCAL DATA FOR BETTER HEALTH

The CDC's National Center for Chronic Disease Prevention and Health Promotion has gathered and shared data from 500 cities. Below is a table showing how Cincinnati and Dayton fare compared to the United States for a variety of health measures.

TABLE 48. 500 CITIES: CINCINNATI & DAYTON

500 Cities Project: Local Data for Better Health			
Comparison of Cincinnati and Dayton to United States			
(age-adjusted prevalence %) Measure	United States	Cincinnati	Dayton
HEALTH OUTCOMES			
High cholesterol among adults aged >= 18 years who have been screened in the past 5 years (2015)	31.1	32.9	34.0
High blood pressure among adults aged >= 18 years (2015)	29.4	36.5	41.7
Arthritis among adults aged >= 18 years (2015)	22.5	25.8	30.6
All teeth lost among adults aged >= 65 years (2014)	15.4	22.3	27.5
Mental health not good for >= 14 days among adults aged >= 18 years (2015)	11.6	13.8	16.6
Physical health not good for >=14 days among adults aged >= 18 years (2015)	11.5	14.7	17.7
Diagnosed diabetes among adults aged >= 18 years (2015)	9.3	13.7	15.8
Current asthma among adults aged >= 18 years (2015)	8.7	10.9	11.6
Cancer (excluding skin cancer) among adults aged >= 18 years (2015)	6.0	5.9	6.0
Chronic obstructive pulmonary disease among adults aged >= 18 years (2015)	5.7	8.5	10.5
Coronary heart disease among adults aged >= 18 years (2015)	5.6	7.0	8.4
Stroke among adults aged >= 18 years (2015)	2.8	4.3	5.1
Chronic kidney disease among adults aged >= 18 years (2015)	2.5	3.3	3.7
PREVENTION			
Pap smear use among adult women aged 21-65 years (2014)	81.1	78.3	74.8
Mammography use among women aged 50-74 years (2014)	75.5	74.6	73.4
Cholesterol screening among adults aged >= 18 years (2015)	75.2	73.3	70.2
Visits to doctor for routine checkup within the past year among adults aged >= 18 years (2015)	68.6	74.4	73.8
Visits to dentist or dental clinic among adults aged >= 18 years (2014)	64.1	58.1	48.5
Fecal occult blood test, sigmoidoscopy, or colonoscopy among adults aged 50-75 years (2014)	64.0	61.1	57.2
Taking medicine for high blood pressure control among adults aged >= 18 years with high blood pressure (2015)	57.7	67.7	67.8

500 Cities Project, continued						
Measure	United States	Cincinnati	Dayton			
UNHEALTHY BEHAVIORS						
Sleeping less than 7 hours among adults aged >= 18 years (2014)	35.1	38.9	45.7			
Obesity among adults aged >= 18 years (2015)	28.7	35.6	39.7			
No leisure-time physical activity among adults aged >= 18 years (2015)	25.5	29.6	35.5			
Binge drinking among adults aged >= 18 years (2015)	17.2	16.5	13.5			
Current smoking among adults aged >= 18 years (2015)	17.1	23.1	27.5			

CITY OF CINCINNATI PROFILE

The Cincinnati Health Department contributed the following tables, charts and narrative to illustrate the health issues and priorities for the residents they serve in the City of Cincinnati.

Overview

The City of Cincinnati has a vibrant and diverse population, with strong healthcare, educational, and business institutions. It is the largest city in the region and is comprised of 52 distinct neighborhoods. As of 2016, there were 298,011 residents, of which 50.7% were Caucasian and 43.1% African American,³⁷ a racial distribution that differs from the surrounding areas in Hamilton County. Age, education and income distributions also differ between the City and the rest of the county. Nearly 45% of Cincinnati children live in poverty, compared to just over a quarter in the entire county. These and other social and economic factors affect the health status of the residents (for example, see Figure 23). For this reason, a Cincinnati-specific profile is included to identify unique Cincinnati needs and challenges.

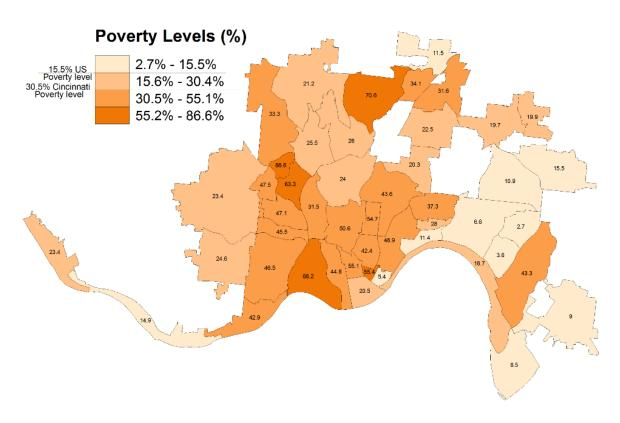


FIGURE 23. FAMILY POVERTY LEVELS (%) IN CINCINNATI, 2011-201538

The regional collaborative Community Health Improvement Plan, called the Generation Health (Gen-H) initiative, has identified the following priorities to address: healthy behaviors, especially those related to preventing chronic diseases and promoting good mental health; delivery of quality health care; and

³⁷ Source: 2012-2016 American Community Survey 5-Year Estimates

³⁸ Source: 2011-2015 American Community Survey 5-Year Estimates

sustainable financial infrastructure. As part of the CHNA process, the Cincinnati Health Department (CHD) held community meetings to determine which major health issues face our community; mental health was ranked as the top priority (Table 49 below). Additionally, a survey distributed to agencies and consumers found that their top health priority was substance abuse (Table 50).

Access to healthcare issues includes lack of insurance coverage. As shown in the Cincinnati snapshot on the next page, 14.4% of the Cincinnati population does not have health insurance. To increase access to care, the CHD, the Cincinnati Health Network, WinMed and Crossroad operate federally qualified health centers. The City of Cincinnati Primary Care (CCPC) health centers operated by the CHD serve over 40,000 people, approximately 13% of the city's population. CCPC offers dental and vision services in addition to primary care. Moreover, CCPC health centers have added Medication-assisted treatment (MAT) services to help address the need for substance abuse treatment providers.

A focus on child health has motivated many institutions to expand services in creative ways. For instance, Cincinnati Children's Hospital Medical Center has a large number of clinic locations and works with community residents and stakeholders to address social determinants of health such as housing environments. The CHD contracts with the Cincinnati Public School District contracts to provide comprehensive public health nursing services in the schools, and also provides 11 school-based health centers at which children can receive primary care. The services of the CHD's School and Adolescent Health Program contribute to high rates of compliance for mandated vaccinations in students in the Cincinnati Public Schools (91.6% for the 2017-2018 school year).

Priority Issues for the City of Cincinnati

Community partner meetings were held 6/4, 6/14, and 7/11/18 for the City of Cincinnati. Forty-six individuals from agencies serving the City of Cincinnati attended the meetings. Each individual was given three dots to choose their top three priorities based on topics when asked, "Given the health issues facing the community, which ones would be your top priorities?"

TABLE 49. (CITY OF (CINCINNATI	PARTNER A		MEETING F	RIORITIES
--------------------	-----------	------------	-----------	--	-----------	-----------

Priority	# Votes	% Votes
Mental Health	17	37%
Healthy Foods/ Nutrition	13	28%
Social Determinants of Health	10	22%
Poverty	7	15%
Substance Abuse	6	13%
Housing	6	13%

Surveys were distributed to agencies who serve the City of Cincinnati community, their consumers, and Cincinnati community members, including Latino and Rwandan refugees. The surveys were completed between 4/11/18 and 8/27/18. The most common responses are to answer the question "Given the health issues facing the community, which ones would be your top priorities?" There were 193 responses to the survey.

TABLE 50. CITY OF CINCINNATI RESIDENTS, CONSUMER AND AGENCY PRIORITIES

Priority	# Mentions	% Participants
Substance Abuse	65	34%
Violence	27	14%
Access to Medical and Dental Care	15	8%
Mental Health	13	7%
Access to Healthy Foods	12	6%

Environmental Exposure

Given the older housing stock in the city, many Cincinnati children are exposed to lead paint. The overall prevalence of elevated blood lead levels (EBLL) $\geq 5 \,\mu \text{g/dL}$ in Cincinnati children is 3.8%, compared to the Ohio (2.8%). Additionally, some neighborhoods have a dramatically higher percentage of children with EBLL (Figure 25). The effects of lead poisoning are irreversible and may be severe, including mental retardation, increased risk of developing disruptive behavioral issues, and lower lifelong earning potential.³⁹ As shown in Figure 25, neighborhoods greatly affected by lead exposure also have greater family poverty levels.

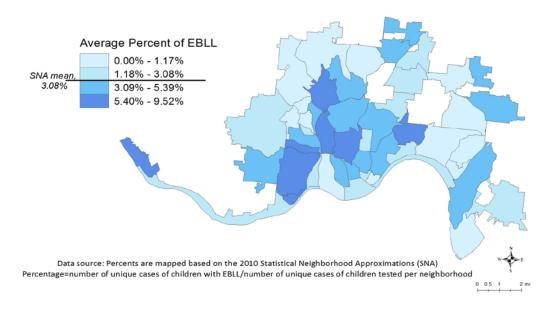


FIGURE 24. ELEVATED BLOOD LEAD LEVEL (>= 5 ug/dL) IN CHILDREN AGED < 6 YEARS, BY NEIGHBORHOOD IN CINCINNATI, $2013-2017^{40}$

TABLE 51. URBAN: CINCINNATI VS. HAMILTON COUNTY

³⁹ Lanphear, B. P., Dietrich, K., Auinger, P., & Cox, C. (2000). Cognitive deficits associated with blood lead concentrations <10 microg/dL in US children and adolescents. *Public health reports (Washington, D.C.: 1974), 115*(6), 521-9.

⁴⁰ Source: Ohio Department of Health Healthy Homes and Lead Poisoning Prevention Program

City of Cincinnati Health Snapshot					
Measure/Indicator	City of Cincinnati	Hamilton County	State	U.S.	
Health Outcomes					
Cancer mortality, Breast (rate per 100,000)*	17.5	24.4	22.2	20.2	
Cancer mortality, Lung (rate per 100,000)*	59.3		48.2	39.4	
Cancer mortality, Overall (rate per 100,000)*	204.1	179.1	174.3	157.1	
Cancer mortality, Colon & Rectum (rate per 100,000)*	18.5		15.5	14.0	
Child mortality (rate per 100,000 1-17 yrs.)*	35.3	23.7	20.1	19.9	
Chronic Lower Respiratory Disease (CLRD) deaths age 65 and up (rate per 100,000)*	315.8	271.8	316.1	270.9	
Diabetes (%)##	13.7	12.1	11.1	10.7	
Heart Disease Deaths (rate per 100,000)*	205.4	174.1	188.4	167	
Infant Mortality (rate per 1,000 live births)*	11.0		7.2	5.9	
Injury Deaths (rate per 100,000)*	65.2		61.2	45.3	
Low birthweight (%)*	11.9		8.5	8.2	
Preterm Birth (%)*	11.0	t	10.3	9.6	
Stroke Deaths (rate per 100,00)*	62.1	49.3	40.6	37.5	
Health Behaviors					
Adult Obesity (%)##	35.6	29.1	30.6	29.2	
Adult Smoking (%) ##	23.1	22.9	22.0	16.5	
Adults with high blood pressure (% Yes)##	36.5	1	33.9	32.0	
Alcohol-impaired driving deaths (%)	U	38.0	34.0	30.0	
Chlamydia incidence (rate per 100,000) [@]	2273.7	858.1	521.6	497.3	
Gonorrhea incidence (%) [@]	950.3	355.5	176.8	145.8	
HIV prevalence (rate per 100,000)	U	369.1	199.5	305.2	
Homicide (rate per 100,000)*	19.0	9.8	5.9	5.5	
Motor vehicle crash deaths (rate per 100,000)*	8.8	7.1	10.3	11.5	
Physical inactivity (%)##	29.6	24.5	26.4	25.2	
Substance Abuse/Mental Health					
Depression (%)	U	18.5	18.5	17.1	
Drug poisoning deaths (rate per 100,000)*	41.8	35.5	26.2	14.6	
Fentanyl & related drug OD deaths (rate per 100,000)*	16.1	15.0	9.0	2.6	
Heroin poisoning overdose deaths (rate per 100,000)	24.9	21.4	10.9	3.5	
Prescription opioid overdose deaths (rate per 100,000)	9.1	7.4	5.9	4.0	
Suicide (rate per 100,000)*	12.8	12.6	13.3	13.0	
Access to Care	1200.1	1200.1	1//01		
Dentists (patient:provider ratio)^	1389:1	1380:1	1660:1	U	
Mammography screening (%)	U	67.5	68.4	65.5	
Mental health providers (patient:provider ratio)^	414:1	415:1	636:1	501:1	
Primary care physicians (patient:provider ratio)^	952:1	920:1	1310:1	11.0	
Uninsured (%)#	14.4	7.9	7.6	11.8	
Socio-Economic/Demographic Children in poverty (%)*	11 4	26.1	77 1	21.2	
Hispanic (%)	44.6	26.1	22.1	21.2	
	3.2	2.9	3.5	17.3	
African American (%) [#] Population that is 65 and older (%) [#]	42.8 11.6	25.7 14.2	12.1 23.0	12.3 22.3	

Pop.: 298,011

Top Causes of Death

Heart Disease Cancer Injury Stroke

Homicide Deaths

Rate is higher than Hamilton County, OH, and US rates

STIs

Higher rates of chlamydia and gonorrhea than Hamilton County, OH, and US rates

Drug ODs

Death rates are higher than Hamilton County, OH, and US for drug poisoning, heroin &

% Uninsured Residents

Higher than Hamilton County,

Children

Higher infant and child mortalityrates and higher percentage of children living in poverty than Hamilton County, OH and US

City of Cincinnati Data Sources: *Ohio Department of Health, Vital Statistics, 2012-2016; *Ohio Department of Health, STD Surv eillance Program, 2016; *2012-2016 American Community Survey 5-Year Estimates; **500 Cities Data Project; *Otata USA: Cincinnati, OH. U = Unavailable.

Key Indicators of Health: Cincinnati Snapshot

The snapshot shows how the health of Cincinnati residents compares to that of residents of Hamilton County, the state of Ohio, and the United States, as a whole. See Table 51 on the previous page.

Causes of Mortality

While the Snapshot (Table 51) compared the health of residents of the City of Cincinnati to those of Hamilton County as a whole, this section explores the relative importance of different causes to mortality within the City.

For Cincinnati residents as a whole, heart disease and cancer are top two causes of death (Table 52). Drug overdose is a major contributor to unintentional injury, making it the third most common cause of death (see also the *Opioid Epidemic* section, below).

TABLE 52. LEADING CAUSE OF DEATH FOR THE CITY OF CINCINNATI, 2012-2016⁴¹

	Leading Cause of Death	Mortality Rate (per 100,000)
	All Cause	995.6
1	Diseases of the heart	205.8
2	Malignant neoplasms (Cancer)	204.1
3	Accidents (unintentional injuries)	65.2
4	Cerebrovascular diseases	62.1
5	Chronic lower respiratory diseases	46.9
6	Diabetes Mellitus	33.9
7	Alzheimer's disease	29.2
8	Nephritis, nephrotic syndrome and nephrosis	24.4
9	Influenza and pneumonia	19.6
10	Assault (Homicide)	18.9

Table 53, below, shows the relative contribution of the different types of cancer to Cincinnati mortality.

⁴¹ Source: Ohio Department of Health, Vital Statistics; Cincinnati Health Department, Vital Records and Statistics, 2012-2016.

TABLE 53. LEADING CAUSE OF CANCER DEATH FOR THE CITY OF CINCINNATI⁴²

	Cancer Type	Mortality Rate (per 100,000)
	All Cancer	204.1
1	Lung and Bronchus	59.3
2	Colon and Rectum	18.5
3	Breast (F)	17.5
4	Pancreas	13.3
5	Prostate	9.5
6	Kidney	4.9
7	Corpus Uteri	4.0
8	Oral Pharynx	3.1
9	Cervix Uteri	1.0

As seen in Tables 54 and 55, there are large disparities in the mortality rates by gender and race. As shown, men more burdened by heart disease and cancer while women are more burdened by stroke (Table 54). Caucasians have higher mortality rates than African Americans for all three of these causes, while African Americans have higher mortality rates due to causes such as homicide (Table 55).

Cincinnati children are more likely to die before their first birthday than children in the rest of the county, state or the U.S., with an infant mortality rate of 11.0 per 1,000 live births in Cincinnati. Contributing factors to infant mortality include low birthweight, preterm birth, and unsafe sleeping conditions. Many institutions and residents have joined together to address this problem and have created Cradle Cincinnati as a collaborative effort to reduce infant mortality.

While the City closely tracks the nation in terms of the leading causes of death, mortality rates are often higher in Cincinnati than in Hamilton County, Ohio and the United States, and homicide is within the top 10 causes in Cincinnati.

130

⁴² Source: Ohio Department of Health, Vital Statistics; Cincinnati Health Department, Vital Records and Statistics, 2012-2016.

Table 54. Leading Cause of Death by Gender for the City of Cincinnati 43

	Gender	Leading Cause of Death	Mortality Rate (per 100,000)
1	Malignant neoplasms		199.3
2		Diseases of the heart	196.5
3		Cerebrovascular diseases	70.1
4		Chronic lower respiratory diseases	51.9
5	Female	Accidents (unintentional injuries)	44.9
6		Alzheimer's disease	42.2
7		Diabetes mellitus	32.7
8		Nephritis, nephrotic syndrome and nephrosis	24.1
9		Influenza and pneumonia	21.5
10		Septicemia	17.7
1		Disease of the heart	215.7
2		Malignant neoplasms	209.4
3		Accidents (unintentional injuries)	86.8
4		Cerebrovascular diseases	53.7
5	Male	Chronic lower respiratory diseases	41.5
6		Diabetes mellitus	35.3
7		Assault (homicide)	33.3
8		Nephritis, nephrotic syndrome and nephrosis	24.7
9		Intentional self-harm (suicide)	19.7
10		Influenza and pneumonia	17.7

_

⁴³ Source: Ohio Department of Health, Vital Statistics; Cincinnati Health Department, Vital Records and Statistics, 2012-2016.

TABLE 55. LEADING CAUSE OF DEATH BY RACE FOR THE CITY OF CINCINNATI⁴⁴

	Race	Leading Cause of Death	Mortality Rate (per 100,000)
1		Malignant neoplasms	209.7
2		Diseases of the heart	188.5
3		Cerebrovascular diseases	57.9
4		Accidents (unintentional injuries)	43.4
5	African American	Diabetes mellitus	40.6
6		Assault (homicide)	36.3
7		Nephritis, nephrotic syndrome and nephrosis	33.8
8		Chronic lower respiratory diseases	
9		Certain conditions originating in the perinatal period	18.3
10		Septicemia	16.6
1		Disease of the heart	247.5
2		Malignant neoplasms	225
3		Accidents (unintentional injuries)	94.4
4		Cerebrovascular diseases	74.2
5	Caucasian	Chronic lower respiratory diseases	67.7
6		Alzheimer's disease	47.4
7		Diabetes mellitus	31.1
8		Influenza and pneumonia	27.3
9		Nephritis, nephrotic syndrome and nephrosis	18.6
10		Intentional self-harm (suicide)	18.3

Opioid Epidemic

Cincinnatians die in greater numbers from opioids and other drug-related causes than Hamilton County residents and are more likely to die from homicide (see Profile above). The City of Cincinnati bears a disproportionate burden of drug-overdose related costs—people buy drugs in the City, overdose in the City (personnel costs of police and fire department response) and are often treated in the City even if they are not residents. This economic burden on Cincinnati diverts funds that could be used to address other challenges. Figure 25 shows the type of opioid overdoses between 2007 and 2017, with synthetic narcotics being a greater cause of overdose deaths in more neighborhoods in 2017 compared to such deaths in 2007. Table 56 shows the growing count of drug overdose deaths from 2012 to 2016 with drug overdoses by heroin and synthetic opioids rapidly increasing over time. Exposure to violence, especially in childhood, is highly stressful and can lead to poor physical health as well as mental health challenges.

⁴⁴ Source: Ohio Department of Health, Vital Statistics; Cincinnati Health Department, Vital Records and Statistics, 2012-2016.

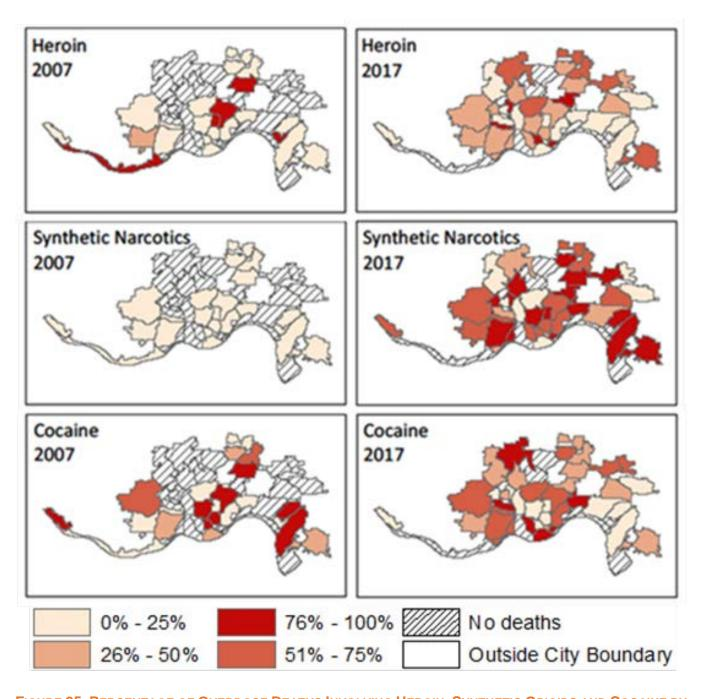


Figure 25. Percentage of Overdose Deaths Involving Heroin, Synthetic Opioids and Cocaine by Neighborhood, 2007 and 2017 45

⁴⁵ Source: Ohio Department of Health, Vital Statistics; Cincinnati Health Department, Vital Records and Statistics, 2012-2016.

TABLE 56. TOTAL OVERDOSE DEATHS BY DRUG POISONING FOR THE CITY OF CINCINNATI⁴⁶

Drug Categories	2012	2013	2014	2015	2016	Total
Total Drug Overdose Deaths	65	94	108	166	148	581
Poisoning by Heroin	36	66	54	103	91	350
Poisoning by Natural or Semisynthetic Opioids*	14	13	24	27	26	104
Poisoning by Methadone**	3	4	3	9	4	23
Poisoning by Synthetic Opioids other than Methadone***	1	8	39	96	83	227
Poisoning by Unspecified Opioids	2	2	2	8	5	19

Notes:

Some deaths involved more than one type of opioid. These deaths were included in the counts for each category. Therefore, categories presented are not mutually exclusive.

⁴⁶ Source: Ohio Department of Health, Vital Statistics; Cincinnati Health Department, Vital Records and Statistics, 2012-2016.

^{*}Natural opioids include morphine and codeine, and semisynthetic opioids include drugs such as oxycodone, hydrocodone, hydromorphone, and oxymorphone.

^{**}Methadone is a synthetic opioid.

^{***}Synthetic opioids other than methadone, include drugs such as tramadol and fentanyl.

Chapter 7. Community Profiles

For each county, or group of counties, the community profile includes results from the community meeting, consumer surveys, agency surveys, health department responses, Snapshot of secondary data, and the CNI maps with ZIP Code scores.

Trend arrows represent a trend going in the 'wrong' direction, so its meaning depends on the measure. For example, an up arrow for adult obesity means that the percentage of obese adults is continuing to rise. An up arrow for mammography screening is a good thing; it means that more women are being screened for breast cancer. A hyphen (-) means there is no discernible trend. An asterisk (*) means the measure is worse than the benchmark.

State departments of health will suppress numbers in a small community to avoid disclosing a patient's identity inadvertently. A 'U' means that the data was suppressed, was not available, or was not deemed reliable for comparison. This could be due to jurisdictions applying different standards or methods of measurement.

The population charts provide a quick reference for such valuable information as fewer working age adults (18-64), an increasing or dwindling elderly population (65+), or an increasing population of children (0-17), compared to national trends. This information might indicate where resources or future efforts might be directed.

DEARBORN/OHIO/SWITZERLAND COUNTIES

Dearborn County is the largest of the three counties and contains the City of Lawrenceburg. Ohio County is the least populous county in Indiana. Ohio and Switzerland Counties are both considered 100% rural. Switzerland County has one ZIP Code that has a CNI score of 3.4, indicating health disparities may exist. Injury deaths in all three counties are at or above the Indiana and U.S. averages. All three counties have far fewer mental health providers than the Indiana and U.S. ratios.



Dot Voting in Lawrenceburg, IN

Population Charts

The following are population charts for Dearborn, Ohio and Switzerland County from years 2012-2016.

FIGURE 26. DEARBORN COUNTY POPULATION

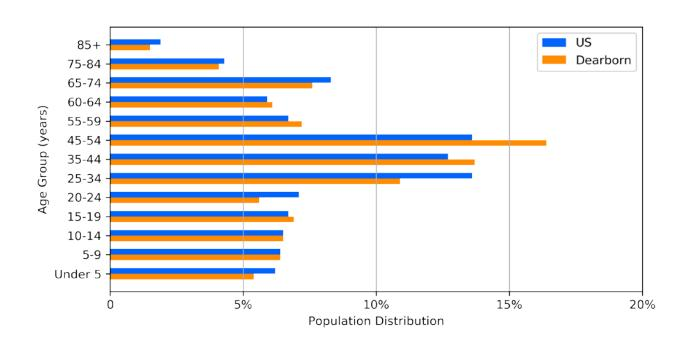


FIGURE 27. OHIO COUNTY POPULATION

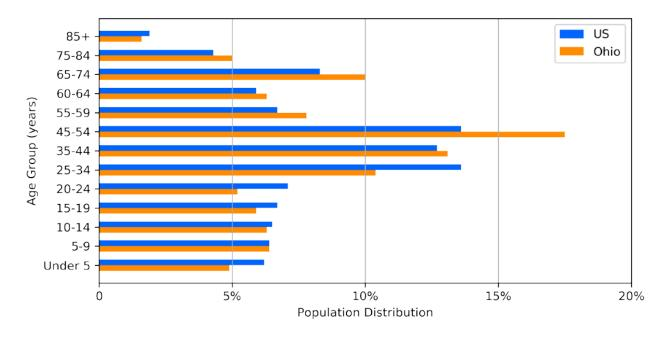
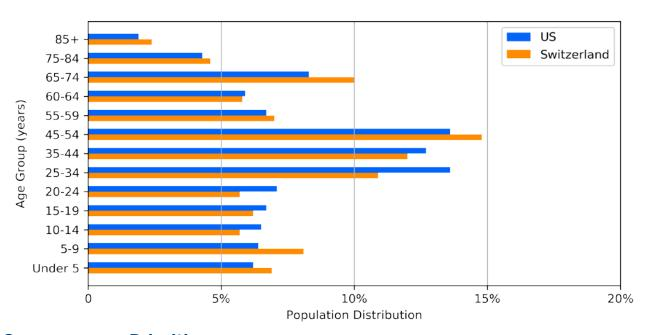


FIGURE 28. SWITZERLAND POPULATION



Consensus on Priorities

Substance abuse and addiction were mentioned as a top priority across all surveys and by the three Health Departments. Healthy behaviors, including being responsible for one's health and smoking, were mentioned as priorities in the community meetings. Mental health was consistently mentioned, with

emphasis on childhood trauma at the community meeting. Care for children and family/parenting education was mentioned consistently.

Top Causes of Death

Death data for Franklin and Union Counties were suppressed and/or unreliable due to small numbers. The top causes of death in Dearborn/Ohio/Switzerland Counties for 2016 were, in descending order:

- Dementia
- Acute Myocardial Infarction (AMI), or heart attack
- Lung Cancer

Priorities from Community Meeting on May 23, 2018

Thirty-six people contributed votes to identify a total of twelve priorities. Below are the topics receiving at least 5% of votes.

TABLE 57. DEARBORN/OHIO/SWITZERLAND COUNTIES: MEETING PRIORITIES

Priority	# Votes	% Votes
Healthy behaviors (Be responsible, 11 and Smoking, 4)	22	21%
Substance abuse	19	18.1%
Mental health (Childhood trauma, 3)	17	16.2%
Access (Transportation, 8)	14	13.3%
Parenting/Family	12	11.4%

Survey Responses

Below are the most frequent responses from individual consumers, living in Dearborn/Ohio/Switzerland Counties, who completed a survey between 6/19/18 and 8/3/18. Six people participated. Respondents all answered the question, "Given the health issues facing the community, which ones would be your top priorities?" They mentioned 23 health and/or health-related issues of particular concern to them. The following table contains the issues that received more than 5% of all mentions.

TABLE 58. DEARBORN/OHIO/SWITZERLAND COUNTIES: CONSUMER PRIORITIES

Priority	# Mentions	% Mentions
Substance abuse	5	21.7%
Chronic disease	4	17.4%
Healthy behaviors	4	17.4%
Care for children	4	17.4%

Five organizations serving County residents, especially vulnerable populations, responded with their priorities. The priorities that received more than 5% of mentions are listed below.

TABLE 59. DEARBORN/OHIO/SWITZERLAND COUNTIES: AGENCY PRIORITIES

Priority	# Mentions	% Mentions
Substance abuse	4	33%
Violence	2	17%
Infant mortality	2	17%

Responses from Health Departments

A team of nurse health educators and public health nurses from Dearborn County, a public health nurse from Ohio County Health Department, and a health administrator from Switzerland County Health Department provided the priorities listed below:

TABLE 60. DEARBORN/OHIO/SWITZERLAND COUNTIES: HEALTH DEPARTMENT PRIORITIES

Health Department	Priority 1	Priority 2	Priority 3
Dearborn	Addiction (Substance abuse)	Recovery housing	Mental health
Ohio	Addiction (Substance abuse)	Parenting/Family	Care for children
Switzerland	Addiction (Substance abuse)	Obesity	



State benefits pay about \$11/hour. Local jobs pay \$9/hour.



- Dearborn/Ohio/Switzerland County resident

Measure/Indicator Health Outcomes ancer mortality, Breast (rate per 100,000) ancer mortality, Lung (rate per 100,000) ancer mortality, Overall (rate per 100,000) hild Mortality (rate per 100,000, 1-17 yrs.) iabetes (%) eart Disease Deaths (rate per 100,000) ifant Mortality (rate per 1,000 live births) ijury Deaths (rate per 100,000) bw birthweight (%) oor physical health days (last 30 days) oor mental health days (last 30 days) troke Deaths (rate per 100,000) Health Behaviors ccess to exercise opportunities (%) dult Obesity (%)	17.4 49.5 186.6 30.0 12.0 63.2 6.0 79.0 8.0 3.5 3.8 48.5	Trend	21.8 55.1 182.2 59.8 11.0 182.3 7.0 70.0 8.0 3.9 4.3 39.1	21.2 39.4 157.1 50.0 10.7 167 5.9 45.3 8.0 3.9 3.7 37.5	Top Causes of Death Heart Attack Heart Disease Lung Cancer Injury Deaths Rate increasing and > IN and US
ancer mortality, Breast (rate per 100,000) ancer mortality, Lung (rate per 100,000) ancer mortality, Overall (rate per 100,000) hild Mortality (rate per 100,000, 1-17 yrs.) iabetes (%) eart Disease Deaths (rate per 100,000) fant Mortality (rate per 1,000 live births) ijury Deaths (rate per 100,000) ow birthweight (%) oor physical health days (last 30 days) oor mental health days (last 30 days) troke Deaths (rate per 100,000) Health Behaviors ccess to exercise opportunities (%)	49.5 186.6 30.0 12.0 63.2 6.0 79.0 8.0 3.5 3.8 48.5	^*	55.1 182.2 59.8 11.0 182.3 7.0 70.0 8.0 3.9 4.3	39.4 157.1 50.0 10.7 167 5.9 45.3 8.0 3.9 3.7	Death Heart Attack Heart Disease Lung Cancer Injury Deaths Rate increasing
ancer mortality, Breast (rate per 100,000) ancer mortality, Lung (rate per 100,000) ancer mortality, Overall (rate per 100,000) hild Mortality (rate per 100,000, 1-17 yrs.) iabetes (%) eart Disease Deaths (rate per 100,000) fant Mortality (rate per 1,000 live births) ijury Deaths (rate per 100,000) ow birthweight (%) oor physical health days (last 30 days) oor mental health days (last 30 days) troke Deaths (rate per 100,000) Health Behaviors ccess to exercise opportunities (%)	49.5 186.6 30.0 12.0 63.2 6.0 79.0 8.0 3.5 3.8 48.5	^*	55.1 182.2 59.8 11.0 182.3 7.0 70.0 8.0 3.9 4.3	39.4 157.1 50.0 10.7 167 5.9 45.3 8.0 3.9 3.7	Death Heart Attack Heart Disease Lung Cancer Injury Deaths Rate increasing
ancer mortality, Overall (rate per 100,000) hild Mortality (rate per 100,000, 1-17 yrs.) iabetes (%) eart Disease Deaths (rate per 100,000) fant Mortality (rate per 1,000 live births) jury Deaths (rate per 100,000) ow birthweight (%) oor physical health days (last 30 days) oor mental health days (last 30 days) troke Deaths (rate per 100,000) Health Behaviors ccess to exercise opportunities (%)	186.6 30.0 12.0 63.2 6.0 79.0 8.0 3.5 3.8 48.5	^*	182.2 59.8 11.0 182.3 7.0 70.0 8.0 3.9 4.3	157.1 50.0 10.7 167 5.9 45.3 8.0 3.9 3.7	Death Heart Attack Heart Disease Lung Cancer Injury Deaths Rate increasing
ancer mortality, Overall (rate per 100,000) hild Mortality (rate per 100,000, 1-17 yrs.) iabetes (%) eart Disease Deaths (rate per 100,000) fant Mortality (rate per 1,000 live births) jury Deaths (rate per 100,000) ow birthweight (%) oor physical health days (last 30 days) oor mental health days (last 30 days) troke Deaths (rate per 100,000) Health Behaviors ccess to exercise opportunities (%)	30.0 12.0 63.2 6.0 79.0 8.0 3.5 3.8 48.5	- ^* - - - - - - - +	59.8 11.0 182.3 7.0 70.0 8.0 3.9 4.3	50.0 10.7 167 5.9 45.3 8.0 3.9 3.7	Death Heart Attack Heart Disease Lung Cancer Injury Deaths Rate increasing
iabetes (%) eart Disease Deaths (rate per 100,000) fant Mortality (rate per 1,000 live births) ijury Deaths (rate per 100,000) ow birthweight (%) oor physical health days (last 30 days) oor mental health days (last 30 days) troke Deaths (rate per 100,000) Health Behaviors ccess to exercise opportunities (%)	12.0 63.2 6.0 79.0 8.0 3.5 3.8 48.5	^* - - - - - - +	11.0 182.3 7.0 70.0 8.0 3.9 4.3	10.7 167 5.9 45.3 8.0 3.9 3.7	Heart Attack Heart Disease Lung Cancer Injury Deaths Rate increasing
eart Disease Deaths (rate per 100,000) Ifant Mortality (rate per 1,000 live births) Ijury Deaths (rate per 100,000) In Deaths (rate per 100,000)	63.2 6.0 79.0 8.0 3.5 3.8 48.5	- - - - - - +	182.3 7.0 70.0 8.0 3.9 4.3	167 5.9 45.3 8.0 3.9 3.7	Heart Disease Lung Cancer Injury Deaths Rate increasing
fant Mortality (rate per 1,000 live births) jury Deaths (rate per 100,000) ow birthweight (%) oor physical health days (last 30 days) oor mental health days (last 30 days) troke Deaths (rate per 100,000) Health Behaviors ccess to exercise opportunities (%)	6.0 79.0 8.0 3.5 3.8 48.5	- - - - - +	7.0 70.0 8.0 3.9 4.3	5.9 45.3 8.0 3.9 3.7	Lung Cancer Injury Deaths Rate increasing
ujury Deaths (rate per 100,000) ow birthweight (%) oor physical health days (last 30 days) oor mental health days (last 30 days) troke Deaths (rate per 100,000) Health Behaviors ccess to exercise opportunities (%)	79.0 8.0 3.5 3.8 48.5	- - - _*	70.0 8.0 3.9 4.3	45.3 8.0 3.9 3.7	Injury Deaths Rate increasing
ow birthweight (%) oor physical health days (last 30 days) oor mental health days (last 30 days) troke Deaths (rate per 100,000) Health Behaviors ccess to exercise opportunities (%)	8.0 3.5 3.8 48.5	- - - _*	8.0 3.9 4.3	8.0 3.9 3.7	Rate increasing
oor physical health days (last 30 days) oor mental health days (last 30 days) troke Deaths (rate per 100,000) Health Behaviors ccess to exercise opportunities (%)	3.5 3.8 48.5	- ↓*	3.9 4.3	3.9 3.7	Rate increasing
oor mental health days (last 30 days) troke Deaths (rate per 100,000) Health Behaviors ccess to exercise opportunities (%)	3.8 48.5 70.0	- ↓*	4.3	3.7	Rate increasing
troke Deaths (rate per 100,000) Health Behaviors ccess to exercise opportunities (%)	70.0	↓*			Rate increasing
Health Behaviors ccess to exercise opportunities (%)	70.0	•	39.1	37.5	
ccess to exercise opportunities (%)					
ccess to exercise opportunities (%)					
			77.0	83.0	
	50.0	↑ *	32.0	29.2	
dult Smoking (%)	18.0	_	21.0	16.5	Obesity
lcohol-impaired driving deaths (%)	37.0	*	22.0	30.0	Rate increasing and > IN & US; Physical inactivity rate > IN & US
hlamydia incidence (rate per 100,000)	216.0	→	438.0	497.3	
IV prevalence (rate per 100,000)	38.0	<u> </u>	196.0	305.2	
lotor vehicle crash deaths (rate per 100,000)	13.0	*	12.0	11.5	
hysical inactivity (%)	28.0	*	27.0	23.0	
Substance Abuse/Mental Health	\				
	19.0	_	19.0	16.6	
xcessive drinking (%) rug overdose mortality rate (per 100,000)	18.0	-	20.0	17.0	STIs
uicide (rate per 100,000)	16.4	<u>-</u> ^*	14.3	13.4	
	10.4		14.5	13.4	Chlamydia incidence & HIV
Access to Clinical Care					prevalence rates
entists (ratio)	6170:1	*	1852:1	1480:1	increasing
ammography screening (%)	66.0	-	62.1	72.7	
ental health providers (ratio)	840:01:00	*	701:1	470:1	
rimary care physicians (ratio)	1980:01:00	<u> </u>	1505:1	1320:1	
ninsured (%)	9.0	 	11.0	11.0	Daw late
Socio-Economic/Demographic					Populaton Age 65 and older
hildren in poverty (%)	18.2	\downarrow	20.0	20.0	
ispanic (%)	1.3		6.8	17.8	increasing
frican American (%)	0.6		9.3	12.4	Age 18 and unde
opulation that is 65 and older (%)	16.2	*	14.9	16	decreasing
opulation below 18 years of age (%)	22.9	<u></u>	23.8	22.3	
ource data range: 2014-2017					
= higher than state and national averages					

Community Need Index
A high CNI score (3.4 to 5.0) is an indicator for socioeconomic variation, barriers to care, and an increased need for health care services. None of the County's Zip Codes exceed a 2.6 score.

*	21.8 55.1 182.2 59.8 11.0 182.3 7.0 70.0 8.0 3.9 4.3 39.1	21.2 39.4 157.1 50.0 10.0 167.0 5.9 65.0 8.0 3.7 3.8 37.5	Cancer Deat Lung cancer ar overall rate > II and US Adult Obesit Rate increasing and > IN and U
**	55.1 182.2 59.8 11.0 182.3 7.0 70.0 8.0 3.9 4.3 39.1	39.4 157.1 50.0 10.0 167.0 5.9 65.0 8.0 3.7 3.8 37.5	Lung cancer ar overall rate > II and US Adult Obesit
**	55.1 182.2 59.8 11.0 182.3 7.0 70.0 8.0 3.9 4.3 39.1	39.4 157.1 50.0 10.0 167.0 5.9 65.0 8.0 3.7 3.8 37.5	Lung cancer ar overall rate > II and US Adult Obesit
**	55.1 182.2 59.8 11.0 182.3 7.0 70.0 8.0 3.9 4.3 39.1	39.4 157.1 50.0 10.0 167.0 5.9 65.0 8.0 3.7 3.8 37.5	Lung cancer ar overall rate > II and US Adult Obesit
**	182.2 59.8 11.0 182.3 7.0 70.0 8.0 3.9 4.3 39.1	157.1 50.0 10.0 167.0 5.9 65.0 8.0 3.7 3.8 37.5	Lung cancer ar overall rate > II and US Adult Obesit
- * - -	59.8 11.0 182.3 7.0 70.0 8.0 3.9 4.3 39.1	50.0 10.0 167.0 5.9 65.0 8.0 3.7 3.8 37.5	overall rate > II and US Adult Obesit Rate increasing
- * - -	11.0 182.3 7.0 70.0 8.0 3.9 4.3 39.1	10.0 167.0 5.9 65.0 8.0 3.7 3.8 37.5	Adult Obesit
*	182.3 7.0 70.0 8.0 3.9 4.3 39.1	167.0 5.9 65.0 8.0 3.7 3.8 37.5	Adult Obesit
-	7.0 70.0 8.0 3.9 4.3 39.1	5.9 65.0 8.0 3.7 3.8 37.5	Rate increasing
-	70.0 8.0 3.9 4.3 39.1	65.0 8.0 3.7 3.8 37.5	Rate increasing
-	8.0 3.9 4.3 39.1	8.0 3.7 3.8 37.5	Rate increasing
-	3.9 4.3 39.1 77.0	3.7 3.8 37.5	Rate increasing
-	4.3 39.1 77.0	3.8 37.5 83.0	Rate increasing
-	39.1 77.0	37.5 83.0	Rate increasing
	77.0	83.0	
			and > IN and U
<u></u>			
	32.0	וו עלי	
1	21.0	17.0	
<u> </u>	22.0	29.0	
→	438.0	478.8	Alcohol-
	196.0	305.2	impaired
	12.0	11.5	Driving Deat
.l.*	27.0	23.0	Rate ↓ but > IN
	27.0	23.0	and US
			aa
-	19.0	18.0	
-	20.0	17.0	
*	14.3	13.0	
			Injury Death
*	1852:1	1480:1	Rate increasin
*	62.1	72.7	and > IN and U
*	701:1	470:1	
*	1505:1	1320:1	
\downarrow	11.0	11.0	
			Mental Heal
ı	20.0	20.0	
+			Few mental hea
			providers;
			Suicide rate > I
^	23.8	22.8	and US rates
	↓ ↓ ↑ -	↓ 11.0 ↓ 20.0 6.8 9.3 ↑ 14.9	↓ 11.0 11.0 ↓ 20.0 20.0 6.8 17.8 9.3 12.4 ↑ 14.9 15.2 - 23.8 22.8

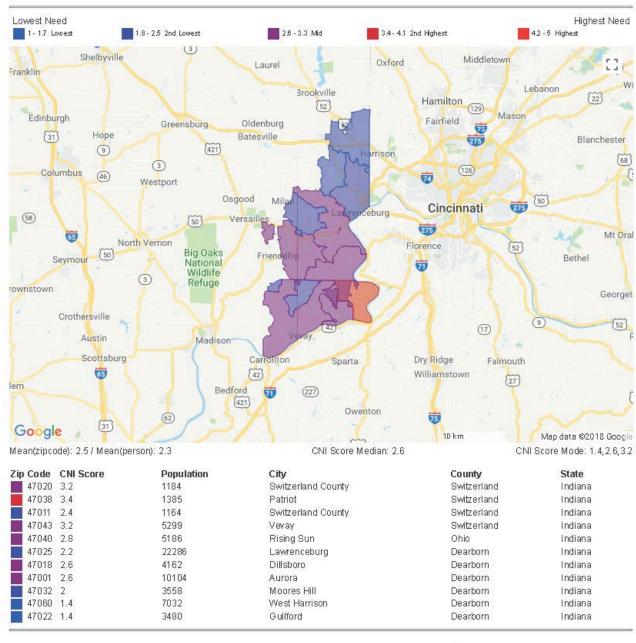
Community Need Index
A high CNI score (3.4 to 5.0) is an indicator for socioeconomic variation, barriers to care, and an increased need for health care services. None of the County's Zip Codes exceed a 2.8 score.

Switzerland County Health Snapshot					Pop.: 10,613
Measure/Indicator	County	Trend	State	U.S.	
Health Outcomes					
Cancer mortality, Breast (rate per 100,000)	17.5	-	21.8	21.2	Cancer
Cancer mortality, Lung (rate per 100,000)	80.0	*	56.3	46	
Cancer mortality, Overall (rate per 100,000)	210	↓*	182.2	157.1	Lung cancer and
Child Mortality (rate per 100,000, 1-17 yrs.))	93.5	*	59.8	50.0	overall rate > than
Diabetes (%)	12.0	↑ *	11.0	10.0	IN and US
nfant Mortality (rate per 1,000 live births)	U		7.0	5.9	
njury Deaths (rate per 100,000)	88.0	<u></u>	70.0	65.0	
Low birthweight (%)	8.0	<u> </u>	8.0	8.0	Injury Deaths
Poor physical health days (last 30 days)	4.5	*	3.9	3.7	Increasing and >
Poor mental health days (last 30 days)	4.4	↑ *	4.3	3.8	IN and US rate
Stroke Deaths (rate per 100,000)	18.2	-	39.1	37.5	in and us rate
Health Behaviors					
Access to exercise opportunities (%)	56.0	1	77.0	83.0	
Adult Obesity (%)	30.0	-	32.0	28.0	Drug
Adult Smoking (%)	24.0	*	21.0	17.0	Poisoning Deaths
Alcohol impaired driving deaths (%)	14.0	.l.	22.0	29.0	
Chlamydia incidence (rate per 100,000)	21.0	-	438.0	478.8	Higher than IN and
HIV prevalence (rate per 100,000)	139.0	1	196.0	362.0	US rates
Motor vehicle crash deaths (rate per 100,000)	20.0	*	12.0	11.0	
Physical inactivity (%)	28.0	↓*	27.0	23.0	
Substance Abuse/Mental Health					Smoking
Excessive Drinking (%)	16.0	-	19.0	18.0	_
Drug Poisoning deaths (rate per 100,000)	25.9	<u>-</u> ↑*	20.0	17.0	Higher than IN and
Suicide (rate per 100,000)	U	I	14.3	13.0	US rates
	0		14.5	13.0	
Access to Clinical Care	F2/0.1	.*	1050.1	1400.1	Mammography
Dentists (ratio) Mammography screening (%)	5260:1 46.0	<u>↓</u> *	1852:1 62.1	1480:1 63.0	Screening
Mental health providers (ratio)	2630:1	<u>↓</u> *	701:1	470:1	
Primary care physicians (ratio)	10,424:1	*	1505:1	1320:1	Lower than state &
Uninsured (%)	13.0	↓*	11.0	11.0	national rate
Socio-Economic/Demographic		·			
Children in poverty (%)	28.0	↓*	19.0	20.0	Children
Hispanic (%)	2.2	*	6.8	17.8	Mortality and poverty rates are
African American (%)	0.3		9.3	12.4	
Population that is 65 and older (%)	16.9	1	14.9	15.2	
Population below 18 years of age (%)	24.9	-*	23.8	22.8	both > IN & US
Source data range: 2014-2017					
U = Unavailable, unreliable, or suppressed due to small number	S.				
* = higher than state and national averages					

Community Need Index

A high CNI score (3.4 to 5.0) is an indicator for socioeconomic variation, barriers to care, and an increased need for health care services. One of the County's ZIP codes has a 3.4 score.





© 2018 Dignity Health



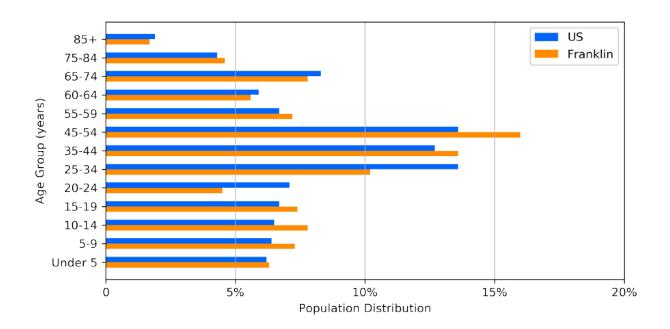
FRANKLIN/UNION COUNTIES

Union County is 100% rural. Ratios of primary care and mental health providers are significantly worse than Indiana and U.S. averages. The adult smoking rate in Union is lower than the Indiana average and decreasing. Union County has one ZIP Code that a CNI score of 3.4, indicating the likelihood of health disparities. Alcohol-impaired driving deaths and injury death rates in Franklin County are higher than Indiana averages. Rates of children living in poverty are lower than the U.S. and Indiana rates and decreasing.

Population Charts

The following are population charts for Franklin and Union County from years 2012-2016.

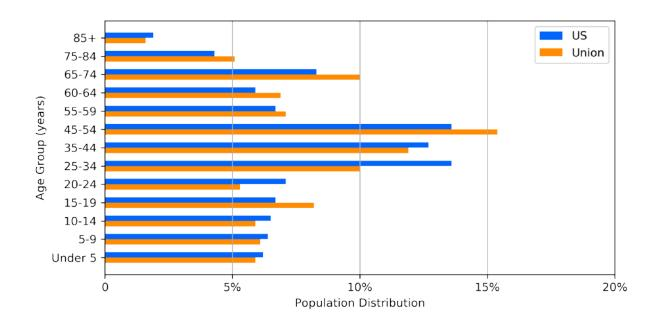
FIGURE 29. FRANKLIN COUNTY POPULATION



I overhear citizens being cruel to each other often.

- Union County resident

FIGURE 30. UNION COUNTY POPULATION



Consensus on Priorities

Substance abuse is a major health issue in this area of Indiana and was mentioned in all surveys. Opioids, and addiction specifically, were mentioned as top priorities in the Substance abuse category. In Franklin, access issues around lack of transportation were mentioned. In Union County, Chronic disease and Mental health are top priorities of the Health Department. The need for Health education/Promotion was mentioned as the top priority in the community meeting. Agencies serving both counties mentioned violence as a priority.

Top Causes of Death

The top causes of death for 2016 were, in descending order:

- Chronic Obstructive Pulmonary Disease (COPD)
- Heart disease
- Acute Myocardial Infarction (AMI), or heart attack

Priorities from Community Meetings on April 10, 2018 and April 26, 2018

Three people from Franklin County and six people from Union County contributed votes to identify a total of nine priorities. Below are the topics receiving at least 5% of votes.

TABLE 61. FRANKLIN/UNION COUNTIES: MEETING PRIORITIES

Franklin County Priorities	# Votes	% Votes
Substance abuse (Opioids,2)	3	25.0%
Access (Transportation, 3)	3	25.0%
Mental health	2	16.7%

Union County Priorities	# Votes	% Votes
Health Education/Promotion	4	33.3%
Substance abuse (Opioids, 2)	3	25.0%

Survey Responses

Below are the most frequent responses from individual consumers, living in Franklin and Union Counties, who completed a survey between 6/19/18 and 8/3/18. Five people participated. Respondents all answered the question, "Given the health issues facing the community, which ones would be your top priorities?" They mentioned four health and/or health-related issues of particular concern to them. The following tables contain the issues reported.

TABLE 62. FRANKLIN/UNION COUNTIES: CONSUMER PRIORITIES

Priority	# Votes	% Votes
Substance abuse (Opioids, 1)	2	50%
Healthy behaviors	2	50%

Three organizations serving County residents, especially vulnerable populations, responded with their priorities. The priorities are listed below.

TABLE 63. FRANKLIN/UNION COUNTIES: AGENCY PRIORITIES

Priority	# Votes	% Votes
Substance abuse (Addiction, 1)	2	66%
Violence	1	33%

Responses from Health Departments

Staff from both the Franklin and Union County Health Departments responded. The priorities are listed below.

TABLE 64. FRANKLIN/UNION COUNTIES: HEALTH DEPARTMENT PRIORITIES

Health Department	Priority 1	Priority 2
Franklin	Addiction (Substance abuse)	
Union	Chronic disease	Mental health

The Internet and the health department are the only [resources].

-Union County consumer

Franklin County Health Snapshot				Pop.: 22,715	
Measure/Indicator	County	Trend	State	U.S.	
Health Outcomes					
Cancer mortality, Lung (rate per 100,000)	47.7	l	55.1	39.4	•••••
Cancer mortality, Overall (rate per 100,000)	179.9	<u> </u>	182.2	157.1	Top Causes of
Diabetes (%)	11	_	11	10	Death
Heart Disease Deaths (rate per 100,000)	158.7	-	182.3	167	Heart Disease
Injury Deaths (rate per 100,000)	71	↑*	70	45.3	Cancer
Poor physical health days (last 30 days)	3.7	-	3.9	3.9	Cancer
Poor mental health days (last 30 days)	4.1	-	4.3	3.7	
Stroke Deaths (rate per 100,000)	43.6	, *	39.1	37.5	
Health Behaviors			•••••		Alcohol-
	20		20	29.2	impaired
Adult Obesity (%) Adult Smoking (%)	30 19	1	32 21	16.5	Driving
Alcohol-impaired driving deaths (%)	38	- 1*	22	30	Deaths
Chlamydia incidence (rate per 100,000)	135.2	_	438	497.3	Rate >IN and US
Excessive drinking (%)	18	-	19	16.6	rates but
Motor vehicle crash deaths (rate per 100,000)	20	*	12	11.5	
Physical inactivity (%)	27	-	27	25.2	decreasing
Substance Abuse/Mental Health					
Drug overdose mortality rate (per 100,000)	26		20	17	Drug
	14.8	↑* _*		13.4	
Suicide (rate per 100,000)	14.8	-	14.3	13.4	Poisoning
			•••••		Deaths
Access to Clinical Care					Rate increasing
Dentists (ratio)	1620:1	\downarrow	1852:1	1480:1	but still below the
Mental health providers (ratio)	3250:1	↓*	701:1	470:1	IN & US rates
Primary care physicians (ratio)	1270:1	\downarrow	1505:1	1320:1	
Uninsured (%)	11	\	11	11	
Socio-Economic/Demographic					Mental Health
Children in poverty (%)	14		20	20	Suicide rate > US
African American (%)	0.3	+	9.3	12.4	•
Population that is 65 and older (%)	16.8	↑ *	14.9	16	and IN averages
Population below 18 years of age (%)	23.9	<u> </u> *	23.8	22.3	Few mental health
		*			providers
Source data range: 2014-2017					
*=higher than state and national averages					

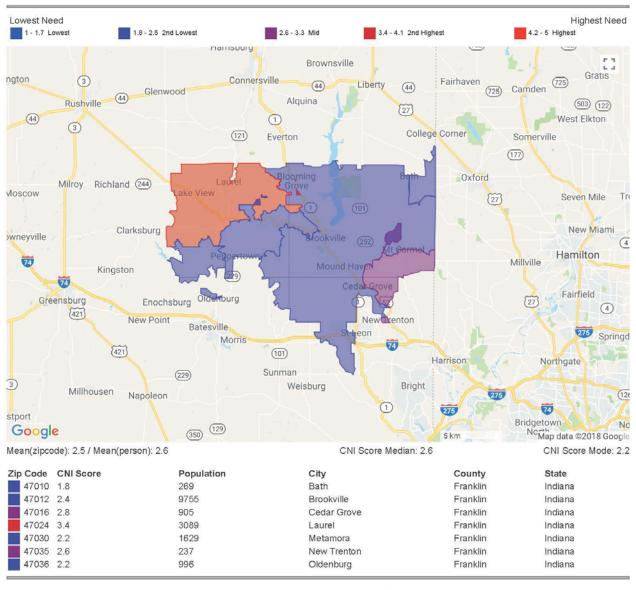
Community Need Index

A high CNI score (3.4 to 5.0) is an indicator for socioeconomic variation, barriers to care, and an increased need for health care services.

None of the County's Zip Codes exceeded a 2.6 score.

3/27/2018 CNI







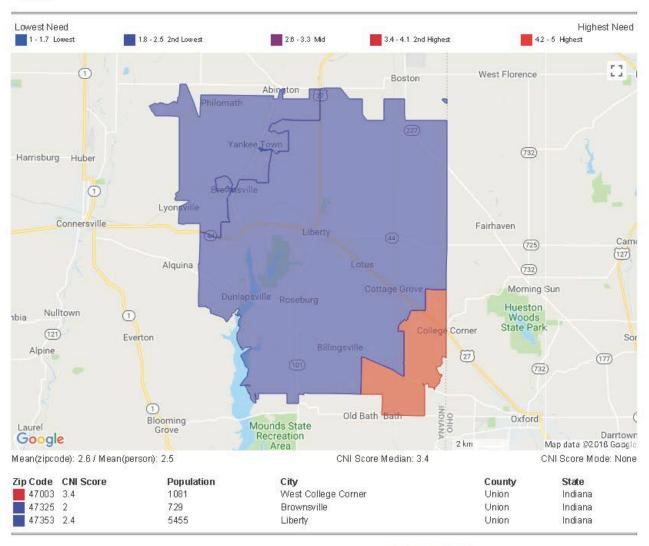
Union County Health Snapshot					Pop.: 7,516
Measure/Indicator	County	Trend	State	U.S.	
Health Outcomes					
Cancer mortality, Breast (rate per 100,000)	37.4	^*	11.9	20.2	
Cancer mortality, Lung (rate per 100,000)	40.2		53.3	39.4	Lung Cancer
Cancer mortality, Overall (rate per 100,000)	169.9		180.4	157.1	Mortality
Diabetes (%)	14	<u>*</u>	11	10	
Injury Deaths (rate per 100,000)	69	<u> </u>	70	65	More than 20%
Low birthweight (%)	6	<u> </u>	8	8	lower than IN rate
Poor physical health days (last 30 days)	3.8	<u> </u>	3.9	3.7	
Poor mental health days (last 30 days)	4	<u> </u>	4.3	3.8	
Health Behaviors					
Adult Obesity (%)	31	ı	32	28	Mammography
Adult Smoking (%)	17	*	21	17	Screening
Alcohol-impaired driving deaths (%)	0	.l.	22	29	Nearly 20% lower
Excessive drinking (%)	17		19	18	than national rate
HIV prevalence (rate per 100,000)	U	1	196	362	•
Motor vehicle crash deaths (rate per 100,000)	19	<u></u> *	12	11	
Physical inactivity (%)	36	<u></u>	27	23	
Substance Abuse/Mental Heal	th				Ages 65+
Drug overdose mortality rate (per 100,000)	U	1	20	17	Nearly 20% higher
Access to Clinical Care					than national rate
Dentists (ratio)	U	_	1852:1	1480:1	
Mammography screening (%)	50	*	62.1	63	
Mental health providers (ratio)	7250:1	*	701:1	470:1	
Primary care physicians (ratio)	3590:1	↑*	1505:1	1320:1	Physical
Uninsured (%)	11	Ţ	11	11	Inactivity Rate
Socio-Economic/Demographi	С				Over 40% higher than national rate
Children in poverty (%)	20		19	20	
African American (%)	0.7		9.3	12.4	
Population that is 65 and older (%)	18.5	^ *	14.9	15.2	
Population below 18 years of age (%)	21.3	<u></u>	23.8	22.8	
Source Data: 2014-2017					
U = Unavailable, unreliable, or suppressed due to small num	nbers.				

Community Need Index

A high CNI score (3.4 to 5.0) is an indicator for socioeconomic variation, barriers to care, and an increased need for health care services. One of the County's ZIP Codes has a 3.4 score.

3/25/2018 CNI







NORTHERN KENTUCKY COUNTIES: BOONE/CAMPBELL/KENTON

Boone, Campbell, and Kenton Counties are located in Northern Kentucky, across the Ohio River from Cincinnati. Many residents live in these Kentucky counties and work in Cincinnati or vice versa. The urban cities of Covington and Newport are both located here, but there are rural areas in both Boone and Campbell Counties. The Northern Kentucky Independent District Health Department serves all three counties. Cancer rates in Boone County have been decreasing, however cancer is still among the top causes of death in each county. Substance abuse issues in Kentucky continue to receive national attention. As injection drug use rises, HIV prevalence rates continue to increase. Diabetes death rates are above average and increasing in Boone and Kenton Counties. As smoking rates remain stagnant or decrease, the rate of lung cancer follows the trend. Two Campbell County ZIP Codes have a CNI score of 3.4 or higher, indicating the likelihood of health disparities.

I don't know the difference between premium, co-pay, and deductible.

-Campbell County consumer

Population Charts

The following are population charts for Boone, Campbell, and Kenton from years 2012-2016.

FIGURE 31. BOONE COUNTY POPULATION

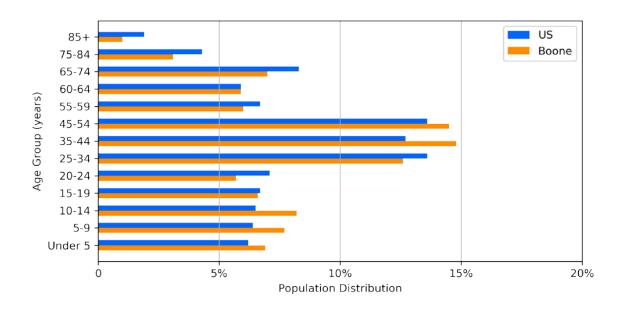


FIGURE 32. CAMPBELL COUNTY POPULATION

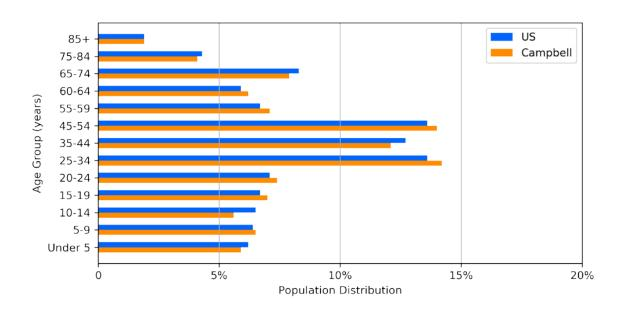
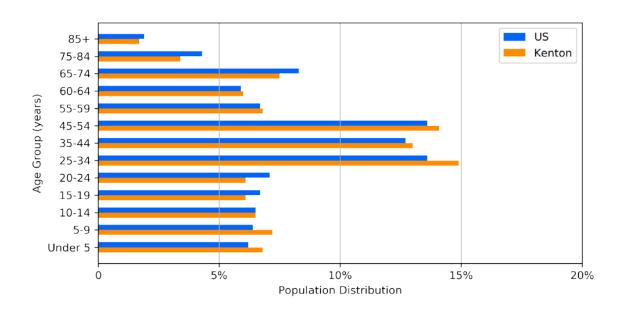


FIGURE 33. KENTON COUNTY POPULATION



Consensus on Priorities

There is compelling consensus in Northern Kentucky on multiple issues. Mental health was mentioned by all 4 primary sources as the top priority. Substance abuse was the #1 or #2 priority at community meetings and in consumer and agency surveys. Healthy behaviors were priorities for the health department, in the community meetings, and in the consumer surveys. Chronic disease and Access to care were in the top 3 for consumers and agencies.

Top Causes of Death

The top causes of death in this area for Boone, Campbell, and Kenton in 2016 are listed below. Dementia, heart disease, and lung cancer were among the top three causes of death in all three counties. COPD appeared in the top five causes of death for each county. Accidental drug poisoning was the 4th cause of death in Kenton County. AMI, or heart attack, was the 5th cause of death in Kenton County.

TABLE 65. NORTHERN KENTUCKY: CAUSES OF DEATH

Cause of Death (in descending order)					
Boone	Campbell	Kenton			
Lung cancer	Dementia	Lung cancer			
Heart disease	Lung cancer	Dementia			
Dementia	Heart disease	Heart disease			
Alzheimer's disease	Accidental drug poisoning	COPD			
COPD	COPD	AMI			

Priorities from Community Meeting

There were 11 attendees at meetings held in Northern Kentucky, between 4/18/18 and 5/2/18.

TABLE 66. NORTHERN KENTUCKY: MEETING PRIORITIES

Priority	County			To	otal
	Boone	Campbell	Kenton	# Votes	% Votes
Mental health	4	1	3	8	28.6%
Substance abuse	1		4	5	17.9%
Health					
education/promotion	1	3	1	5	17.9%
Healthy behaviors		2	1	3	10.7%
Diabetes	2			2	7.1%
Cost		2		2	7.1%
Parenting/family			2	2	7.1%

Survey Priorities

Below are the most common responses from individual consumers, living in Boone, Campbell, or Kenton County, who completed a survey between 6/19/18 and 8/3/18. There were 34 people who participated, and they all answered the question, "Given the health issues facing the community, which ones would be your top priorities?" They mentioned 58 health and/or health-related issues of particular concern. The following table contains the issues that received more than 5% of all mentions. Although receiving fewer mentions, Hepatitis A and C were identified as priorities in Boone County's responses.

TABLE 67. NORTHERN KENTUCKY: CONSUMER PRIORITIES

Priority	# Mentions	% Mentions
Substance abuse	14	24.1%
Chronic disease	11	19.0%
Access to care	6	10.3%
Mental health	6	10.3%
Healthy behaviors (Smoking mentioned 4 times)	5	8.6%
Obesity	4	6.9%

Twenty-three agencies serving one or more counties responded with their priorities. The following table contains the issues that received more than 5% of all mentions.

TABLE 68. NORTHERN KENTUCKY: AGENCY PRIORITIES

Priority	# Mentions	% Mentions
Chronic disease	4	22%
Substance abuse	3	17%
Access to care	2	11%
Infant mortality	2	11%
Mental health	2	11%
Social determinants of health	2	11%

Response from Health Department

The Northern Kentucky Independent District Health Department priorities include Boone, Campbell, Kenton, and Grant Counties. It is important to note that Grant County was NOT included in the CHNA's area. The following are its health priorities:

- Access to safe places to exercise
- Access to healthy foods (within all neighborhoods and accessible by bus lines)
- Mental health



-Campbell County consumer

Boone County Health Snapshot					Pop.:128,53
Measure/Indicator	County	Trend	State	U.S.	
Health Outcomes					
Cancer mortality, Breast (rate per 100,000)	21.3	.I.	21.6	20.2	
Cancer mortality, Prostate (rate per 100,000)	18.5	Ţ	19.4	19.1	Top Causes of
Cancer mortality, Lung (rate per 100,000)	57.2	Ţ	67.3	39.4	Death
Cancer mortality, Overall (rate per 100,000)	175.3	Ţ	197.8	157.1	Lung Cancer
Chronic Lower Respiratory Disease (CLRD) deaths age 65 and	1	·			O .
up (rate per 100,000)	277.7	_	U	270.9	Diabetes
Diabetes Deaths (rate per 100,000)	31.9	↑*	28.4	21.2	Injury Deaths
Diabetes (%)	12.0	<u>†</u>	13.0	10.7	
Heart Disease Deaths (rate per 100,000)	137.7		203.0	167.0	
Infant Mortality (rate per 1,000 live births)	5.0	_	7.0	5.9	
Injury Deaths (rate per 100,000)	66.0	1	88.0	45.3	
Low birthweight (%)	7.0		9.0	8.2	STDs
Premature Age Adjusted Mortality (rate per 100,000)	320.0	_	467.0	341.0	HIV Prevelance
Poor physical health days (last 30 days)	3.8	1	4.8	3.9	18% increase over
Poor mental health days (last 30 days)	3.8	<u> </u>	4.8	3.7	2 years
		·			2 years
Health Behaviors Adult Obesity (%)	33.0	_	34.0	29.2	
Adult Smoking (%)	17.0		24.0	16.5	
Alcohol-impaired driving deaths (%)	23.0		28.0	30.0	Montal Health
Chlamydia incidence (rate per 100,000)	324.3	_	395.0	497.3	Mental Health
Excessive drinking (%)	18.0	^ *	16.0	16.6	Excessive Drinking
HIV prevalence (rate per 100,000)	101.0		180.0	305.2	above state rate
Motor vehicle crash deaths (rate per 100,000)	8.0		17.0	11.5	
Physical inactivity (%)	24.0	_	28.0	25.2	Heroin Poisoning
Try Sloar in a cavity (70)	20		20.0	20.2	Overdose Deaths
Substance Abuse/Mental Health					above national rate
Drug overdose mortality rate (per 100,000)	34.0	↑*	28.0	17.0	
Heroin poisoning overdose deaths (rate per 100,000)	10.1	1	22.9	3.5	
Suicide (rate per 100,000)	14.4	_	16.8	13.4	
Access to Clinical Care					Diabetes
Dentists (ratio)	1510:1	Ţ	1561:1	1480:1	% and deaths are
Mammography screening (%)	70.0		58.9	72.7	increasing
Mental health providers (ratio)	1110:1	1*	525:1	470:1	g
Primary care physicians (ratio)	1500:1	\downarrow	1507:1	1320:1	
Socio-Economic/Demographic					
Children in poverty (%)	10.0	Ţ	24.0	21.2	
Population that is 65 and older (%)	12.0	*	15.6	16.0	
Population below 18 years of age (%)	26.9	↓*	22.8	22.3	
Source data range: 2014-2017					
U = Unavailable, unreliable, or suppressed due to small number	S.				
* = Higher than state and national rate					
J					

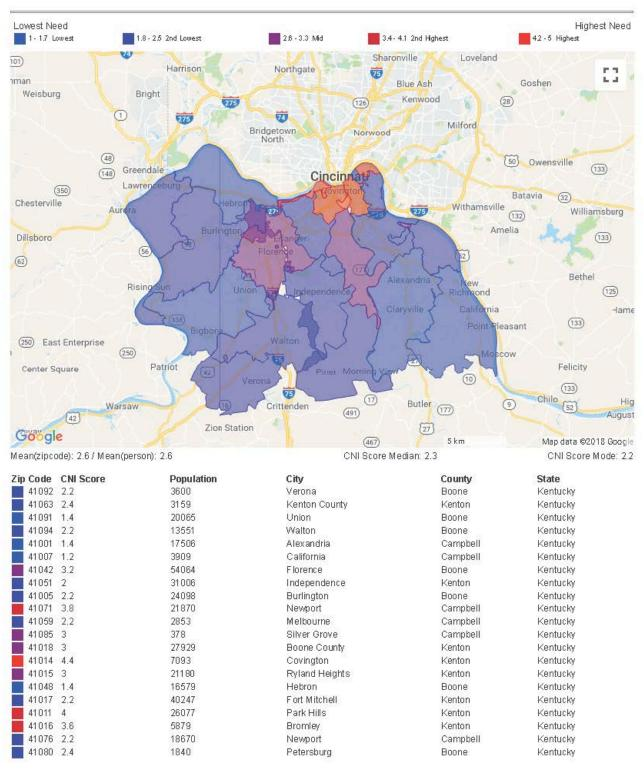
Community Need Index
A high CNI score (3.4 to 5.0) is an indicator for socioeconomic variation, barriers to care, and an increased need for health care services. None of the County's ZIP Codes exceed a 3.4 score.

Campbell County He	Pop.: 92,21				
Measure/Indicator	County	Trend	State	U.S.	
Health Outcomes					
Cancer mortality, Breast (rate per 100,000)	19.5	1	21.6	20.2	Ton Course
Cancer mortality, Lung (rate per 100,000)	58.1		67.3	39.4	Top Causes
Cancer mortality, Overall (rate per 100,000)	187.9	1	197.8	157.1	of Death
Chronic Lower Respiratory Disease (CLRD) deaths age 65 and	70111				
up (rate per 100,000)	277.7	_	U	270.9	Cancer
Diabetes (%)	11.0	_	13.0	10.7	Diabetes
Diabetes (70) Diabetes Deaths (rate per 100,000)	24.9		28.4	21.2	
Heart Disease Deaths (rate per 100,000)	167.0	ı	203.0	167.0	
Infant Mortality (rate per 1,000 live births)	5.0	<u> </u>	7.0	5.9	
Injury Deaths (rate per 100,000)	97.0	\	88.0	45.3	
Low birthweight (%)	9.0	_	9.0	8.2	Injury Deaths
Premature Age Adjusted Mortality (rate per 100,000)	370.0	ı	467.0	341.0	Rate > KY & US
Poor physical health days (last 30 days)	4.1		4.8	3.9	
Poor mental health days (last 30 days)	4.1		4.8	3.7	
Stroke Deaths (rate per 100,000)	32.5	ı	40.4	37.5	
Siloke Dealis (Tale per 100,000)	32.3	↓	40.4	37.3	
Health Behaviors					STDs
Adult Obesity (%)	31.0	Ţ	34.0	29.2	3105
Adult Smoking (%)	19.0		24.0	16.5	HIV Prevalence
Alcohol-impaired driving deaths (%)	26.0	_	28.0	30.0	
Chlamydia incidence (rate per 100,000)	423.6	1	395.0	497.3	23% increase ove
Excessive drinking (%)	18.0	^ *	16.0	16.6	2 years
HIV prevalence (rate per 100,000)	145.0	<u></u>	180.0	305.2	
Motor vehicle crash deaths (rate per 100,000)	9.0		17.0	11.5	
Physical inactivity (%)	24.0	_	28.0	25.2	
Substance Abuse/Mental Health					
Drug overdose mortality (rate per 100,000)	58.0	^*	28.0	17.0	Mental Health
Heroin poisoning overdose deaths (rate per 100,000)	33.6	_*	22.9	3.5	Excessive Drinking
Suicide (rate per 100,000)	11.9	_	16.8	13.4	% and Drug
Access to Clinical Care					Overdose Mortality Rate > KY and US
	2100.1	_*	15/1.1	1400.1	Rate > KY and US
Dentists (ratio)	2190:1		1561:1	1480:1	
Mammography screening (%)	68.0		58.9	72.7	
Mental health providers (ratio)	730:1 1700:1	<u>+</u>	525:1	470:1	
Primary care physicians (ratio)	1700:1	↓ ^	1507:1	1320:1	
Socio-Economic/Demographic					
Children in poverty (%)	17.0	_	24.0	21.2	
Population that is 65 and older (%)	14.6	1	15.6	16.0	
Population below 18 years of age (%)	21.4		22.8	22.3	
Source data range: 2014-2017					
U = Unavailable, unreliable, or suppressed due to small numbers					
* = Higher than state and national rate					

Community Need IndexA high CNI score (3.4 to 5.0) is an indicator for socioeconomic variation, barriers to care, and an increased need for health care services. Two Zip Codes have a high score: 41074 has a 3.4 score and 41071 has a score of 3.8.

Measure/Indicator	County	Trend	State	U.S.	
Health Outcomes					
	22.3	1	21.6	20.2	
Cancer mortality, Breast (rate per 100,000)	63.0	<u></u>	67.3	39.4	Premature
Cancer mortality, Lung (rate per 100,000) Cancer mortality, Overall (rate per 100,000)	193.3		197.8	157.1	
Chronic Lower Respiratory Disease (CLRD) deaths age 65 and			177.0	137.1	Age Adjusted
ip (rate per 100,000)	277.7		U	270.9	Mortality
Diabetes Deaths (rate per 100,000)	40.6		28.4	21.2	Nearly 30% highe
Diabetes (%)	11.0	-	13.0	10.0	than national rate
Heart Disease Deaths (rate per 100,000)	176.4	1	203	167.0	
nfant Mortality (rate per 1,000 live births)	9.0	*	7.0	7.0	
njury Deaths (rate per 100,000)	89.0	^*	88.0	65.0	
Premature Age Adjusted Mortality (rate per 100,000)	440	<u></u>	467	340	-
oor physical health days (last 30 days)	4.0	<u> </u>	4.8	3.8	STDs
Poor mental health days (last 30 days)	4.0	$\overline{}$	4.8	3.7	Chlamydia rate
troke Deaths (rate per 100,000)	21.8	Ì	40.4	37.5	higher than KY
Health Behaviors					
Adult Obesity (%)	30.0		34.0	28.0	
dult Smoking (%)	20.0	<u> </u>	24.0	17.0	
Icohol-impaired driving deaths (%)	31.0	*	28.0	29.0	
Chlamydia incidence (rate per 100,000)	453.2	↑	395.0	478.8	Mental Health
Excessive drinking (%)	18.0	<u></u>	16.0	18.0	Drug Poisoning
HV prevalence (rate per 100,000)	182.0	<u></u>	180.0	362.0	Deaths double KY
Notor vehicle crash deaths (rate per 100,000)	9.0	-	17.0	11.0	average.
hysical inactivity (%)	22.0	\downarrow	28.0	23.0	Not enough
Substance Abuse/Mental Health					providers
Orug overdose mortality (rate per 100,000)	56.0	^*	28.0	17.0	
Heroin poisoning overdose deaths (rate per 100,000)	12.1		22.9 (2015)	3.5	
Suicide (rate per 100,000)	15.9	-	16.8	13.0	
Access to Clinical Care					Mammography
Access to Clinical Care	00404	. •	15/44	1400.1	Screening
Dentists (ratio)	2040:1	<u></u> *	1561:1	1480:1	Better than state
Mammography screening (%)	67.0	<u>_</u>	58.9	63.0	
Mental health providers (ratio)	710:1	<u></u> "	525:1	470:1	and national rates
rimary care physicians (ratio)	1250:1	-	1507:1	1320:1	
Socio-Economic/Demographic					
Children in poverty (%)	10.0	<u> </u>	24.0	20.0	
Population that is 65 and older (%)	12.0		15.6	15.2	
Population below 18 years of age (%)	24.1	<u> </u>	22.8	22.8	
ource data range: 2014-2017					
J = Unavailable, unreliable, or suppressed due to small number	S.				
= Higher than state and national rates					
	munity Ne				
A high CNI score (3.4 to 5.0) is an indicator for soci					reased need for health
care services. Three of	ne Countys A	TIP codes	exceed a 3.4	score.	





41075 2.2	15928	Fort Thomas	Campbell	Kentucky
41073 2.4	5918	Bellevue	Campbell	Kentucky
41074 3.4	5476	Dayton	Campbell	Kentucky



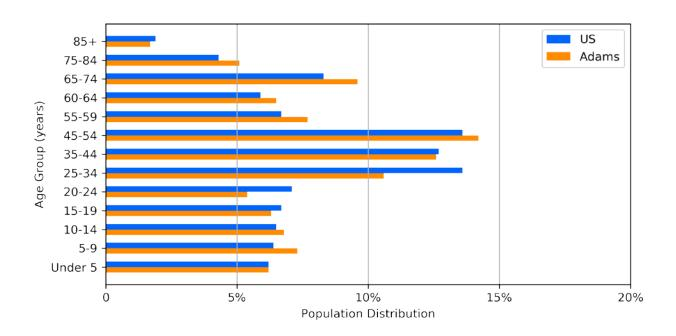
ADAMS COUNTY, OHIO

Adams is a mostly rural county that is part of Appalachia. The top causes of death are lung cancer, COPD, and heart disease. The rate of older women receiving mammograms is much higher than the Ohio and U.S. averages. The rate of obesity is lower than average and decreasing. There is a high rate of depression, and the heroin poisoning overdose death rate is nearly double the Ohio average. Access to care is challenging for residents, with the County's having limited numbers of healthcare, dental, and mental health providers. Transportation is a challenge across the County. Four of the 7 ZIP Codes in the County have elevated CNI scores, indicating the possible presence of health disparities.

Population Chart

The following is a population chart for Adams County from years 2012-2016.

FIGURE 34. ADAMS COUNTY POPULATION



Consensus on Priorities

Substance abuse is a major health issue across Ohio, and all 4 primary sources included it as their #1 or #2 priority. Substance abuse as a mental illness was discussed at length in the community meeting. Meeting attendees and the Health Department both prioritized Mental health. Access to care issues were prioritized at the meeting and in agency surveys. Access included lack of transportation, not enough providers, and general lack of access to care and/or services. Poverty ranked in 3rd place among meeting priorities.

Top Causes of Death

The top causes of death for 2016 were, in descending order:

- Lung cancer
- Chronic Obstructive Pulmonary Disease (COPD)
- Atherosclerotic heart disease
- Acute Myocardial Infarction (AMI), or heart attack

Priorities from Community Meeting on June 20, 2018

Twenty-one people contributed votes to identify a total of 9 priorities. Below are the topics receiving at least 5% of votes.

TABLE 69. ADAMS COUNTY: MEETING PRIORITIES

Priority	# Votes	% Votes
Substance abuse	16	30.2%
Mental health	11	20.8%
Poverty	9	17.0%
Access (Transportation, 5)	6	11.3%
Healthy Behaviors (Obesity, 4)	5	9.4%

Survey Responses

Below are the most frequent responses from individual consumers, living in Adams County, who completed a survey between 6/19/18 and 8/3/18. Eight people participated. Respondents all answered the question, "Given the health issues facing the community, which ones would be your top priorities?" They mentioned 11 health and/or health-related issues of particular concern to them. The following table contains the issues that received more than 5% of all mentions.

TABLE 70. ADAMS COUNTY: CONSUMER PRIORITIES

Priority	# Mentions	% Mentions
Substance abuse	4	36.4%
Obesity	3	27.3%

Twelve organizations serving County residents, especially vulnerable populations, responded with their priorities. The priorities that received more than 5% of mentions are listed below.

TABLE 71. ADAMS COUNTY: AGENCY PRIORITIES

Priority	# Mentions	% Mentions
Chronic disease	8	31%
Substance abuse	7	27%
Social Determinants of Health	4	15%
Access to care	3	12%

Response from Health Department

Staff from the Adams County Public Health provided the following health priorities for the community:

- Mental health
- Substance abuse



-Adams County resident

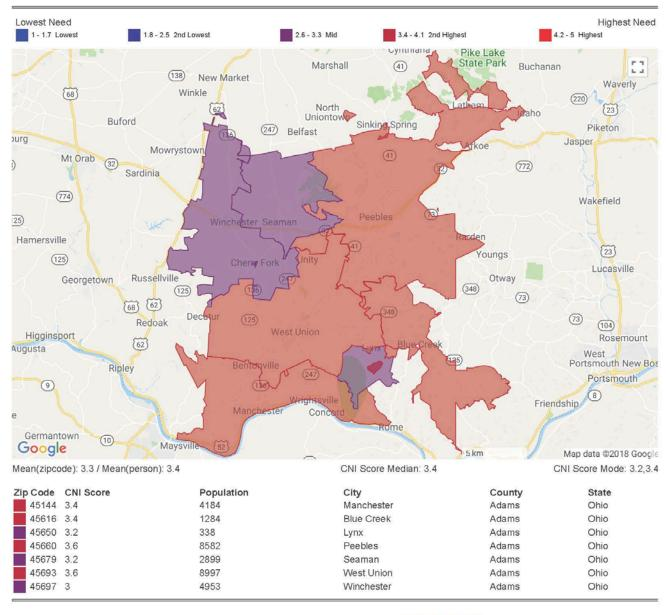
Adams County Hea	Pop.:28,11				
Measure/Indicator	County	Trend	State	U.S.	
Health Outcomes					
Cancer mortality, Colon & Rectum (rate per 100,000)	34.3	*	22.4	20.2	Top Causes of
Cancer mortality, Colon & Rectain (rate per 100,000)	70.7	1*	49.6	39.4	Death
Cancer mortality, Overall (rate per 100,000)	214.2	_ *	174.3	157.1	
Chronic Lower Respiratory Disease (CLRD) deaths age 65 and	214.2		174.5	137.1	Lung Cancer
up (rate per 100,000)	450.5	↓*	316.1	270.9	COPD
Diabetes (%)	17.5	↑*	12.0	10.0	Heart Disease
Heart Disease Deaths (rate per 100,000)	241.7	^ *	188.4	167	
nfant Mortality (rate per 1,000 live births)	10.1	<u></u>	7.0	6.0	
njury Deaths (rate per 100,000)	97.6	*	75.0	65.0	
Low birthweight (%)	10.4	<u>*</u>	9.0	8.0	
Preterm Birth (%)	12.8	*	10.3	9.6	Infant
Poor physical health days (last 30 days)	7.3	<u></u>	4.0	3.7	Mortality
Poor mental health days (last 30 days)	3.9		4.3	3.8	rate and Low
Stroke Deaths (rate per 100,000)	35.4	1	40.6	37.5	
Stoke Deaths (rate per 100,000)	33.4	+	40.0	37.3	birthweight % are
Health Behaviors					rising and
Adult Obesity (%)	24.5	1	32.0	28.0	> OH & US
Adult Smoking (%)	29.0	`	23.0	17.0	
Alcohol-impaired driving deaths (%)	26.0		34.0	29.0	
Chlamydia incidence (rate per 100,000)	221.2		489.0	478.8	
Excessive drinking (%)	17.3		19.0	18.0	
Physical inactivity (rate per 100,000)	29.0		26.0	23.0	Smoking
First scar inactivity (rate per 100,000)	29.0	—	20.0	23.0	Rising and >
Substance Abuse/Mental Health					OH & US %
Depression (%)	23.0	*	18.5	17.1	
Drug overdose mortality rate (per 100,000)	36.6	↑*	30.0	17.0	
Heroin poisoning overdose deaths (rate per 100,000)	19.6	1*	10.9	3.5	
Suicide (rate per 100,000)	15.3		13.3	13.0	Mental Health
		*			
Access to Clinical Care					Depression %
Dentists (ratio)	2790:1	*	1656:1	1480:1	& Suicide rate
Mammography screening (%)	75.7	<u>*</u> ^*	61.2	63.0	> OH & US
Mental health providers (ratio)	2002:1	*	561:1	470:1	
Primary care physicians (ratio)	2800:1	_*	1307:1	1320:1	
Socio-Economic/Demographic					Substance
- .	22.7	1*	20.0	20.0	Substance
Children in poverty (%)	32.6	↓ "	20.0	20.0	Abuse
African American (%)	0.4		12.5	12.4	Drug OD deaths
Population that is 65 and older (%)	16.4	*	16.2	15.2	rising;
Population below 18 years of age (%)	24.6	^	22.5	22.8	> OH & US
J = Unavailable, unreliable, or suppressed due to small numbers	s. Source data	range: 2014	-2017		
'=Higher than state and national rate					

Community Need Index

A high CNI score (3.4 to 5.0) is an indicator for socioeconomic variation, barriers to care, and an increased need for health care services. Two of the County's ZIP Codes exceed a 3.4 score.

CNI 4/3/18, 10:24 PM







BROWN COUNTY, OHIO

Brown County is a rural county in Appalachia. The average number of poor physical health days experienced by people living in this County are lower than the Ohio and U.S. averages. The top causes of death are lung cancer, Alzheimer's and heart disease. The adult smoking rate and lung cancer mortality rate are more than double the U.S. and Ohio rates. Access to care is challenging for residents, with the County's having limited numbers of healthcare, dental, and mental health providers. Transportation is a challenge across the County. The number of children living in poverty is higher than the U.S. and Ohio rates, but decreasing. The two ZIP Codes containing the cities of Aberdeen and Ripley have elevated CNI scores, indicating health disparities may be present.

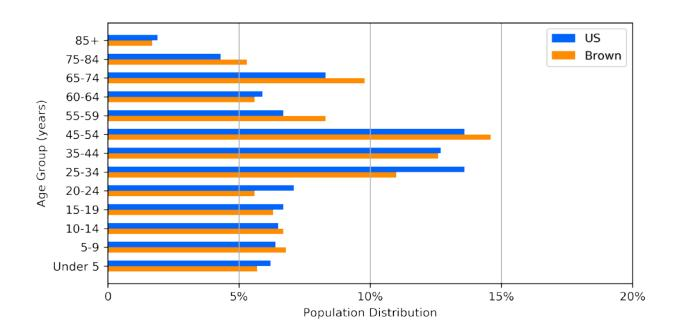
.Poverty is hidden. People who would qualify for assistance won't ask for it.

-Brown County consumer

Population Chart

The following is a population chart for Brown County from years 2012-2016.

FIGURE 35. BROWN COUNTY POPULATION



Consensus on Priorities

Substance abuse was a high priority for all 4 sources of primary data. Chronic disease was atop concern mentioned in the consumer survey, agency survey, and at community meetings. Issues prioritized at two sources included: Access to care, Social Determinants of Health (especially Poverty), Mental health, and Care for children. Poverty and "hidden poverty" was discussed in the community meeting. Many residents who qualify for public assistance do not accept it, or even admit they needed help. Access to care is a major challenge this area. Access includes lack of transportation and the low number of health and mental health providers.

Top Causes of Death

The top causes of death for 2016 were, in descending order:

- Lung cancer
- Alzheimer's disease
- Atherosclerotic heart disease

Priorities from Community Meeting on June 7, 2018

Brown County Public Health spread the word about the community meeting and attracted a group from a variety of organizations to attend the meeting at Brown County Public Library. The group spent a majority of the meeting discussing concerns around access to care since the local Brown County Hospital recently closed. In addition to talking about poverty and 'hidden poverty,' there was discussion about sub-standard rental housing in the county, with some rentals having dirt floors and no running water. The group expressed concern about the high number of children going into foster care, or living with grandparents, due to parents suffering from issues related to substance abuse. Six people contributed votes to identify a total of 5 priorities.

TABLE 72. BROWN COUNTY MEETING PRIORITIES

Priority	# Votes	% Votes
Access to care (transportation, 1)	7	46.7%
Substance abuse	3	20%
Poverty	3	20%
Chronic Disease	1	6.7%
Care for children	1	6.7%



98% of kids in foster care in Brown County are there, because their parents are using drugs.

- Brown County resident

Survey Responses

Below are the most frequent responses from individual consumers, living in Brown County, who completed a survey between 6/19/18 and 8/3/18. Thirteen people participated. Respondents all answered the question, "Given the health issues facing the community, which ones would be your top priorities?" They mentioned 27 health and/or health-related issues of particular concern to them. The following table contains the issues that received more than 5% of all mentions.

TABLE 73. BROWN COUNTY: CONSUMER PRIORITIES

Priority	# Mentions	% Mentions
Chronic disease	12	44.4%
Mental health	7	26.0%
Substance abuse	6	22.2%

Twelve organizations serving County residents, especially vulnerable populations, responded with their priorities. The priorities that received more than 5% of mentions are listed below.

TABLE 74. BROWN COUNTY: AGENCY PRIORITIES

Priority	# Mentions	% Mentions
Chronic disease	9	35%
Substance abuse	8	31%
Social Determinants of Health	4	15%
Access to care	2	8%
Mental health	2	8%

Responses from Health Department

The Brown County Health Commissioner provided its health priorities:

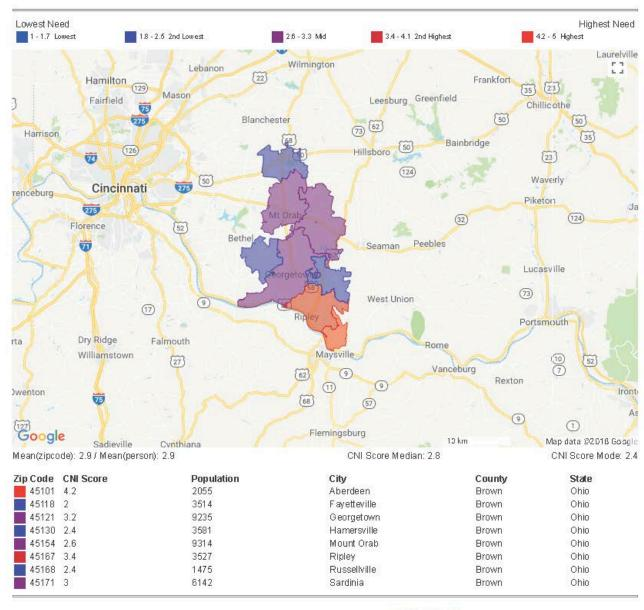
- Opioid abuse and effects on:
 - Care for children affected by opioid abuse in the family
 - Home environment
 - Food security

Brown County He	Pop.: 44,509				
Measure/Indicator	County	Trend	State	U.S.	
Health Outcomes					Top Causes of
Cancer mortality, Lung (rate per 100,000)	81.2	↑*	48.2	39.4	Death
Cancer mortality, Overall (rate per 100,000)	217.8	*	174.3	157.1	Lung Cancer
Diabetes (%)	10.6		11.1	10.7	Alzheimer's
Infant Mortality (rate per 1,000 live births)	7.5	*	7.2	5.9	Heart Disease
Injury Deaths (rate per 100,000)	97.2	^ *	61.2	45.3	COPD
Low birthweight (%)	7.4		8.5	8.2	COPD
Poor mental health days (in last 30 days)	4.8	*	4.0	3.7	
Poor physical health days (in last 30 days)	3.0	ı	4.0	3.9	
Preterm Birth (%)	8.8		10.3	9.6	Mental Health
Stroke Deaths (rate per 100,000)	45.3	↑*	40.6	37.5	Substance Abuse
Suicide (rate per 100,000)	19.7	<u>'</u> *	13.3	13.0	Suicide, Drug
· ,		'			poisoning deaths 8
Health Behaviors					Excessive drinking
Adult Obesity (%)	24.0	_	30.6	29.2	
Adult Smoking (%)	36.8	*	22.0	16.5	are all increasing
Alcohol-impaired driving deaths (%)	28.0	_	34.0	30.0	and > OH & US
Gonorrhea incidence (rate per 100,000)	68.4	1	176.8	145.8	
Excessive drinking (%)	23.0		18.1	16.6	
Motor vehicle crash deaths (rate per 100,000)	20.4	<u></u> *	10.3	11.5	Stroke Deaths
Physical inactivity (%)	26.4	<u> </u>	26.4	25.2	Increasing &
Substance Abuse/Mental Healt	h				> OH & US
Depression (%)	21.8	*	18.5	17.1	
Drug poisoning deaths (per 100,000)	44.9	^ *	26.2	14.6	Injury Deaths
Fentanyl & related drugs overdose deaths (per 100,000)	14.8	*	9.0	2.6	
Heroin poisoning overdose deaths (per 100,000)	18.8	*	10.9	3.5	Increasing and
	10.0		10.7	3.5	> OH & US
Access to Clinical Care					
Dentists (ratio)	6250:1	↓*	1656:1	1480:1	
Diabetic screening (% HbA1c)	78.4		57.4	57.5	Motor Vehicle
Mammography screening (%)	67.3	1	73.7	72.7	Crash Deaths
Mental health providers (ratio)	1512:1	↓*	561:1	470:1	Increasing &
Primary care physicians (ratio)	3,650:1	-*	1307:1	1320:1	> OH & US
Uninsured (%)	15.5	*	7.6	11.8	> 011 & 03
Socio-Economic/Demographic	;				
Children in poverty (%)	24.2	↓*	22.1	21.2	Lung Cancer
Hispanic (%)	0.8	*	3.5	17.3	Mortality
African-American (%)	1.0		12.1	12.3	Rates increasing
Population that is 65 and older (%)	16.8	^ *	14.5	16.0	and
Population below 18 years of age (%)	23.3	-	23.0	22.3	> OH & US
* = Rate or percent is higher than the state and national rate or	r nercent				
= Rate of percentris higher than the state and hational rate of J = Unavailable, unreliable, or suppressed due to small numb					
D = Oriavaliable, urireliable, or suppressed due to small numb	CI 5.				

Community Need Index
A high CNI score (3.4 to 5.0) is an indicator for socioeconomic variation, barriers to care, and an increased need for health care services. One of the County's ZIP Codes has a score above 3.4.

3/25/2018 CNI







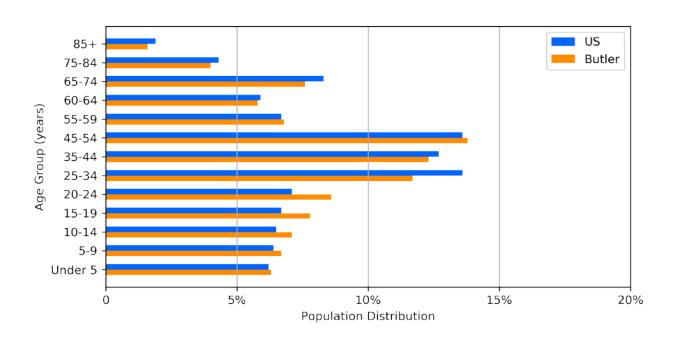
BUTLER COUNTY, OHIO

Butler County is one of the most populated counties in the region and includes the cities of Hamilton and Middletown, former hubs of industry. Many of the cities in the County are experiencing growth, and only about 9% is considered rural. The City of Oxford is located in Butler County and is home to Miami University. Of all the counties, Butler has the highest percentage of households with children (age 0-17). Rates of deaths from heroin poisoning, fentanyl and other prescription opioids are significantly higher than the Ohio and U.S. rates. The suicide rate is below the Ohio and U.S. rate, but increasing. Butler County is one of the 8 counties in the region that experienced an increase in the number of days with an increase in ozone level. There are 12 ZIP Codes in the County; 45015 in Hamilton and 45044 in Middletown have elevated CNI scores, indicating the likelihood of health disparities.

Population Chart

The following is a population chart for Butler County from years 2012-2016.

FIGURE 36. BUTLER COUNTY POPULATION



Consensus on Priorities

Substance abuse is a major health issue in Butler County and was the top priority mentioned across all sources. Addiction and opioids were mentioned specifically. Mental health was mentioned at meetings and in the consumer and agency surveys. Infant mortality was mentioned in survey responses from consumers, agencies, and the County's health department.

Top Causes of Death

The top causes of death for 2016 were, in descending order:

- Lung cancer
- Dementia, unspecified
- Atherosclerotic heart disease

Priorities from Community Meetings

Eleven people contributed votes to identify a total of 8 priorities. Below are the topics receiving at least 5% of votes.

TABLE 75. BUTLER COUNTY: MEETING PRIORITIES

Priority	# Votes	% Votes
Substance abuse	11	35.5%
Mental health	7	22.6%
Access (Transportation, 2)	5	16.1%
Healthy Behaviors (Obesity, 2)	4	12.9%

Survey Responses

Below are the most frequent responses from individual consumers, living in Butler County, who completed a survey between 6/19/18 and 8/3/18. Sixty-eight people participated. Respondents all answered the question, "Given the health issues facing the community, which ones would be your top priorities?" They mentioned 91 health and/or health-related issues of particular concern to them. The following table contains the issues that received more than 5% of all mentions.

TABLE 76. BUTLER COUNTY: CONSUMER PRIORITIES

Priority	# Mentions	% Mentions
Substance abuse (Addiction, 6 and Opioids, 5)	27	29.7%
Chronic disease (Obesity, 8)	17	18.7%
Mental health	11	12.0%
Infant mortality	6	6.7%

Eighteen organizations serving County residents, especially vulnerable populations, responded with their priorities. The priorities that received more than 5% of mentions are listed below.

TABLE 77. BUTLER COUNTY: AGENCY PRIORITIES

Priority	# Mentions	% Mentions
Substance abuse	13	26%
Infant mortality	8	16%
Social Determinants of Health	6	12%
Mental health	5	10%
Chronic disease	5	10%
Access to care	5	10%

Responses from Health Departments

Health Commissioners from Butler County, City of Hamilton, and Middletown City provided the following health priorities for the community. See below.

TABLE 78. BUTLER COUNTY: HEALTH DEPARTMENT PRIORITIES

	Addiction	Health education	Infant mortality	Obesity	Smoking
Butler County	1		1	1	
City of Hamilton				1	1
City of Middletown		1			

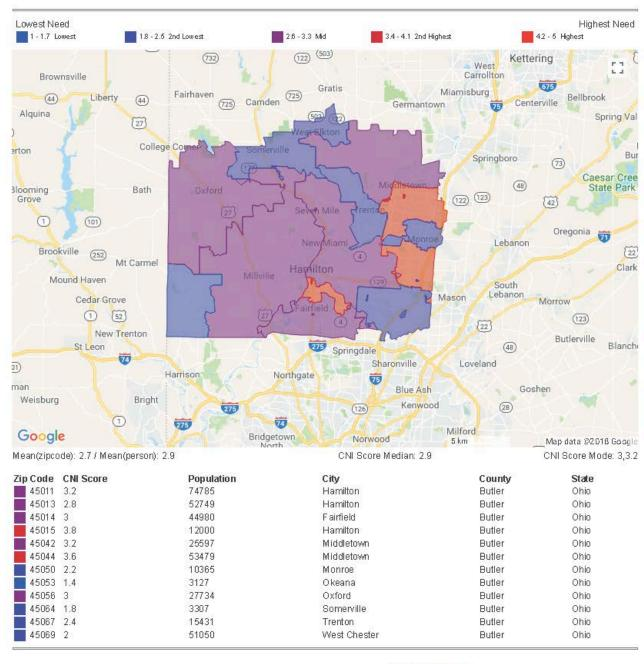
Adults need to be reached to instruct on how to care for their own children.

- Butler County agency

	Butler County Health Snapshot			
County	Trend	State	U.S.	
19.8	1	22.2	20.2	
	.].			Top Causes
168.7	Ţ	174.3	157.1	of Death
+	·			Lung Cancer
306.3	Ţ	316.1	270.9	<u> </u>
10.9	Ţ	11.1	10.7	Dementia
7.6	*	7.2	5.9	Heart Disease
83.9	^ *	61.2	45.3	
	_		-	
	↑*			D D 11
	*		-	Drug Deaths
	<u></u> *			Rates are higher
12.9	1	13.3	13.0	than OH and US
				for drug poisoning,
21.2	**	1 20 /	20.0	heroin, Fentanyl &
				prescription
				opioids
	<u>↓</u>			
	<u> </u>			
				-
	1		U	Injury Deaths
	<u>_</u>		25.2	Increasing & > OH
354.7	-	300.3	386.3	& US rates
aalth				
	1 *	105	171	
				Health
	*			Behaviors
	<u></u>			
	*	5.9	4	Obesity, smoking,
				& physical
				inactivity rates are
2090:1	Ţ	1656:1	1480:1	worsening and >
55.1	. ↓	57.4	57.5	OH & US rates
69.1	<u> </u>	73.7	72.7	
729:1	↓*	561:1	470:1	
1,850:1	-*	1307:1	1320:1	
7.0		7.6	11.8	Alcohol-
_				Impaired
	I	22.1	21.2	Driving
				Deaths
				Higher than OH &
	1			US rates
24.2	_	23.0	22.3	
hers Source data	range 2014	-2017		
bers. Source data	range. 2014	2017		
	19.8 15.4 168.7 306.3 10.9 7.6 83.9 7.8 5.0 4.9 44.0 12.9 31.3 22.2 38.0 370.1 107.8 9.3 58.5 27.6 354.7 ealth 19.8 45.2 18.8 22.9 24.9 2090:1 55.1 69.1 729:1 1,850:1 7.0 c 18.6 4.4 7.8 13.2 24.2 bers. Source data	19.8 ↓ 15.4 ↓ 168.7 ↓ 168.7 ↓ 306.3 ↓ 10.9 ↓ 7.6 * 83.9 ↑* 7.8 − 5.0 ↑* 4.9 * 44.0 ↓* 12.9 ↑ 31.3 ↑* 22.2 ↑* 38.0 ↓* 370.1 ↑ 107.8 ↑ 9.3 − 58.5 ↑ 27.6 ↑* 354.7 − ealth 19.8 ↓* 45.2 ↑* 18.8 * 22.9 ↑* 18.8 * 22.9 ↑* 24.9 * 2090:1 ↓ 55.1 ↓ 69.1 ↑ 729:1 ↓* 1,850:1 -* 7.0 ↓ c 18.6 ↓ 4.4 7.8 ↑ 13.2 ↑ 24.2 − bers. Source data range: 2014 mmunity Need Indexistor for socioeconomic varial	19.8 ↓ 22.2 15.4 ↓ 15.5 168.7 ↓ 174.3 306.3 ↓ 316.1 10.9 ↓ 11.1 7.6 * 7.2 83.9 ↑* 61.2 7.8 — 8.5 5.0 ↑* 4.0 4.9 * 4.0 44.0 ↓* 40.6 12.9 ↑ 13.3 31.3 ↑* 30.6 22.2 ↑* 22.0 38.0 ↓* 34.0 370.1 ↑ 521.6 107.8 ↑ 199.5 9.3 — 10.3 58.5 ↑ 38.4 27.6 ↑* 26.4 354.7 - 300.3 ealth 19.8 ↓* 18.5 45.2 ↑* 26.2 18.8 * 9.0 22.9 ↑* 10.9 24.9 * 5.9 2090:1 ↓ 1656:1 55.1 ↓ 57.4 69.1 ↑ 73.7 729:1 ↓* 561:1 1,850:1 -* 1307:1 7.0 ↓ 7.6 c 18.6 ↓ 22.1 1.850:1 -* 1307:1 7.0 ↓ 7.6 c mmunity Need Index stor for socioeconomic variation, barrier	19.8 ↓ 22.2 20.2 15.4 ↓ 15.5 14.0 168.7 ↓ 174.3 157.1 306.3 ↓ 316.1 270.9 10.9 ↓ 11.1 10.7 7.6 * 7.2 5.9 83.9 ↑* 61.2 45.3 7.8 — 8.5 8.2 5.0 ↑* 4.0 3.7 4.9 * 4.0 3.7 44.0 ↓* 40.6 37.5 12.9 ↑ 13.3 13.0 31.3 ↑* 30.6 29.2 22.2 ↑* 22.0 16.5 38.0 ↓* 34.0 30.0 370.1 ↑ 521.6 497.3 107.8 ↑ 199.5 305.2 9.3 — 10.3 11.5 58.5 ↑ 38.4 U 27.6 ↑* 26.4 25.2 354.7 — 300.3 386.3 ealth 19.8 ↓* 18.5 17.1 45.2 ↑* 26.2 14.6 18.8 * 9.0 22.9 ↑* 10.9 3.5 24.9 * 5.9 4 2090:1 ↓ 1656:1 1480:1 55.1 ↓ 57.4 57.5 69.1 ↑ 73.7 72.7 729:1 ↓* 561:1 470:1 1,850:1 -* 1307:1 1320:1 7.0 ↓ 7.6 11.8 c bers. Source data range: 2014-2017

3/25/2018 CNI







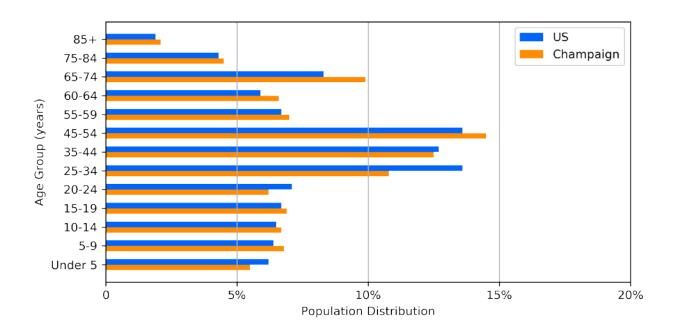
CHAMPAIGN COUNTY, OHIO

Champaign County is home to the city of Urbana and Urbana University. Access to care is an issue here as in many rural counties, with low numbers of primary care, mental health, and dental providers. The suicide rate and the number of poor mental health days are higher than the U.S. and Ohio rates and getting worse. Although the physical activity rate is high, it is slowly decreasing. The rate of adult obesity is lower than the Ohio and U.S. rate.

Population Chart

The following is a population chart for Champaign County from years 2012-2016.

FIGURE 37. CHAMPAIGN COUNTY POPULATION



Consensus on Priorities

Substance abuse is a major health issue in this part of Ohio and was mentioned as a top priority in the community meeting, on the consumer survey, and by the Health Department. Concern for children was expressed at meetings (Kindergarten-readiness), on consumer surveys, and by the Health Department (Early childhood wellness). Discussion at the community meetings included the lack of parenting resources and general child health education. At the meeting and in the health department survey, Mental health was a priority. Lack of transportation was ranked in 2nd place as a priority at the meeting.

Top Causes of Death

The top causes of death for 2016 were, in descending order:

- Lung cancer
- Atherosclerotic heart disease
- Dementia, unspecified

Priorities from Community Meeting on May 15, 2018

The Champaign Health District did a great job of getting the word out and setting up the meeting room at the Champaign County YMCA in Urbana. Attendees explained that the CNI map was not completely accurate from their perspective, because it didn't take into account the challenge of transportation in the most rural areas, and the ZIP Code level scores didn't reflect three pockets of high need: south of Urbana, the trailer park, and North Lewisburg. This useful feedback demonstrates the value of sharing data with members of the community.

Twenty people contributed votes to identify a total of five priorities. Below are the topics receiving at least 5% of votes.

TABLE 79. CHAMPAIGN COUNTY: MEETING PRIORITIES

Priority	# Votes	% Votes
Substance abuse, e.g. addiction epidemic	11	25.6%
Transportation	10	23.3%
Kindergarten readiness	5	14.0%
Senior Center	4	9.3%
Mental health	3	7.0%

Survey Responses

Below are the most frequent responses from individual consumers, living in Champaign County, who completed a survey in June 2018. Three people participated. Respondents all answered the question, "Given the health issues facing the community, which ones would be your top priorities?" They mentioned six health and/or health-related issues of particular concern to them. The following table contains the issues that received more than 5% of all mentions.

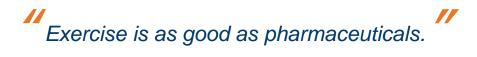
TABLE 80. CHAMPAIGN COUNTY: CONSUMER PRIORITIES

Priority	# Mentions	% Mentions
Substance abuse	3	33.3%
Healthy food/Nutrition	2	33.3%
Obesity	1	16.7%
Care for children	1	16.7%

Responses from Health Department

The Champaign Health District provided the following health priorities for the community:

- Mental health
- Substance abuse
- Early childhood wellness
- Healthy living

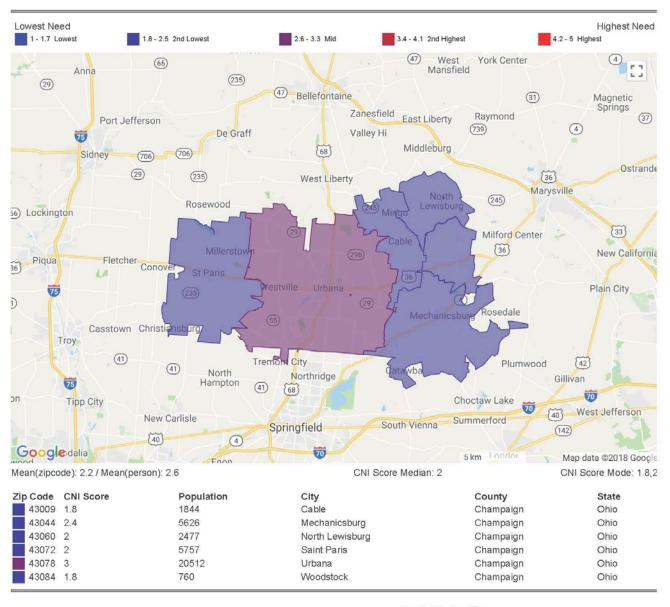


-Champaign County resident

Measure/Indicator	County	Trend	State	U.S.	
	County	TTCTIC	State	0.5.	
Health Outcomes					Ton Causes of
Cancer mortality, Overall (rate per 100,000)	183.9	↑*	174.3	157.1	Top Causes of
Cancer mortality, Lung (rate per 100,000)	60.6	^*	48.2	39.4	Death
Chronic Lower Respiratory Disease (CLRD) deaths age 65 and					Lung Cancer
up (rate per 100,000)	405.2	1	316.1	270.9	Dementia
Diabetes Deaths (rate per 100,000)	27.2	↑*	24.9	21.2	Heart Disease
Diabetes (%)	8.5	_	10.7	10.7	
Heart Disease Deaths (rate per 100,000)	181.1	_	188.4	167.0	
nfant Mortality (rate per 1,000 live births)	9.3	_*	7.2	5.9	
njury Deaths (rate per 100,000)	55.0	_	61.2	45.3	
Premature Age Adjusted Mortality (rate per 100,000)	440.5	↑*	403.5	341.0	Respiratory
Avg. # of Poor mental health days (in past 30 days)	7.0	^ *	4.0	3.7	High Death
Stroke Deaths (rate per 100,000)	43.7	^ *	40.6	37.5	Rates:
Health Behaviors					Lung Cancer
Adult Obesity (%)	24.0	ı	30.6	29.2	CLRD
Adult Smoking (%)	20.7	Ĭ	22.0	16.5	
Chlamydia incidence (rate per 100,000)	295.0	<u> </u>	521.6	497.3	
Alcohol-impaired driving deaths (%)	21.0	<u></u>	34.0	30.0	
Excessive drinking (%)	17.2		18.1	16.6	Infant Mortality
Physical inactivity (%)	42.7	1*	26.4	25.2	Higherrate
		·			than OH & US
Substance Abuse/Mental Health					than on a co
Drug poisoning deaths (per 100,000)	20.5	1	26.2	14.6	
Depression (%)	15.3	_	18.5	17.1	
Suicide (rate per 100,000)	18.9	^ *	13.3	13.0	
		·			Mental Health
Access to Clinical Care					Suicide & # of Poor
Dentists (ratio)	2980:1	_*	1656:1	1480:1	Mental Health Days
Mammography screening (%)	73.7	↑	73.7	72.7	> than OH & US
Mental health providers (ratio)	1026:1	.l.*	561:1	470:1	
Primary care physicians (ratio)	6,500:1	<u>*</u>	1307:1	1320:1	
	2,000	'			
Socio-Economic/Demographic					Provider Ratio
Children in poverty (%)	15.7	_	22.1	21.2	Worse than State
Population that is 65 and older (%)	16.6	_*	14.5	16.0	and National Ratio
Population below 18 years of age (%)	23.3	1,*	23.0	22.3	anu Nauonai Rauos
		·			
Source data range: 2014-2017					
* = Higher than state and national rate					
Comp	nunity Ne	ad Inday			
A high CNI score (3.4 to 5.0) is an indicator for socioeco				l an increase	d need for health care
services. None of the C					a need for nearly care

CNI 4/3/18, 10:27 PM

Solution Dignity Health.





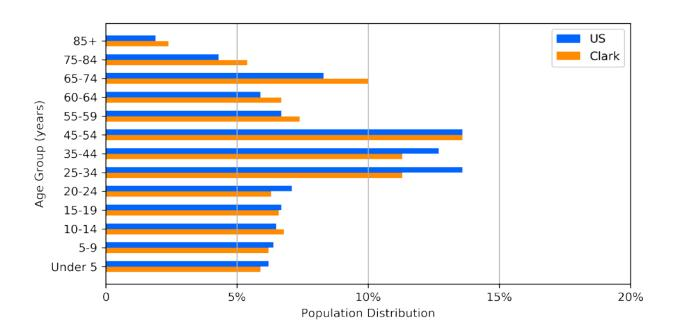
CLARK COUNTY, OHIO

Clark County is the third smallest County in Ohio by area. The county seat is Springfield, which is home to Wittenberg University. The percentage of people that receive public assistance is more than double the average across the Counties. Diabetes rates and deaths are higher than the U.S. and Ohio rates. Drugrelated deaths and overdoses are high and increasing. The suicide rate is also rising. Clark County is one of the 8 counties in the region that experienced an increase in the number of days with an increase in ozone level. High CNI scores are recorded for 45505 and 45506, both located in Springfield, indicating the possibility of health disparities.

Population Chart

The following is a population chart for Clark County from years 2012-2016.

FIGURE 38. CLARK COUNTY POPULATION



Consensus on Priorities

All 4 primary sources agreed on Mental health as a priority, with emphasis on trauma at community meetings. Both Substance abuse and Oral health were prioritized by two sources. The lack of fluoride in the water was mentioned specifically at community meetings. Social Determinants of Health were prioritized by meeting attendees and agencies, but it was a dominant issue at meetings with 33 votes, of which Poverty and Environment were prominent SDH sub-categories. Access to care was also a concern at meetings, with transportation and cost being mentioned specifically.

Top Causes of Death

The top causes of death for 2016 were, in descending order:

- Atherosclerotic heart disease
- Lung cancer
- Acute Myocardial Infarction (AMI), or heart attack

Priorities from Community Meetings

A total of six community meetings were held in Clark County. One was conducted by the THC/GDAHA consultants, and five were conducted by the Clark County Combined Health District. Sixty-eight people contributed votes to identify a total of 18 priorities. Below are the topics receiving at least 4.5% of the vote.

TABLE 81. CLARK COUNTY: MEETING PRIORITIES

Priority	# Votes	% Votes
Access (Transportation, 8; cost, 6)	34	19.2%
Mental health (Trauma, 5)	25	14.1%
Substance abuse	14	7.9%
Poverty (Children, 2)	13	7.3%
Environment	11	6.2%
Healthy behaviors (Smoking, 2)	10	5.7%
Social/emotional/community interaction	9	5.0%
Social Determinants of Health	9	5.0%
Fluoride	8	4.5%

Survey Responses

Below are the most frequent responses from individual consumers, living in Clark County, who completed a survey between 6/19/18 and 8/3/18. Seven people participated. Respondents all answered the question, "Given the health issues facing the community, which ones would be your top priorities?" They mentioned thirteen health and/or health-related issues of particular concern to them. The table below contains the issues that received at least two mentions.

TABLE 82. CLARK COUNTY: CONSUMER PRIORITIES

Priority	# Mentions	% Mentions
Substance abuse	5	38.5%
Mental health	3	23.1%
Dental	2	15.3%

Eight organizations serving County residents, especially vulnerable populations, responded with their priorities. The priorities that received more than 2 mentions are listed below.

TABLE 83. CLARK COUNTY: AGENCY PRIORITIES

Priority	# Mentions	% Mentions
Obesity	4	33%
Social determinants of health	3	25%
Mental health	2	17%

Response from Health Department

The Clark County Combined Health District provided the following health priorities for the community:

- Obesity
- Diabetes
- Heart disease
- Mental health



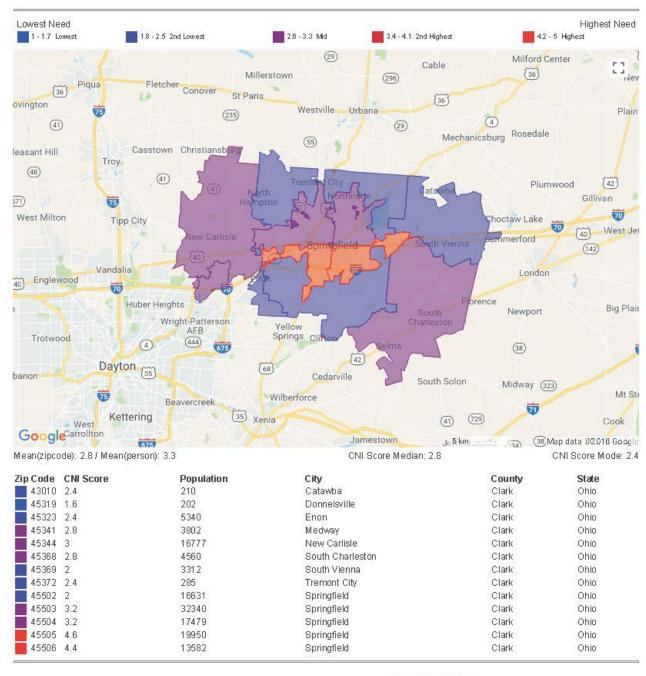
- Clark County resident

Clark County Health Snapshot					Pop.: 136,17
Measure/Indicator	County	Trend	State	U.S.	
Health Outcomes					
Cancer mortality, Breast (rate per 100,000)	29.5	_*	22.2	20.2	
Cancer mortality, Lung (rate per 100,000)	51.0	_*	48.2	39.4	Top Causes o
Cancer mortality, Overall (rate per 100,000)	186.4	_*	174.3	157.1	Death
Diabetes (%)	14.1	_*	11.1	10.7	Heart Disease
Homicide (rate per 100,000)	7.0	*	5.9	5.5	
ofant Mortality (rate per 1,000 live births)	8.2	_*	7.2	5.9	Lung Cancer
njury Deaths (rate per 100,000)	93.2	_*	61.2	45.3	Heart Attack
ow birthweight (%)	8.7	_*	8.5	8.2	
oor physical health days (in last 30 days)	4.3	_*	4.0	3.9	-
reterm Birth (%)	11.8	*	10.3	9.6	
troke Deaths (rate per 100,000)	65.9	_*	40.6	37.5	Diabetes
uicide (rate per 100,000)	15.4	_*	13.3	13.0	
uiciue (Tale per 100,000)	13.4	-	13.3	13.0	Deaths and %
Health Behaviors					> OH & US
	25.4	_*	20.7	20.2	
dult Obesity (%) dult Smoking (%)	35.4	*	30.6	29.2	
	28.6	_*	22.0	16.5	
lcohol-impaired driving deaths (%)	42.0		34.0	30.0	Driving Death
onorrhea incidence (rate per 100,000)	205.2	_* *	176.8	145.8	> OH & US for
xcessive drinking (%)	13.4		18.1	16.6	crash deaths &
otor vehicle crash deaths (rate per 100,000)	16.9	_*	10.3	11.5	alcohol-impaire
hysical inactivity (rate per 100,000)	36.6	_*	26.4	25.2	dicorior impaires
Substance Abuse/Mental Health					
epression (%)	16.4	-	18.5	17.1	Indiana Deetle
rug poisoning deaths (per 100,000)	39.9	-*	26.2	14.6	Injury Deaths
entanyl & related drugs overdose deaths (per 100,000)	20.2	*	9.0	2.6	Increasing and
leroin poisoning overdose deaths (per 100,000)	13.8	-*	10.9	3.5	> OH & US
rescription Opioid overdose deaths (per 100,000)	9.8	*	5.9	4.0	
Access to Clinical Care					
entists (ratio)	2040:1	J*	1656:1	1480:1	Stroke Death
abetic screening (% HbA1c)	49.3	<u>-</u>	57.4	57.5	Rates are
ammography screening (%)	80.9	*	73.7	72.7	increasing and
ental health providers (ratio)	1152:1	_*	561:1	470:1	> OH & US
rimary care physicians (ratio)	2230:1	<u>-</u> ↑*	1307:1	1320:1	> OTT & 03
ninsured (%)	14.2	*	7.6	11.8	
minsureu (70)	14.2		7.0	11.0	
Socio-Economic/Demographic					Children
hildren in poverty (%)	27.8	*	22.1	21.2	Infant & child
ispanic (%)	3.1		3.5	17.3	mortality rates
rican-American (%)	8.2		12.1	12.3	increasing and
opulation that is 65 and older (%)	17.8	*	14.5	16.0	> OH & US
opulation below 18 years of age (%)	22.9	-	23.0	22.3	> UH & US
Date or percent is higher than the state and national actions	acroopt				
 Rate or percent is higher than the state and national rate or percent is higher than the state and national rate or percent is unreliable, or suppressed due to small number 					
- onavailable, util ellable, of suppressed due to sitfall flumber	13.				

A high CNI score (3.4 to 5.0) is an indicator for socioeconomic variation, barriers to care, and an increased need for health care services. Two of the County's ZIP Codes have a score above 3.4.

3/25/2018 CNI





© 2018 Dignity Health

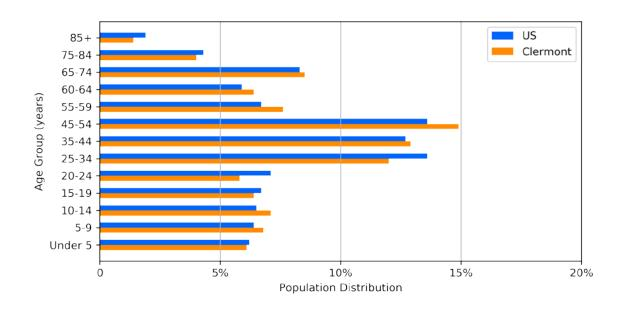
CLERMONT COUNTY, OHIO

Clermont County is a large county with a population of more than 200,000. The County was once mostly rural, but has become more suburban. It is one of Ohio's Appalachian counties. The rate of deaths from stroke and the smoking rates are both higher than the U.S. and Ohio rates and increasing. Clermont County is one of the 8 counties in the region that experienced an increase in the number of days with an increase in ozone level. Clermont County Public Health arranged for meeting space in the county seat, Batavia, and conducted two additional community meetings in Felicity and Miami Township. They offered \$10 Walmart gift cards as incentives for participation.

Population Chart

The following is a population chart for Clermont County from years 2012-2016.

FIGURE 39. CLERMONT COUNTY POPULATION



Consensus on Priorities

All four sources of input – meeting, agency survey, consumer survey, and health department – agreed on Substance abuse as a top priority. Access to care, especially Transportation, was also a priority for all 4 primary sources. Mental health was prioritized by 3 sources: in the meeting, consumer survey, and health department responses. Healthy behaviors was prioritized at the meetings, and that includes use of tobacco/nicotine – a Public Health priority. They also agreed on Obesity. Agencies and meeting attendees agreed on Healthy food/Nutrition and Social Determinants of Health as priorities.

Top Causes of Death

The top causes of death for 2016 were, in descending order:

- Lung cancer
- Atherosclerotic heart disease
- Dementia, unspecified
- Accidental poisoning by and exposure to narcotics and hallucinogens

Priorities from Community Meetings on May 1, 2, and 3, 2018

From the three meetings, 17 people contributed their votes to identify their priorities. Below are the topics receiving at least 5% of votes.

TABLE 84. CLERMONT COUNTY: MEETING PRIORITIES

Priority	# Votes	% Votes
Substance abuse	10	27.8%
Access (Transportation, 1)	7	19.4%
Healthy food/Nutrition	6	16.7%
Mental health	5	13.9%
Social Determinants of Health	3	8.3%
Healthy Behaviors	3	8.3%
Obesity	2	5.6%

Survey Responses

Below are the most frequent responses from individual consumers, living in Clermont County, who completed a survey between 6/19/18 and 8/3/18. Forty-one people participated. Respondents all answered the question, "Given the health issues facing the community, which ones would be your top priorities?" They mentioned 11 health and/or health-related issues of particular concern to them. The following table contains the issues that received more than 5% of all mentions.

TABLE 85. CLERMONT COUNTY: CONSUMER PRIORITIES

Priority	# Mentions	% Mentions
Substance abuse	27	34.5%
Mental health	12	15.8%
Access to care	12	15.8%
Cancer	10	13.2%

Twenty-one organizations serving County residents, especially vulnerable populations, responded with their priorities. The priorities that received more than 5% of mentions are listed below.

TABLE 86. CLERMONT COUNTY: AGENCY PRIORITIES

Priority	# Mentions	% Mentions
Substance abuse	13	25%
Social Determinants of Health	11	21%
Chronic disease	10	19%
Access to care (Transportation, 3)	7	13%
Healthy food/Nutrition	3	6%
Infant mortality	3	6%

Response from the Health Department

Clermont County Public Health provided its health priorities for the community:

- Substance Use Disorder (SUD)
- Child welfare associate with SUD
- Obesity
- Access to care
- Mental health
- Tobacco and nicotine use



Clermont County Voting

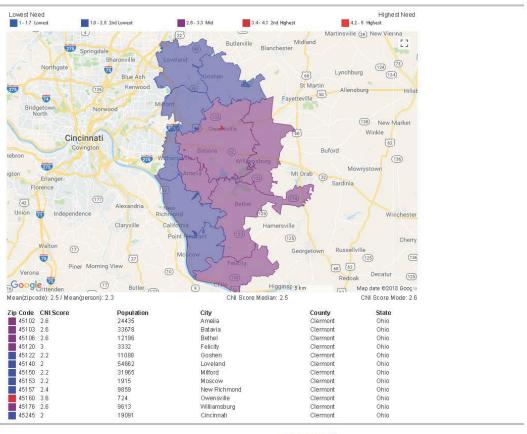
Clermont County Health Snapshot					Pop.: 201,092
Measure/Indicator	County	Trend	State	U.S.	
Health Outcomes					
Cancer mortality, Breast (rate per 100,000)	20.5	↑	22.2	20.2	
Cancer mortality, Lung (rate per 100,000)	52.6		48.2	39.4	
Cancer mortality, Overall (rate per 100,000)	168	Ţ	174.3	157.1	Top Causes
Diabetes (%)	9.5	<u> </u>	11.1	10.7	of Death
Infant Mortality (rate per 1,000 live births)	6.8	-	7.2	5.9	Lung Cancer
Injury Deaths (rate per 100,000)	76.2	^ *	61.2	45.3	Heart Disease
Low birthweight (%)	7.1		8.5	8.2	ricari Discusc
Preterm Birth (%)	8.8	<u> </u>	10.3	9.6	
Poor physical health days (last 30 days)	5	<u></u> *	4	3.9	
Poor mental health days (last 30 days)	5.5	† *	4	3.7	
Stroke Deaths (rate per 100,000)	55.5	<u></u> *	40.6	37.5	Injury Deaths
Suicide (rate per 100,000)	14.8	*	13.3	13	Increasing and >
Health Behaviors					state and national
Adult Obesity (%)	33	↑*	30.6	29.2	rate
Adult Smoking (%)	29.1	<u> </u> ^*	22	16.5	
Alcohol-impaired driving deaths (%)	32		34	30	
Chlamydia incidence (rate per 100,000)	283.2	<u> </u>	521.6	497.3	
HIV prevalence (rate per 100,000)	70.9	<u> </u>	199.5	305.2	
Motor vehicle crash deaths (rate per 100,000)	9.5	<u> </u>	10.3	11.5	Strokes
Naloxone administration rate (per 100,000)	32.2	<u></u> ↑	38.4	NA	Deaths increasing
Physical inactivity (%)	20.8		26.4	25.2	and > state & US
Substance Abuse/Mental He	4 h				&
			40.5	474	Smoking
Depression (%)	26.2*	-	18.5	17.1	increasing and >
Drug poisoning deaths (per 100,000)	43.4*	<u> </u>	26.2	14.6	than state and US
Fentanyl & related drugs overdose deaths (per 100,000)	16.6*	-	9	2.6	
Heroin poisoning overdose deaths (per 100,000)	25.5*	<u> </u>	10.9	3.5	
Prescription Opioid overdose deaths (per 100,000)	9.8*	<u> </u>	5.9	4	
Access to Clinical Care					Rx Opioid
Dentists (ratio)	2640:1	↑*	1656:1	1480:1	Overdose
Diabetic screening (% HbA1c)	51.2	\downarrow	57.4	57.5	Deaths
Mammography screening (%)	63.1	\downarrow	73.7	72.7	Rate > state and
Mental health providers (ratio)	1880:1	↓*	561:1	470:1	national rates
Primary care physicians (ratio)	1430:1	*	1307:1	1320:1	Hallorial Tales
Uninsured (%)	8.1	<u></u>	7.6	11.8	
Socio-Economic/Demographic	<u> </u>				
Children in poverty (%)	13.5	J	22.1	21.2	Depression
Population that is 65 and older (%)	14	*	14.5	16	Rate > state and
Population below 18 years of age (%)	24.3	*	23	22.3	national rates
Source data range: 2014-2018					

Community Need Index

A high CNI score (3.4 to 5.0) is an indicator for socioeconomic variation, barriers to care, and an increased need for health care services. One ZIP Code exceeds a score of 3.4, but it is a statistical anomaly.

* = Higher than state and national rates





© 2018 Dignity Health



Note:

The high CNI score in Owensville (45160) is an anomaly. Clermont County does not have CNI scores above 3 (Felicity).

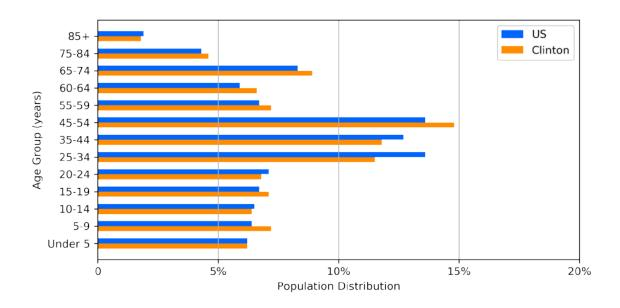
CLINTON COUNTY, OHIO

The largest city in Clinton County is Wilmington, which is also the county seat. The entire County sits within the Little Miami watershed. The rates of death from Lung cancer and Chronic Lower Respiratory Disease are higher than the U.S. and Ohio rates. Clinton County is one of the 8 counties in the region that experienced an increase in the number of days with an increase in ozone level. There is an increased rate of death from drug poisoning, fentanyl, and other related drugs. The 45177 ZIP Code in Wilmington has an elevated CNI score.

Population Chart

The following is a population chart for Clinton County from years 2012-2016.





Consensus on Priorities

Substance abuse was the #1 priority in the consumer survey, agency survey, and reported by the health department. Chronic disease was in 2nd place, and Mental health was in 3rd place in both the agency and health department responses. Consumers mentioned as priorities two components of SDHs: Environmental health and Education. At the community meeting for Clinton County, it was revealed that access to care was a concern; with transportation mentioned as the most influential barrier to accessing care.

Top Causes of Death

The top causes of death for 2016 were, in descending order:

- Lung cancer
- Atherosclerotic heart disease
- Hypertensive heart disease without congestive heart failure

Priorities from Community Meetings on May 9, 2018

One person, who works for a nonprofit agency, identified 8 serious health issues. Below are her top priorities.

- Access
- Transportation
- Health education/Promotion

Survey Responses

Below are the most frequent responses from individual consumers, living in Clinton County, who completed a survey between 6/19/18 and 8/3/18. Five people participated. Respondents all answered the question, "Given the health issues facing the community, which ones would be your top priorities?" They mentioned 7 health and/or health-related issues of particular concern to them, of which 5 issues were deemed priorities.

TABLE 87. CLINTON COUNTY: CONSUMER PRIORITIES

Priority	# Mentions	% Mentions
Substance abuse	3	42.9%
Parenting/Family	2	28.6%
Environmental health	1	14.3%
Education	1	14.3%

Nine organizations serving County residents, especially vulnerable populations, responded with their priorities. The priorities that received more than 5% of mentions are listed below.

TABLE 88. CLINTON COUNTY: AGENCY PRIORITIES

Priority	# Mentions	% Mentions
Substance abuse (Addiction, 2)	5	28%
Chronic disease	3	17%
Mental health	3	17%
Community collaboration	3	17%

Response from Health Department

Clinton County Health Department provided its health priorities for the community:

- Substance abuse
- Mental health
- Chronic disease (diabetes, hypertension, stroke)

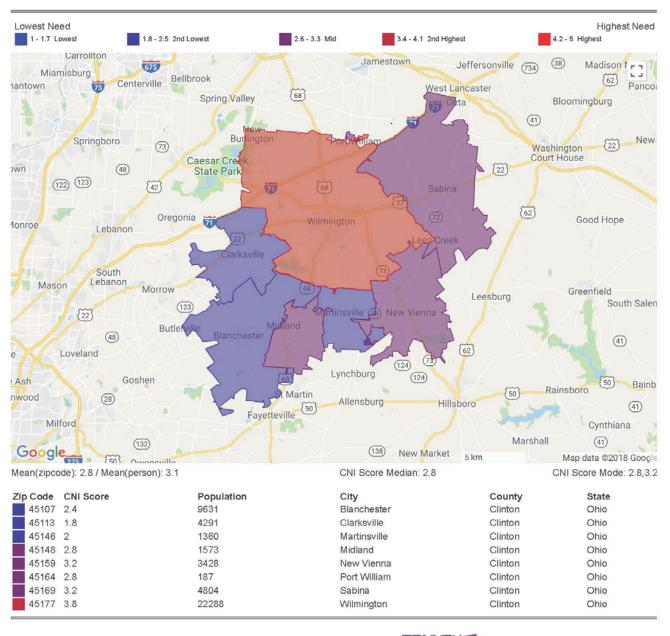
We have the providers, but they won't take Medicaid.

- Clinton County consumer

Clinton County Health Snapshot					Pop.: 41,85
Measure/Indicator	County	Trend	State	U.S.	
Health Outcomes					Top Causes of
	51.0	↑*	48.2	39.4	Death
Cancer mortality, Lung (rate per 100,000)			48.2	39.4	
Chronic Lower Respiratory Disease (CLRD) deaths age 65 and		*	21/1	270.0	Stroke
up (rate per 100,000)	368.2		316.1	270.9	Diabetes
Diabetes Deaths (rate per 100,000)	30.6	-	24.9	21.2	Heart Disease
Diabetes (%)	17.0	<u></u>	10.7	10.7	
Heart Disease Deaths (rate per 100,000)	209.5		188.4	167.0	
nfant Mortality (rate per 1,000 live births)	9.0		7.2	5.9	Despiratory
njury Deaths (rate per 100,000)	86.8	<u></u>	61.2	45.3	Respiratory
Premature Age Adjusted Mortality (rate per 100,000)	399.5		403.5	341.0	High Death
Poor or fair health (%)	10.4	<u> </u>	17.3	17.8	Rates:
Stroke Deaths (rate per 100,000)	58.6	^	40.6	37.5	Lung Cancer
Health Behaviors					CLRD
Adult Obesity (%)	34.6	↑*	30.6	29.2	
Adult Smoking (%)	25.8	*	22.0	16.5	
Chlamydia incidence (rate per 100,000)	283.9	↑	521.6	497.3	Accidents
Alcohol-impaired driving deaths (%)	33.0	-	34.0	30.0	Above OH & US
Excessive Drinking	16.7	-	18.1	16.6	Rate: Injury Death:
Motor vehicle crash deaths (rate per 100,000)	16.9	.1.*	10.3	11.5	Motor Vehicle Crash
Physical inactivity (%)	32.8	<u>*</u> *	26.4	25.2	Deaths
Substance Abuse/Mental Health					Doduio
Orug poisoning deaths (per 100,000)	37.0	↑*	26.2	14.6	
Fentanyl and related drugs overdose deaths (rate per 100,000)	13.1	*	9.0	2.6	Substance
Heroin poisoning overdose deaths (rate per 100,000)	11.9	*	10.9	3.5	Abuse
Suicide (rate per 100,000)	11	-	13.3	13.0	High Death
Access to Clinical Care					Rates: Drug Poisoning;
	2400.1	_*	1/5/1	1400.1	Fentanyl & Related
Dentists (ratio)	3490:1		1656:1	1480:1	Drugs; and
Mammography screening (%)	64.7	-	73.7	72.7	
Mental health providers (ratio)	499:1	<u>↓</u>	561:1	470:1	Heroin Poisoning
Primary care physicians (ratio)	1400:1	-*	1307:1	1320:1	
Socio-Economic/Demographic					Provider Ratios
Children in poverty (%)	20.6	1	22.1	21.2	
Population that is 65 and older (%)	15.2	1	14.5	16.0	Ratio of dentists
Population below 18 years of age (%)	24.0	_*	23.0	22.3	per population worse than OH 8
Source data range: 2014-2017					US ratios
= Higher than state and national rate					
	nunity Ne				
A high CNI score (3.4 to 5.0) is an indicator for socio- care services. Three of the					sea need for health
care convices. Three of the	a Countric 7	IN (JUNDS DA	12000000000000000000000000000000000000	COLO	

CNI 4/3/18, 10:28 PM





© 2018 Dignity Health



http://cni.chw-interactive.org/printout.asp

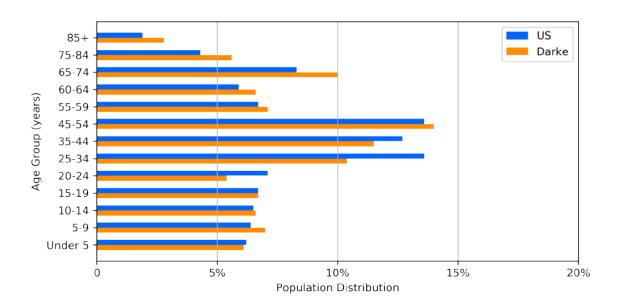
DARKE COUNTY, OHIO

Darke County is located to the far western border of Ohio. The county seat and largest city is Greenville. The rate of cancer deaths is rising and higher than the U.S. and Ohio averages. Drug overdose mortality rates in the County are rising and above the Ohio and U.S. averages. The population aged 65 and over is above the Ohio average and rising.

Population Chart

The following is a population chart for Darke County from years 2012-2016.

FIGURE 41. DARKE COUNTY POPULATION



Consensus on Priorities

Substance abuse proved to be an issue of concern as it was prioritized in the top 3 at the community meeting and in consumer and agency surveys. Access to care issues were prioritized highly at the meeting and by agencies and the Health District. Mental health was a lower priority, but mentioned at the meeting, and in consumer and agency surveys.

Top Causes of Death

The top causes of death for 2016 were, in descending order:

- Atherosclerotic heart disease
- Lung cancer
- Acute Myocardial Infarction (heart attack)

Priorities from Community Meeting on May 15, 2018

Fifteen people contributed votes to identify a total of 8 priorities. Below are the topics receiving at least 5% of votes.

TABLE 89. DARKE COUNTY: MEETING PRIORITIES

Priority	# Votes	% Votes
Access to care (Transportation, 3)	17	29.3%
Care for elderly	8	13.8%
Substance abuse (Addiction)	6	10.3%
Care for children	5	8.6%
Health education/Promotion	5	8.6%
Mental health	4	6.9%
Parenting	4	6.9%

Survey Responses

Below are the most frequent responses from individual consumers, living in Darke County, who completed a survey between 6/19/18 and 8/3/18. 56 people participated. Respondents all answered the question, "Given the health issues facing the community, which ones would be your top priorities?" They mentioned 27 health and/or health-related issues of particular concern to them. The following table contains the issues that received more than 5% of all mentions.

TABLE 90. DARKE COUNTY: CONSUMER PRIORITIES

Priority	# Mentions	% Mentions
Chronic disease (Cancer, 11 Obesity, 18)	36	36.7%
Substance abuse (Addiction, 13)	34	34.7%
Mental health	8	8.2%

Six organizations serving Darke County residents, especially vulnerable populations, responded with their priorities. Their priorities are listed below.

TABLE 91. DARKE COUNTY: AGENCY PRIORITIES

Priority	# Mentions	% Mentions
Access to care	3	38%
Substance abuse	2	25%
Community collaboration	1	13%
Mental health	1	13%
Violence	1	13%

Response from the Health District

Darke County Public Health provided its health priorities for the community:

- Communicable disease
- Healthcare provider shortage

Create programs to introduce children & parents to fun physical activities."

- Darke County resident

Darke County Health Snapshot					Pop.: 51,778
Measure/Indicator	County	Trend	State	U.S.	
Health Outcomes					
Cancer mortality, Breast (rate per 100,000)	16.7	_	22.4	20.2	
Cancer mortality, Lung (rate per 100,000)	53.4	*	49.6	39.4	Ton Course of
Cancer mortality, Overall (rate per 100,000)	180.6	^*	174.3	157.1	Top Causes of
Childhood asthma (%)	10.7	-	11.0	8.4	Death
Diabetes (%)	12.0	*	11.1	10.7	Heart Disease
Heart Disease Deaths (rate per 100,000)	207.0	*	188.4	167.0	Lung Cancer
Infant Mortality (rate per 1,000 live births)	6.0	-	7.2	5.9	AMI (Heart Attack)
Injury Deaths (rate per 100,000)	94.0	*	61.2	45.3	7 mm (cream 7 maeny
Low birthweight (%)	6.0	-	8.5	8.2	
Preterm Birth (%)	7.5	-	10.3	9.6	
Poor physical health days (last 30 days)	2.4	-	4.0	3.9	
Poor mental health days (last 30 days)	4.1	*	4.0	3.7	
Stroke Deaths (rate per 100,000)	39.6	-	40.6	37.5	Adult Obesity
(p)					Rate increasing
Health Behaviors					and higher than
Adult Obesity (%)	34.0	↑ *	30.6	29.2	OH & US
Adult Smoking (%)	20.0	-	22.0	16.5	percentages
Alcohol-impaired driving deaths (%)	29.0		34.0	30.0	
Chlamydia incidence (rate per 100,000)	222.2	<u> </u>	521.6	497.3	
Excessive drinking (%)	18.0	<u> </u>	18.1	16.6	
HIV prevalence (rate per 100,000)	74.0	_	199.5	305.2	
Motor vehicle crash deaths (rate per 100,000)	17.0	^ *	10.3	11.5	Rising Death
Physical inactivity (%)	29.0	-	26.4	225.2	Rates
					(Higher than
Substance Abuse/Mental Health					OH & US)
Depression (%)	9.7		18.5	17.1	Cancer;
Drug overdose mortality rate (per 100,000)	31.0	<u>-</u> ↑*	26.2	17.1	
Suicide (rate per 100,000)	15.6	*	13.3	13.4	Motor vehicle
Suicide (late per 100,000)	15.6		13.3	13.4	crash;
					Drug overdose;
Access to Clinical Care					0
Dentists (ratio)	3050:1	↓*	1656:1	1480:1	
Mammography screening (%)	66.0	1	73.7	72.7	
Mental health providers (ratio)	1440:1	-*	561:1	470:1	
Primary care physicians (ratio)	1860:1	↓*	1307:1	1320:1	Mental Health
Uninsured (%)	8.0	↓ ↓	8.0	11.0	
					Fewer providers
Socio-Economic/Demographic					and higher suicide
Children in poverty (%)	18.2	ı	22.1	20.0	rates than
African American (%)	0.6	-	12.1	12.4	OH & US
Population that is 65 and older (%)	19.1	^*	14.5	16.0	
Population below 18 years of age (%)	24.0	*	23.0	22.3	
1 operation bolow to yours of age (70)	2-7.0		20.0	22.0	
Source data range: 2014-2017					
*=higher than state and national averages					

Community Need Index

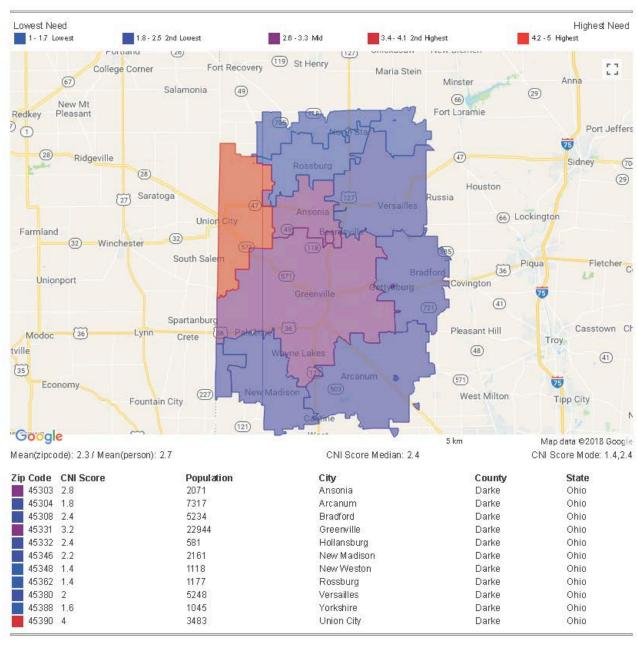
A high CNI score (3.4 to 5.0) is an indicator for socioeconomic variation, barriers to care, and an increased need for health care services. None of the County's Zip Codes exceed a 2.6 score.

g Cancer Heart Attack)

ng Death Rates

tal Health





© 2018 Dignity Health



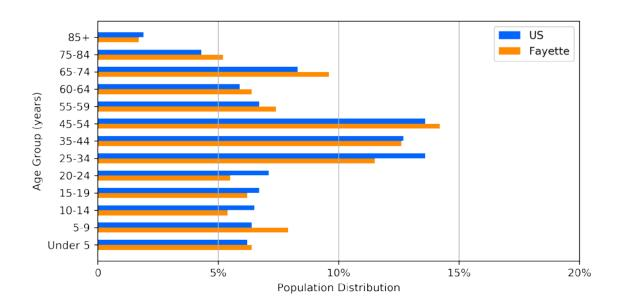
FAYETTE COUNTY, OHIO

The county seat of Fayette County is Washington Courthouse. Respiratory issues are common in the County and the top causes of death are Lung cancer and COPD. The rate of death from chronic lower respiratory disease is higher than the Ohio and U.S. averages, but is slowly declining. Access to care is a challenge, and there are fewer primary care, dental and mental health providers than the Ohio and U.S. averages. The infant mortality rate is unknown, because no babies are delivered in the County and there is no prenatal care available. All ZIP Codes in the County have elevated CNI scores.

Population Chart

The following is a population chart for Fayette County from years 2012-2016.

FIGURE 42. FAYETTE COUNTY POPULATION



Consensus on Priorities

Substance abuse and Chronic diseases were top priorities for consumers, agencies, and public health, based on survey responses. Two sources agreed on 3 issues. Meeting attendees and agency surveys were very concerned about Parenting and Social Determinants of Health. In survey responses, consumers and agencies prioritized Mental health.

Top Causes of Death

The top causes of death for 2016 were, in descending order:

- Lung cancer
- Chronic Obstructive Pulmonary Disease

Priorities from Community Meeting on June 6, 2018

Four people agreed on 4 priorities. Below are the topics receiving at least 2 mentions.

TABLE 92. FAYETTE COUNTY: MEETING PRIORITIES

Priority	# Votes	% Votes
Parenting	4	33%
Healthy behaviors	3	25%
Smoking	2	16.7%
Social determinants of health	2	16.7%

Survey Responses

Below are the most frequent responses from individual consumers, living in Fayette County, who completed a survey between 6/19/18 and 8/3/18. Twenty people participated. Respondents all answered the question, "Given the health issues facing the community, which ones would be your top priorities?" They mentioned 12 health and/or health-related issues of particular concern to them. The following table contains the issues that received more than 5% of votes.

TABLE 93. FAYETTE COUNTY: CONSUMER PRIORITIES

Priority	# Mentions	% Mentions
Chronic disease (Cancer=7, Obesity=6)	19	48.7%
Substance abuse	11	28.2%
Mental health	5	12.8%
Wellness	2	5.1%

Eight organizations serving County residents, especially vulnerable populations, responded with their priorities. The priorities that received more than 5% of mentions are listed below.

TABLE 94. FAYETTE COUNTY: AGENCY PRIORITIES

Priority	# Mentions	% Mentions
Substance abuse	8	24%
Access to care	6	18%
Chronic disease (Cancer, 2, Obesity, 2)	5	15%
Parenting/Family	3	9%
Social Determinants of Health	2	6%
Mental health	2	6%

Responses from Health Department

Fayette County Public Health provided its health priorities for the community:

- Substance abuse
- Cancer
- Healthy kids
- Chronic diseases



Dot Voting in Fayette County

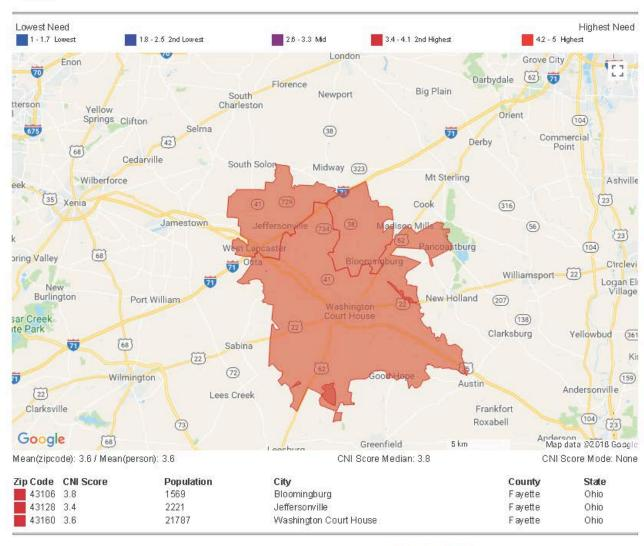
Fayette County Health Snapshot					Pop.: 28,719
Measure/Indicator	County	Trend	State	U.S.	
Health Outcomes					
Cancer mortality, Lung (rate per 100,000)	58.0	^*	49.6	39.4	Top Causes of
Cancer mortality, Overall (rate per 100,000)	197.4	_*	174.3	157.1	Death
Childhood asthma (%)	14.2	*	11.0	8.4	Lung Cancer
Chronic Lower Respiratory Disease (CLRD) deaths					COPD
age 65 and up (rate per 100,000)	344.9	.l.*	316.1	270.9	
Diabetes (%)	10.5	_	11.1	10.7	
Heart Disease Deaths (rate per 100,000)	306.1	_*	188.4	167.0	
Injury Deaths (rate per 100,000)	74.1	. .*	61.2	45.3	
Low birthweight (%)	7.7	-	8.5	8.2	Injury Deaths
Preterm Birth (%)	10.3	-	10.3	9.6	Decreasing but
Poor physical health days (last 30 days)	2.9	 	4.0	3.9	> than OH & US
Poor mental health days (last 30 days)	1.9	-	4.0	3.7	
Stroke Deaths (rate per 100,000)	50.4	↑*	40.6	37.5	
Health Behaviors					
Adult Obesity (%)	37.0	1*	30.6	29.2	Mental Health
Adult Smoking (%)	25.4	↑ *	22.0	16.5	Provider ratio and
Alcohol-impaired driving deaths (%)	27.0	-	34.0	30.0	suicide rate worse
Chlamydia incidence (rate per 100,000)	313.8	1	521.6	497.3	than OH & US
Excessive drinking (%)	11.1	-	18.1	16.6	
HIV prevalence (rate per 100,000)	69.7	1	199.5	305.2	
Physical inactivity (%)	31.4	↑*	26.4	25.2	
Substance Abuse/Mental Health					Access to Care
Depression (%)	16.5	-	18.5	17.1	Fewer primary care
Drug overdose mortality rate (per 100,000)	33.9	^*	26.2	17.0	dental & mental
Suicide (rate per 100,000)	14.4	-	13.3	13.4	health providers
A to Olivia al Oava					than OH & US ratio
Access to Clinical Care	0000.4	*	4050.4	4.400-4	
Dentists (ratio)	2390:1	↓ " ↑*	1656:1	1480:1	
Mammography screening (%) Mental health providers (ratio)	80.0	_*	73.7	72.7	
	2049:1	_·· ↑*	561:1	470:1	
Primary care physicians (ratio) Uninsured (%)	3190:1 8.0	<u> </u>	1307:1 8.0	1320:1 11.0	
Offilisuled (%)	6.0	-	0.0	11.0	Children in
Socio-Economic/Demographic					Poverty
Children in poverty (%)	20.2	*	22.4	20.0	Rate > OH & US
Population that is 65 and older (%)	29.3 16.5	 ↑*	22.1 14.5	20.0 16.0	rates
Population that is 65 and older (%) Population below 18 years of age (%)	23.9	<u> </u>	23.0	22.3	
rupulation below to years of age (%)	23.9	-	23.0	22.3	
Source data range: 2014-2017					
*=higher than state and national averages					
g and the fractional avoidages					

Community Need Index

A high CNI score (3.4 to 5.0) is an indicator for socioeconomic variation, barriers to care, and an increased need for health care services. There are 3 ZIP Codes with higher CNI scores: 43106 (3.8); 43160 (3.6), and 43128 (3.4).

3/25/2018 CNI





© 2018 Dignity Health



GREENE COUNTY, OHIO

Xenia is the county seat of Greene County. The rate of depression is decreasing, and the number of mental health providers have increased. Despite this, drug poisoning deaths are increasing, more students are reporting marijuana use, and the binge drinking rates are higher than the Ohio and U.S. averages. Two ZIP Codes have increased CNI scores: 45324 and 45385.

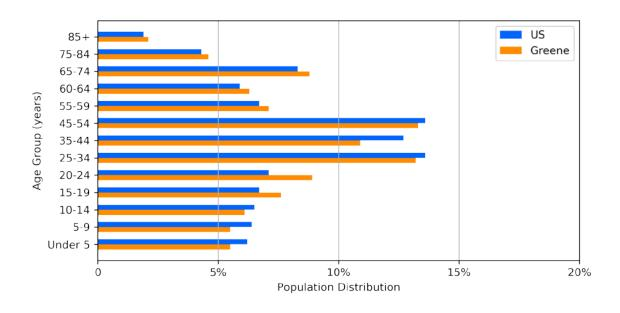
There are no sidewalks in our neighborhood and so no place for my kids to ride their bikes or for people to exercise.

Greene County resident

Population Chart

The following is a population chart for Greene County from years 2012-2016.

FIGURE 43. GREENE COUNTY POPULATION



Consensus on Priorities

Obesity was an overt and implicit concern. It was a high priority at the meeting and in the consumer surveys. Agencies had Healthy food/Nutrition as their 2nd highest priority, and Greene County Public Health had Chronic disease as one of its top 4 priorities. Obesity is a contributing factor for several chronic diseases, such as heart disease, diabetes, and cancer. Access to healthy good and nutritional

guidance are important to maintaining a health weight. Access to care was of top importance at the meeting and in consumer and agency surveys. Discrimination was mentioned specifically at the meeting and in consumer surveys. Substance abuse was mentioned at the meeting and by agencies.

Top Causes of Death

The top causes of death for 2016 were, in descending order:

- Atherosclerotic heart disease
- Alzheimer's disease
- Lung cancer

Priorities from Community Meeting on May 17, 2018

A total of fifteen people contributed votes to identify a total of eight priorities. Below are the topics receiving 5% of the vote; mental health is included since it has been a major regional issue. An issue not captured in the priorities was child safety. It was a topic of discussion and agreement, especially concerned with child abduction and human trafficking. (Ohio ranks 4th in the nation for most reported cases of human trafficking.)⁴⁷

TABLE 95. GREENE COUNTY: MEETING PRIORITIES

Priority	# Votes	% Votes
Access (Transportation, 4)	7	29.2%
Social Determinants of Health (Environment, 3; Discrimination, 3)	6	25.0%
Obesity	4	16.7%
Health education/Promotion	3	12.5%
Substance abuse	2	8.3%
Mental health	1	4.2%

Survey Responses

Below are the most frequent responses from individual consumers, living in Greene County, who completed a survey between 6/19/18 and 8/3/18. Eight people participated. Respondents all answered the question, "Given the health issues facing the community, which ones would be your top priorities?" They mentioned 10 health and/or health-related issues of particular concern to them. The following table contains the issues that they prioritized.

⁴⁷ Naquin, S. (2018). State invests more into ending human trafficking as Ohio ranks 4th in most reported cases. ABC 6. May 23. Accessed 11/10/18 t https://abc6onyourside.com/news/local/state-invests-more-into-ending-human-trafficking-as-ohio-ranks-4th-in-most-reported-cases

TABLE 96. GREENE COUNTY: CONSUMER PRIORITIES

Priority	# Mentions	% Mentions
Obesity	2	20%
Mental health	2	20%
Substance abuse (Opioids, 2)	2	20%
Access to care	1	10%
Communicable disease	1	10%
Discrimination	1	10%
Parenting/Family	1	10%

Six organizations serving Greene County residents, especially vulnerable populations, responded with their priorities. Their priorities are listed below.

TABLE 97. GREENE COUNTY: AGENCY PRIORITIES

Priority	# Mentions	% Mentions
Access to care	3	33%
Healthy food/Nutrition	2	22%
Mental health	1	11%
Physical activity	1	11%
Substance abuse	1	11%
Community collaboration	1	11%

Response from Health Department

Greene County Public Health provided its health priorities for the community:

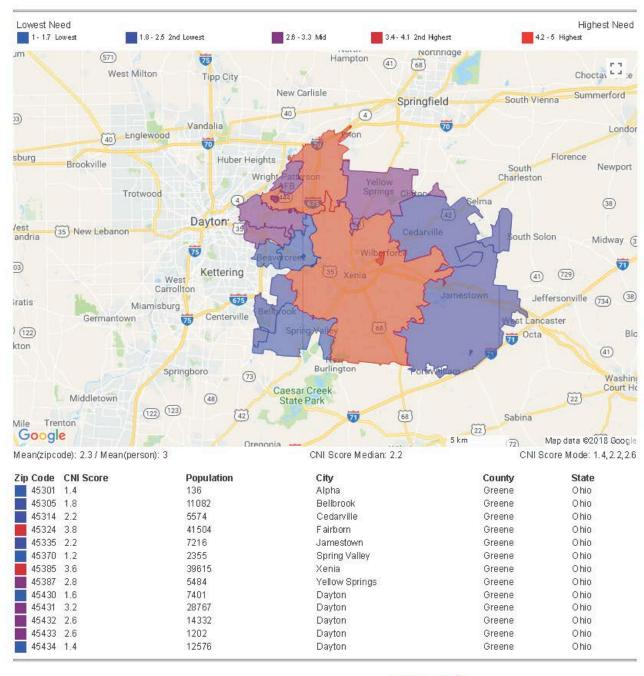
- Maternal child health
- Injury prevention
- Chronic disease
- Substance abuse

Measure/Indicator Health Outcomes Ancer mortality, Breast (rate per 100,000) Ancer mortality, Colon & Rectum (rate per 100,000) Ancer mortality, Lung (rate per 100,000) Ancer mortality, Overall (rate per 100,000) Ancer mortality, Overall (rate per 100,000) Ancer mortality (rate per 100,000, 1-17 yrs.) Ancer mortality (rate per 100,000, 1-17 yrs.) Ancer mortality (rate per 100,000, 1-17 yrs.) Ancer mortality (rate per 100,000) Ancer mortality (rate per 100,000)	21.1 15.4 38.2 155.3 22.8 224.6 10.5 162.5 4.3 52.4 7.6		22.2 15.5 48.2 174.3 20.1 316.1 11.1 188.4	20.2 14.0 39.4 157.1 19.9 270.9 10.7	Top Causes of Death Heart Disease Alzheimer's Lung Cancer
cancer mortality, Breast (rate per 100,000) cancer mortality, Colon & Rectum (rate per 100,000) cancer mortality, Lung (rate per 100,000) cancer mortality, Overall (rate per 100,000) child mortality (rate per 100,000, 1-17 yrs.) chronic Lower Respiratory Disease (CLRD) deaths age 65 and p (rate per 100,000) ciabetes (%) leart Disease Deaths (rate per 100,000) ciant Mortality (rate per 1,000 live births) cipiny Deaths (rate per 100,000)	15.4 38.2 155.3 22.8 224.6 10.5 162.5 4.3 52.4	- - -*	15.5 48.2 174.3 20.1 316.1 11.1	14.0 39.4 157.1 19.9 270.9 10.7	Death Heart Disease Alzheimer's
cancer mortality, Breast (rate per 100,000) cancer mortality, Colon & Rectum (rate per 100,000) cancer mortality, Lung (rate per 100,000) cancer mortality, Overall (rate per 100,000) child mortality (rate per 100,000, 1-17 yrs.) chronic Lower Respiratory Disease (CLRD) deaths age 65 and p (rate per 100,000) ciabetes (%) leart Disease Deaths (rate per 100,000) ciant Mortality (rate per 1,000 live births) cipiny Deaths (rate per 100,000)	15.4 38.2 155.3 22.8 224.6 10.5 162.5 4.3 52.4	- - -*	15.5 48.2 174.3 20.1 316.1 11.1	14.0 39.4 157.1 19.9 270.9 10.7	Death Heart Disease Alzheimer's
cancer mortality, Colon & Rectum (rate per 100,000) cancer mortality, Lung (rate per 100,000) cancer mortality, Overall (rate per 100,000) child mortality (rate per 100,000, 1-17 yrs.) chronic Lower Respiratory Disease (CLRD) deaths age 65 and p (rate per 100,000) cliabetes (%) leart Disease Deaths (rate per 100,000) cliant Mortality (rate per 1,000 live births) coloring product of the per 100,000)	15.4 38.2 155.3 22.8 224.6 10.5 162.5 4.3 52.4	- - -*	15.5 48.2 174.3 20.1 316.1 11.1	14.0 39.4 157.1 19.9 270.9 10.7	Death Heart Disease Alzheimer's
cancer mortality, Lung (rate per 100,000) cancer mortality, Overall (rate per 100,000) child mortality (rate per 100,000, 1-17 yrs.) chronic Lower Respiratory Disease (CLRD) deaths age 65 and p (rate per 100,000) cliabetes (%) leart Disease Deaths (rate per 100,000) cliant Mortality (rate per 1,000 live births) conjury Deaths (rate per 100,000)	38.2 155.3 22.8 224.6 10.5 162.5 4.3 52.4	- - -* -	48.2 174.3 20.1 316.1 11.1	39.4 157.1 19.9 270.9 10.7	Death Heart Disease Alzheimer's
cancer mortality, Overall (rate per 100,000) child mortality (rate per 100,000, 1-17 yrs.) chronic Lower Respiratory Disease (CLRD) deaths age 65 and p (rate per 100,000) cliabetes (%) leart Disease Deaths (rate per 100,000) cliant Mortality (rate per 1,000 live births) clinity Deaths (rate per 100,000)	155.3 22.8 224.6 10.5 162.5 4.3 52.4	_* - -	174.3 20.1 316.1 11.1	157.1 19.9 270.9 10.7	Heart Disease Alzheimer's
child mortality (rate per 100,000, 1-17 yrs.) Chronic Lower Respiratory Disease (CLRD) deaths age 65 and p (rate per 100,000) Clabetes (%) Leart Disease Deaths (rate per 100,000) Clant Mortality (rate per 1,000 live births) Clayy Deaths (rate per 100,000)	224.6 10.5 162.5 4.3 52.4	_* - -	20.1 316.1 11.1	19.9 270.9 10.7	- Alzheimer's
thronic Lower Respiratory Disease (CLRD) deaths age 65 and p (rate per 100,000) viabetes (%) leart Disease Deaths (rate per 100,000) viant Mortality (rate per 1,000 live births) vijury Deaths (rate per 100,000)	224.6 10.5 162.5 4.3 52.4	-	316.1 11.1	270.9 10.7	
p (rate per 100,000) plabetes (%) leart Disease Deaths (rate per 100,000) rifant Mortality (rate per 1,000 live births) njury Deaths (rate per 100,000)	224.6 10.5 162.5 4.3 52.4	-	11.1	10.7	Lung Cancer
viabetes (%) leart Disease Deaths (rate per 100,000) ofant Mortality (rate per 1,000 live births) onjury Deaths (rate per 100,000)	10.5 162.5 4.3 52.4	-	11.1	10.7	_
leart Disease Deaths (rate per 100,000) nfant Mortality (rate per 1,000 live births) njury Deaths (rate per 100,000)	162.5 4.3 52.4	-			
nfant Mortality (rate per 1,000 live births) njury Deaths (rate per 100,000)	4.3 52.4	-	188.4	147	
njury Deaths (rate per 100,000)	52.4	-			_
			7.2	5.9	_
	7.6	-	61.2	45.3	Mental Health
ow birthweight (%)	_	-	8.5	8.2	Depression % &
reterm Birth (%)	10.3	-	10.3	9.6	ratio of mental
oor physical health days (last 30 days)	3.5	-	4.0	3.9	- health providers
oor mental health days (last 30 days)	3.1	-	4.0	3.7	- better than OH & US
troke Deaths (rate per 100,000)	33.1	-	40.6	37.5	- Dellei lian on a os
Haalth Bahasiana					
Health Behaviors dult Obesity (%)	22 5	_	30.6	20.2	
dult Smoking (%)	22.5	-		29.2	Child Mortality
	15.2	*	22.0	16.5	
Icohol-impaired driving deaths (%)	37.0		34.0	30.0	Rate higher than
Sonorrhea incidence (%)	96.7	-	176.8	145.8	OH & US
flotor vehicle crash deaths (rate per 100,000)	8.0	-	10.3	11.5	
hysical inactivity (%)	19.4		26.4	25.2	
Substance Abuse/Mental Health					0
inge drinking (%)	22.1	*	18.1	16.6	Substance
Pepression (%)	12.3	-	18.5	17.1	Abuse
rug poisoning deaths (rate per 100,000)	23.2	-	26.2	14.6	Drug poisoning
entanyl & related drug OD deaths (rate per 100,000)	8.4	-	9.0	2.6	deaths up.
leroin poisoning overdose deaths (rate per 100,000)	6.6	-	10.9	3.5	44% increase in
tudent marijuana use (%)	18.4	-*	6.2	14.5	students using
uicide (rate per 100,000)	13.4	*	13.3	13.0	marijuana.
Access to Olivinal Core					Binge drinking
Access to Clinical Care pentists (ratio)	1210:1		1656:1	1480:1	higher than OH &
fammography screening (%)	66.7	-	68.4	65.5	_ US rates.
faminography screening (%) Mental health providers (ratio)		-			
	489:1	<u></u>	561:1	470:1	_
rimary care physicians (ratio) Ininsured (%)	1100:1	-	1307:1	1320:1	-
ninsureu (%)	4.7	-	7.6	11.8	Duardalana
Socio-Economic/Demographic					Providers Potios bottor than
Children in poverty (%)	18.0	_	22.1	21.2	Ratios better than
frican American (%)	7.0	-	12.1	12.3	- OH ratios
opulation that is 65 and older (%)	15.5	*	23.0	22.3	_
opulation tracts of and older (%) opulation below 18 years of age (%)	20.8	*	14.5	16.0	_
opulation below to years or age (70)	20.0		14.3	10.0	
l = Unavailable, unreliable, or suppressed due to small numbers	s. Source data	range: 2014	-2017		
= Higher than state and national rates					

Community Need Index

A high CNI score (3.4 to 5.0) is an indicator for socioeconomic variation, barriers to care, and an increased need for health care services. Two ZIP Codes in Greene Countyhave higher scores: 45324 (3.8) and 45385 (3.6).





© 2018 Dignity Health

HAMILTON COUNTY, OHIO

Hamilton County is the most populated County in the region and is home to the largest city, Cincinnati. The County continues to struggle with higher than average rates of poverty, infant mortality, homicide, and sexually transmitted diseases. Community collaborations are addressing infant mortality and the heroin epidemic. There is an above average number of children living in the County and a high number of children living in poverty. Hamilton County is one of the 8 counties with an increase in unacceptable ozone levels, from 5 days to 12 days. Of the County's 51 ZIP Codes, 27 have elevated CNI Scores, indicating the likelihood of health disparities. In addition to the community meeting at the Urban League, the Cincinnati Health Department hosted 3 additional community meetings, and the CHNA team conducted an additional meeting around LGBTQ+ issues (summarized in the Urban Health chapter). Hamilton County Public Health contributed 666 resident surveys as part of its WeTHRIVE! initiative. These residents lived outside the City of Cincinnati but within Hamilton County.

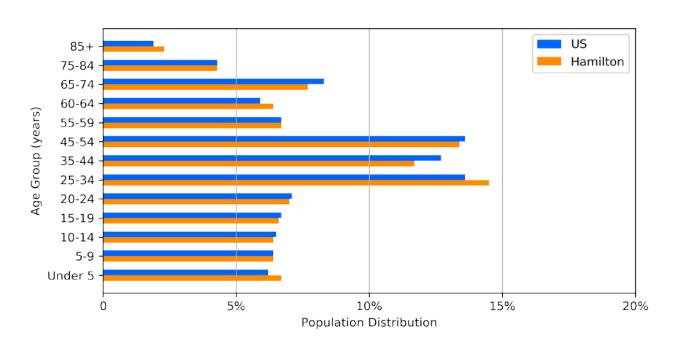
You can't get fresh produce, but you can get all the alcohol you want.

- Hamilton County consumer

Population Chart

The following is a population chart for Hamilton County from years 2012-2016.

FIGURE 44. HAMILTON COUNTY POPULATION



Consensus on Priorities

For Hamilton County, the consultants had input from 4 health departments and WeTHRIVE! survey respondents as well as the meetings, consumer surveys, and agency surveys. Substance abuse, specifically addiction, was on each group's list of priorities, and it was in top place for each source except the meeting attendees. Mental health was a shared priority at the meeting, on consumer surveys, and with health departments. Access to care was the next highest shared priority for every group, except the WeTHRIVE! respondents. Transportation was a major topic at the meeting. Chronic disease was a topranked priority for health departments and on consumer and agency surveys. Social Determinants of Health were discussed broadly at the meeting and echoed on the agency surveys. Some sub-categories of SDHs attracted so many votes at the meeting, that they are listed separately, such as Poverty and Discrimination. The health of infants concerned both agencies and health departments. Access, availability, and affordability of healthy food and nutrition information were mentioned on consumer surveys and at the meeting. The discussion included the topics of food insecurity and food deserts.

Top Causes of Death

The top causes of death for 2016 were, in descending order:

- Lung cancer
- Atherosclerotic heart disease
- Dementia, unspecified
- · Accidental poisoning by and exposure to narcotics and hallucinogens, not elsewhere classified
- Alzheimer's disease

Priorities from Community Meeting on June 12, 2018

Twenty-seven people contributed votes to identify a total of 44 priorities. Below are the topics receiving the most votes.

TABLE 98. HAMILTON COUNTY: MEETING PRIORITIES

Priority	# Votes	% Votes
Social Determinants of Health (Education/Literacy = 9,		
Housing = 8, Environment = 6, Employment = 5), not	37	18.4%
including Poverty or Discrimination		
Mental Health (ACEs = 6, Suicide = 2)	26	12.9%
Access (Transportation = 15)	25	12.4%
Healthy Food/Nutrition	16	8.0%
Discrimination (Racism=6)	14	7.0%
Health education/Promotion	12	6.0%
Poverty	11	5.5%
Substance abuse	8	4.0%

Survey Responses

Below are the most frequent responses from individual consumers, living in Hamilton County, who completed a survey 5/14/18 and 8/3/18. 434 people participated. Respondents all answered the question, "Given the health issues facing the community, which ones would be your top priorities?" They mentioned 68 health and/or health-related issues of particular concern to them. The following table contains the issues that received more than 5% of all mentions.

TABLE 99. HAMILTON COUNTY: CONSUMER PRIORITIES

Priority	# Mentions	% Mentions
Substance abuse	72	19.94%
Chronic disease	69	19.11%
Access to care	44	12.19%
Mental health	32	8.86%
Healthy behaviors	22	6.09%
Healthy food/Nutrition	20	5.54%

Hamilton County Public Health shared resident responses from its WeTHRIVE! survey. There were 666 responses of which 558 expressed a health or health-related concern. (Not included were concerns about code enforcement, general civic matters, private property complaints, general public services, or staffing.)

TABLE 100. HAMILTON COUNTY: WETHRIVE! RESULTS

Priority	# Mentions	% Mentions
Drugs	202	16%
Crime	147	12%
Recreation activities	108	9%
Care for children	102	8%
Public safety	91	7%
Traffic & sidewalks (with focus on safety)	74	6%

Thirty-four organizations serving County residents, especially vulnerable populations, responded with their priorities. The priorities that received more than 5% of mentions are listed below.

TABLE 101. HAMILTON COUNTY: AGENCY PRIORITIES

Priority	# Mentions	% Mentions
Substance abuse	17	21%
Chronic disease	14	17%
Social Determinants of Health	10	12%
Infant mortality	9	11%
Access to care	8	10%

Responses from Health Departments

There were 4 categories where these 4 health departments agreed. The largest area of agreement was Addiction. The next 4 were prioritized by 2 health departments: Mental health; Maternal, infant & child health and/or Infant mortality; Chronic disease and/or Obesity; and Access to care (healthcare in general for Springdale and oral health for Hamilton County.)

TABLE 102. HAMILTON COUNTY: HEALTH DEPARTMENT PRIORITIES

	Addiction	Mental health	Mat., infant & child health/Infant mortality	Chronic disease/	Access to care
Hamilton County	1	1	1	1	1
City of Cincinnati	1	1	1	1	
City of Norwood	1				
City of Springdale	1				1

Systems not speaking to each other end up sending people from here to there to here to there.

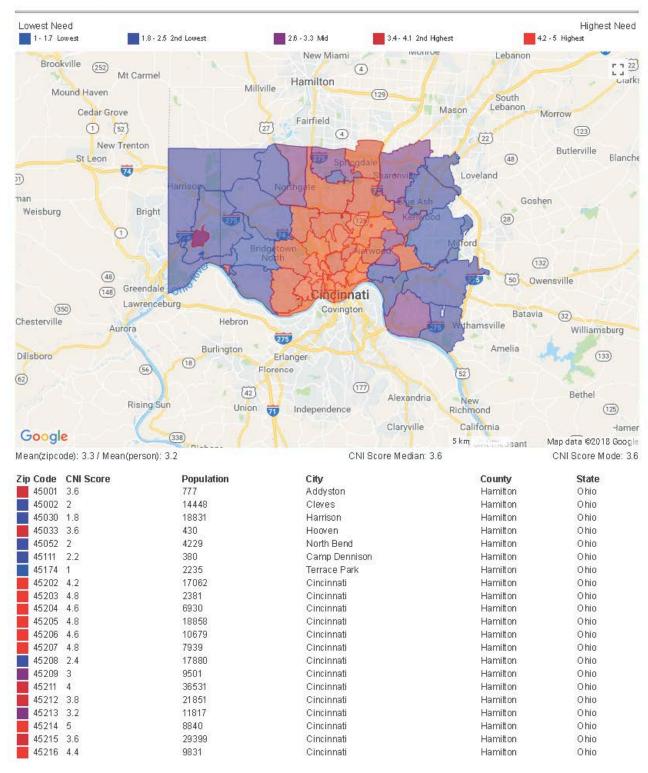
- Hamilton County consumer

Note:

There is a separate snapshot for the City of Cincinnati in the Urban Health chapter.

Measure/Indicator	County	Trend	State	U.S.	
	County	TTCHG	State	0.5.	
Health Outcomes					
Cancer mortality, Breast (rate per 100,000)	24.4	*	22.2	20.2	
Cancer mortality, Lung (rate per 100,000)	50.6	_*	48.2	39.4	Top Causes of
Cancer mortality, Overall (rate per 100,000)	179.1	_*	174.3	157.1	Death
Cancer mortality, Colon & Rectum (rate per 100,000)	17.3	-*	15.5	14.0	Lung Cancer
Child mortality (rate per 100,000, 1-17 yrs.)	23.7	*	20.1	19.9	Heart Disease
Chronic Lower Respiratory Disease (CLRD) deaths age 65 and	271.8	_			Dementia
ıp (rate per 100,000)			316.1	270.9	Dementia
Diabetes (%)	12.1	*	11.1	10.7	
Heart Disease Deaths (rate per 100,000)	174.1	-	188.4	167	
nfant Mortality (rate per 1,000 live births)	9.0	*	7.2	5.9	
njury Deaths (rate per 100,000)	63.8	_*	61.2	45.3	Injury Death
ow birthweight (%)	9.4	*	8.5	8.2	Rate is rising and
Preterm Birth (%)	10.7	*	10.3	9.6	higher than OH ar
Stroke Deaths (rate per 100,000)	49.3	*	40.6	37.5	US rates
Haaldh Dahaadana					USTales
Health Behaviors					
Adult Obesity (%)	29.1	-	30.6	29.2	
Adult Smoking (%)	22.9	*	22.0	16.5	
Adults with high blood pressure (% Yes)	34.3	*	33.9	32.0	
Alcohol-impaired driving deaths (%)	38.0	-*	34.0	30.0	Drug ODs
Chlamydia incidence (rate per 100,000)	858.1	_*	521.6	497.3	Deaths rising and
Gonorrhea incidence (%)	355.5	_*	176.8	145.8	higher than OH ar
HIV prevalence (rate per 100,000)	369.1	_*	199.5	305.2	US for drug
Homicide (rate per 100,000)	9.8	*	5.9	5.5	poisoning, heroin
Motor vehicle crash deaths (rate per 100,000) Physical inactivity (%)	7.1 24.5	-	10.3 26.4	11.5 25.2	Fentanyl
· ·	24.5	-	20.4	25.2	-
Substance Abuse/Mental Health					
Depression (%)	18.5	-	18.5	17.1	
Orug poisoning deaths (rate per 100,000)	35.5	_*	26.2	14.6	
entanyl & related drug OD deaths (rate per 100,000)	15.0	-*	9.0	2.6	STIs
Heroin poisoning overdose deaths (rate per 100,000)	21.4	_*	10.9	3.5	Rising rates of
Prescription opioid overdose deaths (rate per 100,000)	7.4	*	5.9	4.0	chlamydia,
Suicide (rate per 100,000)	12.6	-	13.3	13.0	gonorrhea & HIV a
Access to Clinical Care					> OH & US
Dentists (ratio)	1380:1	-	1656:1	1480:1	
Mammography screening (%)	67.5	-	68.4	65.5	
Mental health providers (ratio)	415:1	\downarrow	561:1	470:1	
Primary care physicians (ratio)	920:1	→	1307:1	1320:1	Children
Jninsured (%)	7.9	_	7.6	11.8	Large population
Casia Fassassia/Dassassusassia					under 18 and hig
Socio-Economic/Demographic	26.1	*	22.1	21.2	percentage living
Children in poverty (%)	20.1	•	22.1 3.5	21.2 17.3	poverty
Hispanic (%) African American (%)	25.7		12.1	17.3	Povorty
Population that is 65 and older (%)	14.2		23.0	22.3	
Population tracts of and older (%) Population below 18 years of age (%)	23.3	*	14.5	16.0	
= Higher than state and national rates. Source data range: 201	4-2017. U = U	navailable or	unreliable da	nta	
Comn	nunity Ne	ed Index	(





45217 4	6557	Cincinnati	Hamilton	Ohio
45218 2.4	3798	Cincinnati	Hamilton	Ohio
45219 4.2	16953	Cincinnati	Hamilton	Ohio
45220 3.6	14964	Cincinnati	Hamilton	Ohio
45223 4.6	12272	Cincinnati	Hamilton	Ohio
45224 4	19077	Cincinnati	Hamilton	Ohio
45225 5	9009	Cincinnati	Hamilton	Ohio
45226 2.4	5992	Cincinnati	Hamilton	Ohio
45227 3.6	18323	Cincinnati	Hamilton	Ohio
45229 4.8	13148	Cincinnati	Hamilton	Ohio
45230 2.6	27983	Cincinnati	Hamilton	Ohio
45231 3.4	42342	Cincinnati	Hamilton	Ohio
45232 4.8	7224	Cincinnati	Hamilton	Ohio
45233 1.8	16148	Cincinnati	Hamilton	Ohio
45236 2.8	24701	Cincinnati	Hamilton	Ohio
45237 4.2	20257	Cincinnati	Hamilton	Ohio
45238 3.6	45806	Cincinnati	Hamilton	Ohio
45239 3.8	27846	Cincinnati	Hamilton	Ohio
45240 3.2	27005	Cincinnati	Hamilton	Ohio
45241 2.6	23303	Cincinnati	Hamilton	Ohio
45242 2	21359	Cincinnati	Hamilton	Ohio
45243 1.4	14178	Cincinnati	Hamilton	Ohio
45244 1.8	28668	Cincinnati	Hamilton	Ohio
45246 3.6	15515	Cincinnati	Hamilton	Ohio
45247 2	22981	Cincinnati	Hamilton	Ohio
45248 1.4	25433	Cincinnati	Hamilton	Ohio
45249 2.4	13576	Cincinnati	Hamilton	Ohio
45251 2.8	21862	Cincinnati	Hamilton	Ohio
45252 1.8	4656	Cincinnati	Hamilton	Ohio
45255 2.2	21660	Cincinnati	Hamilton	Ohio



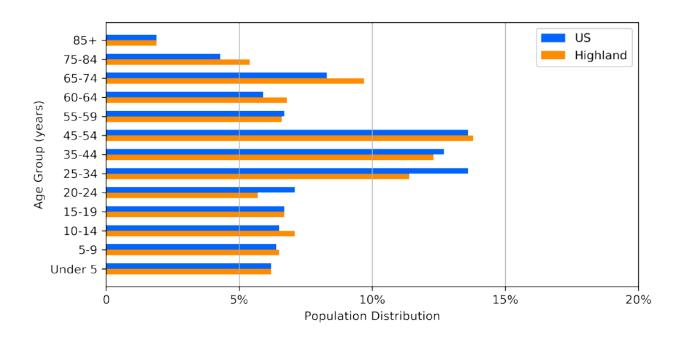
HIGHLAND COUNTY, OHIO

Highland County is named for its hilly terrain and is located in Appalachia. The county seat is Hillsboro. The overall heart disease rate is increasing steadily and is higher than the Ohio and U.S. averages. The number of children living in poverty is 50% higher than the Ohio and U.S. rates. The rates of depression and suicide are above the Ohio and U.S. rates, and there are few mental health providers. Two ZIP Codes have elevated CNI scores, indicating the likelihood of health disparities: 45123 and 45133.

Population Chart

The following is a population chart for Highland County from years 2012-2016.

FIGURE 45. HIGHLAND COUNTY POPULATION



Consensus on Priorities

Substance abuse was identified as a top health priority among all groups for Highland County. The health department prioritized Obesity, which can be a contributing factor to Chronic diseases – prioritized in agency and consumer surveys. All other shared priorities only had agreement of two primary sources. Meeting attendees and consumer surveys agreed that mental health and child health/care for children were important. Consumer surveys and the health department agreed on emphasizing Healthy behaviors, especially use of tobacco. Access to care was the top priority at the meeting and the third highest priority for agencies.

Top Causes of Death

The top causes of death for 2016 were, in descending order:

- Acute myocardial infarction (heart attack)
- Chronic Obstructive Pulmonary Disease
- Lung cancer

Priorities from Community Meeting on May 1, 2018

Two attendees came to the Highland County YMCA in Hillsboro OH to offer their insights into the health needs of the County. Here are their priorities, below.

TABLE 103. HIGHLAND COUNTY: MEETING PRIORITIES

Priority	# Votes	% Votes
Access to care	4	40%
Mental health	2	20%
Substance abuse	2	20%
Care for children	2	20%

Survey Responses

Below are the most frequent responses from individual consumers, living in Highland County, who completed a survey in June 2018. Eight people participated. Respondents all answered the question, "Given the health issues facing the community, which ones would be your top priorities?" They mentioned eleven health and/or health-related issues of particular concern to them. The following table contains the issues that received more than 5% of all mentions.

TABLE 104. HIGHLAND COUNTY: CONSUMER PRIORITIES

Priority	# Mentions	% Mentions
Substance abuse	3	27.27%
Mental health	3	27.27%
Healthy behaviors	2	18.18%
Healthy food/Nutrition	1	9.09%
Chronic disease	1	9.09%
Child health	1	9.09%

Ten organizations serving County residents, especially vulnerable populations, responded with their priorities. The priorities that received more than 5% of mentions are listed below.

TABLE 105. HIGHLAND COUNTY: AGENCY PRIORITIES

Priority	# Mentions	% Mentions
Chronic disease	10	48%
Substance abuse	5	24%
Access to care	2	10%
Social Determinants of Health	2	10%
Community collaboration	1	5%
Wellness	1	5%

Response from Health Department

Highland County Public Health provided its health priorities for the community:

- Opiates
- Obesity
- Tobacco

Providing opportunities for

ALL children to exercise, play sports, etc.

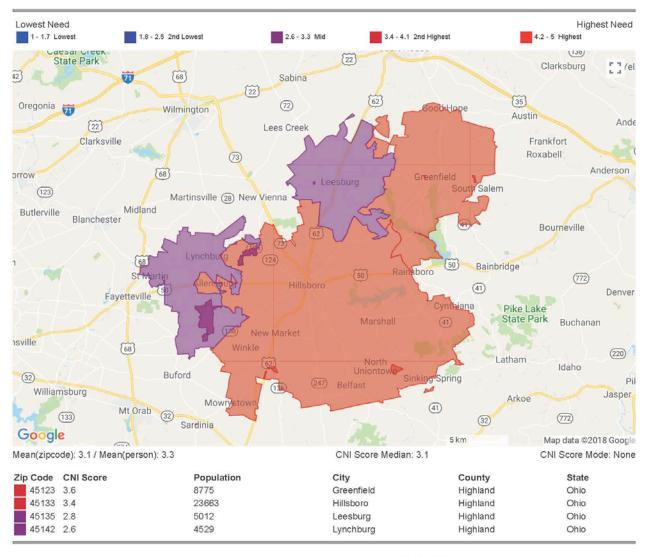
- Highland County agency

Highland County Health Snapshot				Pop.: 43,029	
Measure/Indicator	County	Trend	State	U.S.	
Health Outcomes					
Cancer mortality, Breast (rate per 100,000)	19.9	1	22.4	20.2	
Cancer mortality, breast (rate per 100,000) Cancer mortality, Lung (rate per 100,000)	52.1	\	49.6	39.4	
Cancer mortality, Overall (rate per 100,000)	171.7	<u> </u>	174.3	157.1	Top Causes of
Childhood asthma (%)	12.3	*	11.0	8.4	Death
Chronic Lower Respiratory Disease (CLRD) deaths age 65	12.0		11.0	0.4	Heart Disease
and up (rate per 100,000)	436.8	*	316.1	270.9	Cancer
Diabetes (%)	12.0	*	11.1	10.7	
Heart Disease Deaths (rate per 100,000)	251.5	↑*	188.4	167.0	
Infant Mortality (rate per 1,000 live births)	10.0	<u>†</u> *	7.2	5.9	
Injury Deaths (rate per 100,000)	53.0	.l.	61.2	45.3	
Low birthweight (%)	9.0	*	8.5	8.2	Heart Disease
Preterm Birth (%)	9.8	-	10.3	9.6	Deaths
Poor physical health days (last 30 days)	4.3	↓*	4.0	3.9	Increasing
Poor mental health days (last 30 days)	4.2	*	4.0	3.7	steadily; > than
Stroke Deaths (rate per 100,000)	49.6	↑ *	40.6	37.5	OH & US
Health Behaviors					
Adult Obesity (%)	31.0	*	30.6	29.2	
Adult Smoking (%)	22.0	ı	22.0	16.5	
Alcohol-impaired driving deaths (%)	40.0	*	34.0	30.0	STD Rates
Chlamydia incidence (rate per 100,000)	241.7	-	521.6	497.3	Chlamydia and HIV
Excessive drinking (%)	16.0	-	18.1	16.6	,
HIV prevalence (rate per 100,000)	50.0	-	199.5	305.2	rates much lower
Motor vehicle crash deaths (rate per 100,000)	16.0	*	10.3	11.5	than OH & US
Physical inactivity (%)	26.0		26.4	25.2	
Substance Abuse/Mental Health					
Depression (%)	20.0	*	18.5	17.1	
Drug overdose mortality rate (per 100,000)	21.5	1	26.2	17.0	Providers
Suicide (rate per 100,000)	19.6	*	13.3	13.4	Primary care and
Sales (I.a.i.s pol. 1.00 ,000)					mental health
Access to Care					provider ratios
Dentists (ratio)	2150:1	_*	1656:1	1480:1	much higher than
Mammography screening (%)	75.3	^ *	73.7	72.7	OH & US
Mental health providers (ratio)	2040:1	*	561:1	470:1	
Primary care physicians (ratio)	3070:1		1307:1	1320:1	
Uninsured (%)	7.7		8.0	11.0	Children in
					Poverty
Socio-Economic/Demographic					Rate decreasing
Children in poverty (%)	30.0	↓*	22.1	21.2	but 50% higher
African American (%)	1.4	-	12.1	12.4	than OH & US rate
Population that is 65 and older (%)	17.7	*	14.5	16.0	than On a US fale
Population below 18 years of age (%)	24.0	*	23.0	22.3	
Source data range: 2014-2017					
*=higher than state and national rate or %					

Community Need Index
A high CNI score (3.4 to 5.0) is an indicator for socioeconomic variation, barriers to care, and an increased need for health care services.
Zip Code 45123 has a score of 3.6 and Zip Code 45133 has a score of 3.4.

3/27/2018 CNI







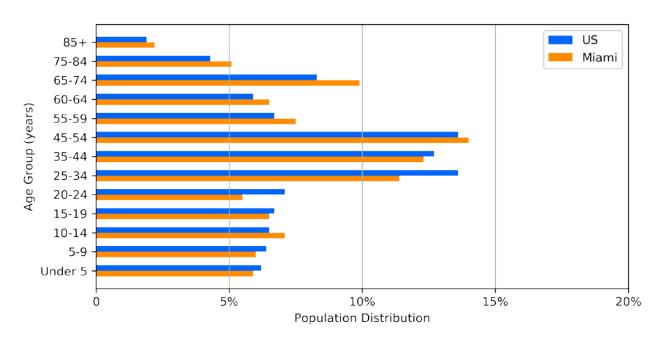
MIAMI COUNTY, OHIO

Miami County is located on the western side of Ohio. The county seat is Troy. Lung, colon and pancreas cancer deaths are rising and higher than the Ohio and U.S. rates. Although the adult smoking and obesity rates are above average, they are declining. The rate of Naloxone administration has increased by 544% in the past three years and is double the Ohio average. Miami County was one of the 8 counties where there was an increase in the number of days with an unacceptable ozone level. It is also one of the few Ohio counties without a 2-1-1 information and referral service. The ZIP Code of 45356 in Piqua has a high CNI score.

Population Chart

The following is a population chart for Miami County from years 2012-2016.

FIGURE 46. MIAMI COUNTY POPULATION



Consensus on Priorities

There is limited consensus on the priorities for Miami County, as the primary sources had a range of responses. The public health, agency, and consumer surveys identified mental health and substance abuse, specifically addiction, as top priorities. Chronic disease was identified on the health department and consumer surveys. Parenting/Family issues were identified as a priority area at the community meeting as well as from the consumer survey. There was considerable discussion at the meeting on the need to educate and support families in order to help their children.

Top Causes of Death

The top causes of death for 2016 were, in descending order:

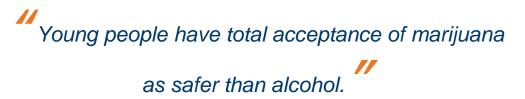
- Lung cancer
- Dementia, unspecified
- Atherosclerotic heart disease
- Chronic Obstructive Pulmonary Disease

Priorities from Community Meeting on May 10, 2018

Six people identified 2 top priorities.

TABLE 106. MIAMI COUNTY: MEETING PRIORITIES

Priority	# Votes	% Votes
Parenting/Family	7	77.8%
Healthy food/Nutrition	2	22.2%



- Miami County consumer

Survey Responses

Below are the most frequent responses from individual consumers, living in Miami County, who completed a survey between 6/10/18 and 8/3/18. Eleven people participated. Respondents all answered the question, "Given the health issues facing the community, which ones would be your top priorities?" They mentioned 12 health and/or health-related issues of particular concern to them. The following table contains the issues that received more than 2 mentions.

TABLE 107. MIAMI COUNTY: CONSUMER PRIORITIES

Priority	# Mentions	% Mentions
Chronic disease	3	23.08%
Substance abuse	3	23.08%
Parenting/Family	2	15.38%

Seven organizations serving County residents, especially vulnerable populations, responded with their priorities. The priorities that received more than 5% of mentions are listed below.

TABLE 108. MIAMI COUNTY: AGENCY PRIORITIES

Priority	# Mentions	% Mentions
Substance abuse	4	33%
Access to care	3	25%
Mental health	2	17%

Response from Health Department

Miami County Public Health provided its health priorities for the community:

- Chronic disease
- Mental health and addiction
- Maternal and family health

"There are even higher deductibles and co-pays for substance abuse and mental health services."

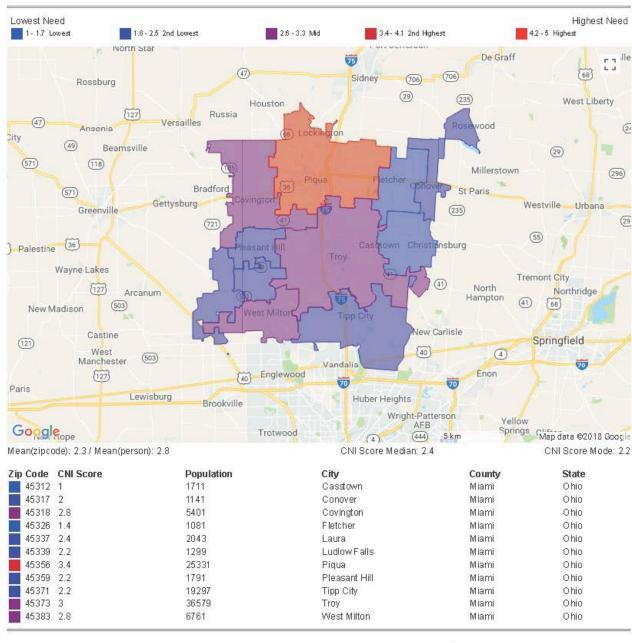
- Miami County consumer

Measure/Indicator	County	Trend	State	U.S.	
Health Outcomes					
Cancer mortality, Breast (rate per 100,000)	20.0	1	22.2	20.2	
Cancer mortality, Breast (rate per 100,000) Cancer mortality, Lung (rate per 100,000)	51.4	\ ↑*	48.2	39.4	Ton Courses o
Cancer mortality, Overall (rate per 100,000)	175.8	<u>_</u>	174.3	157.1	Top Causes o
Cancer mortality, overall (rate per 100,000) Child mortality (rate per 100,000, 1-17 yrs.)	23.3	*	20.1	19.9	- Death
Chronic Lower Respiratory Disease (CLRD) deaths age 65 and			20.1		 Lung Cancer
up (rate per 1000,000)	279.1	↑	316.1	270.9	Dementia
	13.1	↑ *	11.1	10.7	Heart Disease
Diabetes (%)	205.6	<u> </u>	188.4	167	-
Heart Disease Deaths (rate per 100,000) Infant Mortality (rate per 1,000 live births)	3.6		7.2	5.9	_
	60.4	<u> </u>	61.2	45.3	-
Injury Deaths (rate per 100,000) Low birthweight (%)	5.8		8.5	8.2	Poor/Fair
Preterm Birth (%)	8.3	1	10.3	9.6	Health
Poor physical health days (last 30 days)	2.8	<u> </u>	4	3.9	_
Poor mental health days (last 30 days)	3.5	I I	4	3.7	Responses
Stroke Deaths (rate per 100,000)	43.4	`	40.6	37.5	increased 84%
Stoke Deaths (rate per 100,000)	10.1	· ·	10.0	37.0	
Health Behaviors					
Adult Obesity (%)	31.3	↓*	30.6	29.2	0
Adult Smoking (%)	23.3	↓*	22.0	16.5	Cancer Death
Alcohol-impaired driving deaths (%)	27.0	<u> </u>	34.0	30.0	Lung, Colon &
HIV prevalence (rate per 100,000)	61.1	→	199.5	305.2	Pancreas rising 8
Motor vehicle crash deaths (rate per 100,000)	12.3	^ *	10.3	11.5	> OH or US rates
Physical inactivity (%)	23.7	-	26.4	25.2	- 011 01 00 10100
Substance Abuse/Mental Health					
Depression (%)	8.2	I	18.5	17.1	
Heroin poisoning overdose deaths (rate per 100,000)	5.5	<u> </u>	10.9	3.5	Naloxone
Naloxone administration (rate per 100,000)	72.9		38.4	U	544% increase &
Suicide (rate per 100,000)	12.9		13.3	13	> OH rate
Access to Olivinal Core					> Office
Access to Clinical Care	2000.1	l *	1656:1	1400.1	
Dentists (ratio) Mammography screening (%)	2090:1 74.3	<u></u> ^*	68.4	1480:1 65.5	-
Maninography screening (%) Mental health providers (ratio)	1074:1	*	561:1	470:1	Child Mortality
Primary care physicians (ratio)	2170:1	^* ↑*	1307:1	1320:1	Higher than OH 8
Uninsured (%)	5.8	<u> </u>	7.6	1320.1	
Offiniaci Cu (70)	J.0	+	7.0	11.0	US rates
Socio-Economic/Demographic					
Children in poverty (%)	15.8	\downarrow	22.1	21.2	Injury Deaths
Population that is 65 and older (%)	17.2	-	23.0	22.3	
Population below 18 years of age (%)	23.2	*	14.5	16	
U = Unavailable, unreliable, or suppressed due to small numbers	Source data	range: 2017	-2017		2070 IIICIEASE
* = Higher than state and national rates	. Source data	1 ango. 2014	2017		

Community Need Index

A high CNI score (3.4 to 5.0) is an indicator for socioeconomic variation, barriers to care, and an increased need for health care services. One of the County's ZIP codes has a 3.4 score.







MONTGOMERY COUNTY, OHIO

Montgomery County is the fifth most populous County in Ohio. Chronic lower respiratory disease and injury deaths are rising, and the rates are higher than the Ohio and U.S. rates. Deaths from drug overdoses are also on the increase. High CNI scores are recorded for 12 of the 30 ZIP Codes in the County. Montgomery County is one of the 8 counties with an increase of days with unacceptable ozone levels.

Two meetings were held, one at BarryStaff Community Room and another in West Dayton to make sure there were enough opportunities for public input. The comments reflected the announcement earlier in 2018 that one of Dayton's hospitals was closing within the year. The Public Health Department - Dayton & Montgomery County hosted additional community meetings in order to hear from gay and transgender residents, African-American adults and youth, and Latino residents. (The Latino and LGBTQ focus group results are in the Urban Health chapter.)

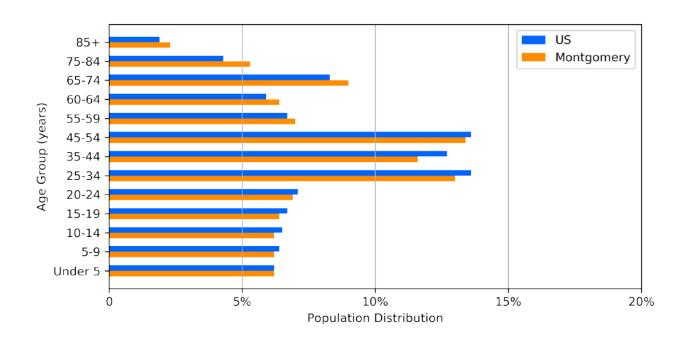


- Montgomery County resident

Population Chart

The following is a population chart for Montgomery County from years 2012-2016.

FIGURE 47. MONTGOMERY COUNTY POPULATION



Consensus on Priorities

Mental health was a top priority across the primary data sources. Three groups identified Healthy Food issues, especially food deserts: at meetings, the African-American focus groups, and on consumer surveys. Access to care was important at the meetings and on consumer and agency surveys. Other Substance abuse was one of the top two health issues from meetings and in consumer surveys. Infant mortality/birth outcomes was a priority for Public Health and the African-American adults. issues on which two sources agreed were: Chronic disease; Health education; and Social Determinants of Health. Discrimination was the top priority from the community meetings, with enough votes to become a separate category.

Top Causes of Death

The top causes of death for 2016 were, in descending order:

- Lung cancer
- Accidental poisoning by and exposure to narcotics and hallucinogens
- Alzheimer's disease, unspecified

Priorities from Community Meeting on June 5, 2018

Public Health - Dayton & Montgomery County provided dinner from Panera and recruited participants, which resulted in a packed room. There were 14 individuals and 43 representatives from organizations (with 2 people who represented themselves and an agency). Nine of the attendees were with Sinclair College. Fifty-five people contributed votes to identify a total of 24 priorities. Below are the topics receiving at least 5% of votes.

TABLE 109. MONTGOMERY COUNTY MEETING PRIORITIES

Priority	# Votes	% Votes
Discrimination	39	17.0%
Mental health (Suicide among LGBTQ = 5; Trauma = 3)	33	14.3%
Substance abuse, especially addiction epidemic	27	11.7%
Access to care (Transportation =2; not including Insurance)	19	8.3%
Healthy Food/Nutrition (Food deserts = 5)	12	5.2%
Insurance (5 = Cost of co-pay)	12	5.2%

TABLE 110. MONTGOMERY COUNTY: AFRICAN-AMERICAN FOCUS GROUPS

Issue	African-American Adults (7 attendees on 7/10/18)	African-American Youth (6 attendees on 7/11/18)
Care coordination	4	
More caseworker involvement	4	
Food deserts	2	3
Infant mortality	2	
Health education/Promotion		4
Mental health		4
Parent education		2
Peer support/community advocates		2

Survey Responses

Below are the most frequent responses from individual consumers, living in Montgomery County, who completed a survey between 6/5/18 and 7/26/18. Fifty-three people participated. Respondents all answered the question, "Given the health issues facing the community, which ones would be your top priorities?" They mentioned thirty-one health and/or health-related issues of particular concern to them. The following table contains the issues that received more than 5% of all mentions.

TABLE 111. MONTGOMERY COUNTY: CONSUMER PRIORITIES

Priority	# Mentions	% Mentions
Substance abuse	15	21.74%
Access to care	9	13.04%
Mental health	8	11.59%
Chronic disease	7	10.14%
Healthy behaviors	7	10.14%
Healthy food/Nutrition	6	8.7%
Health Education/Promotion	5	7.25%
Wellness	4	5.8%

Eight organizations serving County residents, especially vulnerable populations, responded with their priorities. The priorities that received more than 5% of mentions are listed below.

TABLE 112. MONTGOMERY COUNTY: AGENCY PRIORITIES

Priority	# Mentions	% Mentions
Access to care	4	27%
Substance abuse	3	20%
Mental health	2	13%
Social Determinants of Health	2	13%

Response from Health Department

Public Health - Dayton & Montgomery County provided its health priorities for the community:

- Behavioral health
- Birth outcomes
- Chronic disease prevention

Parents don't know how to be parents. It's our responsibility to teach them so the next generation is better informed on child health and child behavior.

Montgomery County consumer

Measure/Indicator	County	Trend	State	U.S.
Health Outcomes				
Cancer mortality, Breast (rate per 100,000)	24.4	*	22.2	20.2
Cancer mortality, Lung (rate per 100,000)	50.5	*	48.2	39.4
Cancer mortality, Eurig (rate per 100,000) Cancer mortality, Overall (rate per 100,000)	178.7	*	174.3	157.1
Child mortality (rate per 100,000, 1-17 yrs.)	20.2	*	20.1	19.9
Chronic Lower Respiratory Disease (CLRD) deaths age 65 and			20.1	17.7
ip (rate per 100,000)	334.2	-*	316.1	270.9
Diabetes (%)	13.1	_*	11.1	10.7
leart Disease Deaths (rate per 100,000)	184.8		188.4	167
nfant Mortality (rate per 1,000 live births)	6.8	-	7.2	5.9
njury Deaths (rate per 100,000)	91.9	_*	61.2	45.3
ow birthweight (%)	9.4	*	8.5	8.2
Preterm Birth (%)	11.3	*	10.3	9.6
Poor physical health days (last 30 days)	4.3	*	4.0	3.9
Poor mental health days (last 30 days)	4.7	_*	4.0	3.7
Stroke Deaths (rate per 100,000)	50.0	^ *	40.6	37.5
Health Behaviors				
Adult Obesity (%)	30.8	_	30.6	29.2
Adult Smoking (%)	20.1		22.0	16.5
Adults with high blood pressure (% Yes)	39.2	_*	33.9	32
Alcohol-impaired driving deaths (%)	39.0	*	34.0	30.0
Chlamydia incidence (rate per 100,000)	658.1	_*	521.6	497.3
Gonorrhea incidence (%)	266.4	_*	176.8	145.8
HV prevalence (rate per 100,000)	267.9	-	199.5	305.2
otal syphilis (rate per 100,000)	14.1	-	13.8	27.4
Motor vehicle crash deaths (rate per 100,000)	10.7	_	10.3	11.5
Physical inactivity (%)	28.9	_*	26.4	25.2
Cubatanaa Abuaa/Mantal Haalib				
Substance Abuse/Mental Health	21.2		10.5	17.1
Depression (%) Drug poisoning deaths (rate per 100,000)	21.3 48.1	_*	18.5 26.2	14.6
Fentanyl & related drug OD deaths (rate per 100,000)	19.3	_*	9.0	2.6
Heroin poisoning overdose deaths (rate per 100,000)	13.9	_*	10.9	3.5
Prescription opioid overdose deaths (rate per 100,000)	6.6	_*	6.2	14.5
Suicide (rate per 100,000)	15.1	*	13.3	13
Access to Clinical Care	1400.1	_*	1454.1	1400.1
Dentists (ratio) Mammography screening (%)	1690:1 66.8	-	1656:1 68.4	1480:1 65.5
Nental health providers (ratio)	634:1		561:1	470:1
Primary care physicians (ratio)	1100:1	↓ *	1307:1	1320:1
Jninsured (%)	9.0	-	7.6	11.8
	7.0	-	, .0	11.0
Socio-Economic/Demographic				
Children in poverty (%)	28.5	*	22.1	21.2
African American (%)	20.5		12.1	12.3
Population that is 65 and older (%)	16.6		23.0	22.3
Population below 18 years of age (%)	22.5	*	14.5	16

op.: 532,761

Top Causes of Death

Lung cancer Drug poisoning Alzheimer's

Other Deaths

CLRD & Injury death rates rising and higher than OH and US rates

Drug ODs

Deaths rising; higher than OH and US for heroin, Fentanyl, prescription opioids & others

Stroke

Rates of stroke deaths and hypertension are rising and > than ŎH & US

STIs

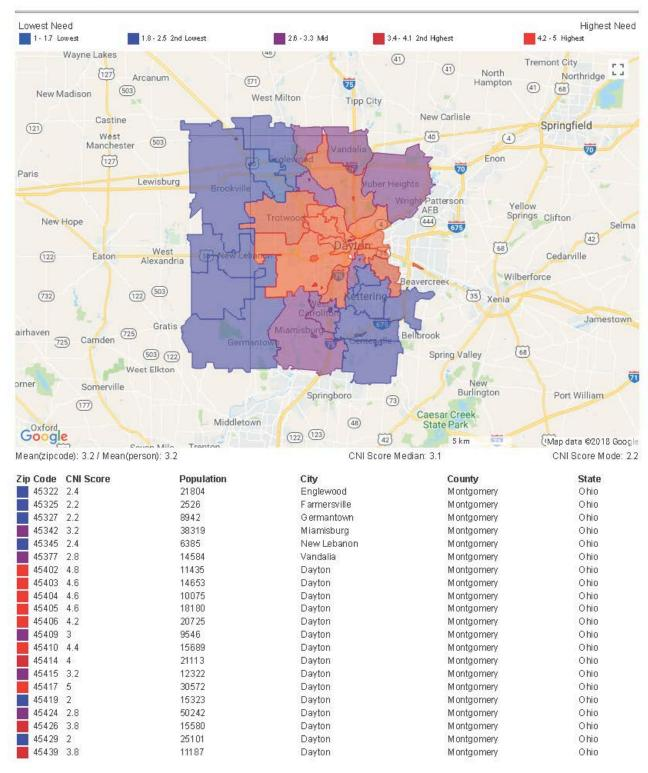
Rising rates of chlamydia, gonorrhea, HIV & syphilis

Community Need Index

A high CNI score (3.4 to 5.0) is an indicator for socioeconomic variation, barriers to care, and an increased need for health care services. Eleven ZIP Codes in Montgomery County have high scores.

mall numbers.





45440 2.4	21 0 37	Dayton	Montgomery	Ohio
45449 3.2	18608	Dayton	Montgomery	Ohio
45458 2.2	32189	Dayton	Montgomery	Ohio
45459 2.2	26900	Dayton	Montgomery	Ohio
45469 3	3225	Dayton	Montgomery	Ohio
45315 1.6	4916	Clayton	Montgomery	Ohio
45420 3.4	23507	Dayton	Montgomery	Ohio
45309 2.2	12199	Brookville	Montgomery	Ohio
45416 4.4	5516	Dayton	Montgomery	Ohio



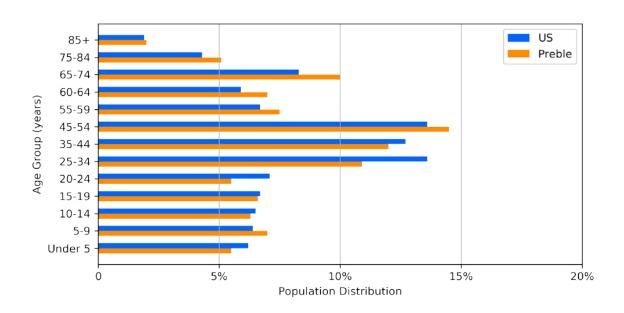
PREBLE COUNTY, OHIO

More than 69% of Preble County is considered rural. The county seat is Eaton. Injury deaths in the County are above the Ohio and U.S. rates and rising. There are fewer mental health providers and higher suicide rates in the County than the Ohio and U.S. rates. There are fewer primary care and dental providers in the County than the Ohio and U.S. ratios.

Population Chart

The following is a population chart from Preble county from years 2012-2016.

FIGURE 48. PREBLE COUNTY POPULATION



Consensus on Priorities

Substance abuse was a top priority on the consumer, agency, and health department surveys; Preble County Public Health singled out the opioid epidemic in particular. Mental health and access to care were mentioned at the community meetings and on the consumer and agency surveys. Dental care was a priority mentioned at the meeting that can be considered an issue of access. Chronic diseases and care for children were important to meeting attendees and on consumer surveys.

Top Causes of Death

The top causes of death for Preble County in 2016 were, in descending order:

- Lung cancer
- Atherosclerotic heart disease
- Congestive heart failure

Priorities from Community Meeting on April 11, 2018

The afternoon meeting brought together very knowledgeable county representatives including the health commissioner, a YMCA senior director, a nurse from Kettering Emergency Department, a journalist, and two city council-women from Village of New Paris.

TABLE 113. PREBLE COUNTY: MEETING PRIORITIES

Priority	# Votes	% Votes
Mental health	6	28.6%
Access to care	5	23.8%
Care for children	3	14.3%
Chronic disease	3	14.3%
Dental	2	9.5%

Survey Priorities

Below are the most common responses from individual consumers, living in Preble County, who completed a survey between 6/19/18 and 8/3/18. There were 12 people who participated, and they all answered the question, "Given the health issues facing the community, which ones would be your top priorities?" They mentioned 23 health and/or health-related issues of particular concern. The following table contains the issues that received more than 5% of all mentions.

TABLE 114. PREBLE COUNTY: CONSUMER PRIORITIES

Priority	# Mentions	% Mentions
Substance abuse	6	26.0%
Chronic disease	3	13.0%
Access to care	3	13.0%
Care for children	3	13.0%
Communicable disease	2	8.7%
Healthy behaviors	2	8.7%
Mental health	2	8.7%

Eleven organizations, serving Preble County, responded with their priorities. The priorities that received more than 5% of mentions are listed below.

TABLE 115. PREBLE COUNTY: AGENCY PRIORITIES

Priority	# Mentions	% Mentions
Substance abuse	8	29.0%
Mental health	6	21.0%
Access to care	4	14.0%
Obesity	3	11.0%
SDH	3	11.0%

Response from Health Department

The Health Department provided its health priorities for the community:

• Opioid epidemic



Dot Voting in Preble County

Preble County Health Snapshot

Cancer mortality, Lung (rate per 100,000)	Measure/Indicator	County	Trend	State	U.S.
Cancer mortality, Overall (rate per 100,000) 186.0 ↑* 174.3 157.1 Chronic Lower Respiratory Disease (CLRD) deaths age 65 and up (rate per 100,000) 255.2 ↓ 316.1 270.9 Diabetes (%) 13.0 * 11.1 10.7 Heart Disease Deaths (rate per 100,000) 88.7 * 161.2 45.3 Low birthweight (%) 9.0 †* 8.5 8.2 Preterm Birth (%) 10.8 - 10.3 9.6 Poor physical health days (last 30 days) 3.7 ↓ 4.0 3.9 Poor mental health days (last 30 days) 7.3 †* 4.0 3.9 Poor mental health days (last 30 days) 7.3 †* 4.0 3.7 Health Behaviors Adult Smoking (%) 22.8 ↑ 30.6 29.2 Adult Smoking (%) 42.7 †* 22.0 16.5 Alcohol-impaired driving deaths (%) 38.0 - 34.0 30.0 Chamydia incidence (rate per 100,000) 237.1	Health Outcomes				
Chronic Lower Respiratory Disease (CLRD) deaths age 65 and up (rate per 100,000)	Cancer mortality, Lung (rate per 100,000)	49.4		49.6	39.4
Age 65 and up (rate per 100,000) 255.2		186.0	^*	174.3	157.1
Diabetes (%)	Chronic Lower Respiratory Disease (CLRD) deaths				
Heart Disease Deaths (rate per 100,000)			\downarrow	316.1	270.9
Injury Deaths (rate per 100,000)			*		
Low birthweight (%) 9.0	` ' '		↓*		
Preterm Birth (%)			^*		
Poor physical health days (last 30 days) 3.7					
Poor mental health days (last 30 days)			-		
Stroke Deaths (rate per 100,000) 39.0 - 40.6 37.5	Poor physical health days (last 30 days)		<u></u>		
Health Behaviors Adult Obesity (%) 22.8 ↑ 30.6 29.2 Adult Smoking (%) 42.7 ↑* 22.0 16.5 Alcohol-impaired driving deaths (%) 38.0 - 34.0 30.0 Chlamydia incidence (rate per 100,000) 237.1 ↓ 521.6 497.3 Excessive drinking (%) 22.9 ↓ 18.1 16.6 HIV prevalence (rate per 100,000) 53.3 ↑ 199.5 305.2 Motor vehicle crash deaths (rate per 100,000) 30.3 -* 26.4 25.2 Substance Abuse/Mental Health Depression (%) 10.8 - 18.5 17.1 Drug overdose mortality rate (per 100,000) 30.7 ↑ 26.2 17.0 Suicide (rate per 100,000) 17.3 - 13.3 13.4 Access to Clinical Care Dentists (ratio) 5890:1 -* 1656:1 1480:1 Mammography screening (%) 84.6 ↑ 73.7 72.7 Mental health providers (ratio) 1590:1 * 561:1 470:1	Poor mental health days (last 30 days)		<u></u> ^*		
Adult Obesity (%) 22.8 ↑ 30.6 29.2 Adult Smoking (%) 42.7 ↑* 22.0 16.5 Alcohol-impaired driving deaths (%) 38.0 - 34.0 30.0 Chlamydia incidence (rate per 100,000) 237.1 ↓ 521.6 497.3 Excessive drinking (%) 22.9 ↓ 18.1 16.6 HIV prevalence (rate per 100,000) 53.3 ↑ 199.5 305.2 Motor vehicle crash deaths (rate per 100,000) 22.4 * 10.3 11.5 Physical inactivity (rate per 100,000) 30.3 -* 26.4 25.2 Substance Abuse/Mental Health Depression (%) 10.8 - 18.5 17.1 Drug overdose mortality rate (per 100,000) 30.7 ↑ 26.2 17.0 Suicide (rate per 100,000) 17.3 - 13.3 13.4 Access to Clinical Care Dentists (ratio) 5890:1 -* 1656:1 1480:1 Mammography screening (%) 84.6 <td>Stroke Deaths (rate per 100,000)</td> <td>39.0</td> <td>-</td> <td>40.6</td> <td>37.5</td>	Stroke Deaths (rate per 100,000)	39.0	-	40.6	37.5
Adult Obesity (%) 22.8 ↑ 30.6 29.2 Adult Smoking (%) 42.7 ↑* 22.0 16.5 Alcohol-impaired driving deaths (%) 38.0 - 34.0 30.0 Chlamydia incidence (rate per 100,000) 237.1 ↓ 521.6 497.3 Excessive drinking (%) 22.9 ↓ 18.1 16.6 HIV prevalence (rate per 100,000) 53.3 ↑ 199.5 305.2 Motor vehicle crash deaths (rate per 100,000) 22.4 * 10.3 11.5 Physical inactivity (rate per 100,000) 30.3 -* 26.4 25.2 Substance Abuse/Mental Health Depression (%) 10.8 - 18.5 17.1 Drug overdose mortality rate (per 100,000) 30.7 ↑ 26.2 17.0 Suicide (rate per 100,000) 17.3 - 13.3 13.4 Access to Clinical Care Dentists (ratio) 5890:1 -* 1656:1 1480:1 Mammography screening (%) 84.6 <td>Health Behaviors</td> <td></td> <td></td> <td></td> <td></td>	Health Behaviors				
Adult Smoking (%) 42.7 ↑* 22.0 16.5 Alcohol-impaired driving deaths (%) 38.0 - 34.0 30.0 Chiamydia incidence (rate per 100,000) 237.1 ↓ 521.6 497.3 Excessive drinking (%) 22.9 ↓ 18.1 16.6 HIV prevalence (rate per 100,000) 53.3 ↑ 199.5 305.2 Motor vehicle crash deaths (rate per 100,000) 22.4 * 10.3 11.5 Physical inactivity (rate per 100,000) 30.3 -* 26.4 25.2 Substance Abuse/Mental Health Depression (%) 10.8 - 18.5 17.1 Drug overdose mortality rate (per 100,000) 30.7 ↑ 26.2 17.0 Suicide (rate per 100,000) 17.3 - 13.3 13.4 Access to Clinical Care Dentists (ratio) 5890:1 -* 1656:1 1480:1 Mammography screening (%) 84.6 ↑ 73.7 72.7 Mental health providers (ratio) 1590:1 * 561:1 470:1 Primary care		l 22.8	I ↑	30.6	29.2
Alcohol-impaired driving deaths (%) 38.0 - 34.0 30.0 Chlamydia incidence (rate per 100,000) 237.1 ↓ 521.6 497.3 Excessive drinking (%) 22.9 ↓ 18.1 16.6 HIV prevalence (rate per 100,000) 53.3 ↑ 199.5 305.2 Motor vehicle crash deaths (rate per 100,000) 22.4 * 10.3 11.5 Physical inactivity (rate per 100,000) 30.3 -* 26.4 25.2 Substance Abuse/Mental Health Depression (%) 10.8 - 18.5 17.1 Drug overdose mortality rate (per 100,000) 30.7 ↑ 26.2 17.0 Suicide (rate per 100,000) 17.3 - 13.3 13.4 Access to Clinical Care Dentists (ratio) 5890:1 -* 1656:1 1480:1 Mammography screening (%) 84.6 ↑ 73.7 72.7 Mental health providers (ratio) 1590:1 * 561:1 470:1 Primary care physicians (ratio) 4590:1 ↓* 1307:1 1320:1					
Chlamydia incidence (rate per 100,000) 237.1 ↓ 521.6 497.3 Excessive drinking (%) 22.9 ↓ 18.1 16.6 HIV prevalence (rate per 100,000) 53.3 ↑ 199.5 305.2 Motor vehicle crash deaths (rate per 100,000) 22.4 * 10.3 11.5 Physical inactivity (rate per 100,000) 30.3 -* 26.4 25.2 Substance Abuse/Mental Health Depression (%) 10.8 - 18.5 17.1 Drug overdose mortality rate (per 100,000) 30.7 ↑ 26.2 17.0 Suicide (rate per 100,000) 17.3 - 13.3 13.4 Access to Clinical Care Dentists (ratio) 5890:1 -* 1656:1 1480:1 Mammography screening (%) 84.6 ↑ 73.7 72.7 Mental health providers (ratio) 1590:1 * 561:1 470:1 Primary care physicians (ratio) 4590:1 ↓* 1307:1 1320:1 Uninsured (%)		38.0	-	_	
Excessive drinking (%) 22.9			Ţ		497.3
HIV prevalence (rate per 100,000) 53.3 ↑ 199.5 305.2 Motor vehicle crash deaths (rate per 100,000) 22.4 * 10.3 11.5 Physical inactivity (rate per 100,000) 30.3 -* 26.4 25.2 Substance Abuse/Mental Health Depression (%) 10.8 - 18.5 17.1 Drug overdose mortality rate (per 100,000) 30.7 ↑ 26.2 17.0 Suicide (rate per 100,000) 17.3 - 13.3 13.4 Access to Clinical Care Dentists (ratio) 5890:1 -* 1656:1 1480:1 Mammography screening (%) 84.6 ↑ 73.7 72.7 Mental health providers (ratio) 1590:1 * 561:1 470:1 Primary care physicians (ratio) 4590:1 ↓* 1307:1 1320:1 Uninsured (%) 9.6 - 8.0 11.0 Socio-Economic/Demographic Children in poverty (%) 19.5 ↓ 22.1 20.0 <td>Excessive drinking (%)</td> <td>22.9</td> <td>Ţ</td> <td>18.1</td> <td>16.6</td>	Excessive drinking (%)	22.9	Ţ	18.1	16.6
Motor vehicle crash deaths (rate per 100,000) 22.4 * 10.3 11.5 Physical inactivity (rate per 100,000) 30.3 -* 26.4 25.2 Substance Abuse/Mental Health Depression (%) 10.8 - 18.5 17.1 Drug overdose mortality rate (per 100,000) 30.7 ↑ 26.2 17.0 Suicide (rate per 100,000) 17.3 - 13.3 13.4 Access to Clinical Care Dentists (ratio) 5890:1 -* 1656:1 1480:1 Mammography screening (%) 84.6 ↑ 73.7 72.7 Mental health providers (ratio) 1590:1 * 561:1 470:1 Primary care physicians (ratio) 4590:1 ↓* 1307:1 1320:1 Uninsured (%) 9.6 - 8.0 11.0 Socio-Economic/Demographic Children in poverty (%) 19.5 ↓ 22.1 20.0 African American (%) 0.5 12.4 12.1		53.3	<u> </u>	199.5	305.2
Substance Abuse/Mental Health Depression (%) 10.8 - 18.5 17.1 Drug overdose mortality rate (per 100,000) 30.7 ↑ 26.2 17.0 Suicide (rate per 100,000) 17.3 - 13.3 13.4 Access to Clinical Care Dentists (ratio) 5890:1 -* 1656:1 1480:1 Mammography screening (%) 84.6 ↑ 73.7 72.7 Mental health providers (ratio) 1590:1 * 561:1 470:1 Primary care physicians (ratio) 4590:1 ↓* 1307:1 1320:1 Uninsured (%) 9.6 - 8.0 11.0 Socio-Economic/Demographic Children in poverty (%) 19.5 ↓ 22.1 20.0 African American (%) 0.5 12.4 12.1 Population that is 65 and older (%) 17.2 ↑ 14.5 16.0	Motor vehicle crash deaths (rate per 100,000)	22.4	*	10.3	11.5
Depression (%) 10.8 - 18.5 17.1 Drug overdose mortality rate (per 100,000) 30.7 ↑ 26.2 17.0 Suicide (rate per 100,000) 17.3 - 13.3 13.4 Access to Clinical Care Dentists (ratio) 5890:1 -* 1656:1 1480:1 Mammography screening (%) 84.6 ↑ 73.7 72.7 Mental health providers (ratio) 1590:1 * 561:1 470:1 Primary care physicians (ratio) 4590:1 ↓* 1307:1 1320:1 Uninsured (%) 9.6 - 8.0 11.0 Socio-Economic/Demographic Children in poverty (%) 19.5 ↓ 22.1 20.0 African American (%) 0.5 12.4 12.1 Population that is 65 and older (%) 17.2 ↑ 14.5 16.0	Physical inactivity (rate per 100,000)	30.3	_*	26.4	25.2
Drug overdose mortality rate (per 100,000) 30.7 ↑ 26.2 17.0 Suicide (rate per 100,000) 17.3 - 13.3 13.4 Access to Clinical Care Dentists (ratio) 5890:1 -* 1656:1 1480:1 Mammography screening (%) 84.6 ↑ 73.7 72.7 Mental health providers (ratio) 1590:1 * 561:1 470:1 Primary care physicians (ratio) 4590:1 ↓* 1307:1 1320:1 Uninsured (%) 9.6 - 8.0 11.0 Socio-Economic/Demographic Children in poverty (%) 19.5 ↓ 22.1 20.0 African American (%) 0.5 12.4 12.1 Population that is 65 and older (%) 17.2 ↑ 14.5 16.0	Substance Abuse/Mental Health				
Suicide (rate per 100,000) Access to Clinical Care Dentists (ratio) 5890:1 -* 1656:1 1480:1 Mammography screening (%) 84.6 ↑ 73.7 72.7 Mental health providers (ratio) 1590:1 * 561:1 470:1 Primary care physicians (ratio) 4590:1 ↓* 1307:1 1320:1 Uninsured (%) 9.6 - 8.0 11.0 Socio-Economic/Demographic Children in poverty (%) 19.5 ↓ 22.1 20.0 African American (%) 0.5 12.4 12.1 Population that is 65 and older (%) 17.2 ↑ 14.5 16.0	Depression (%)	10.8	-	18.5	17.1
Access to Clinical Care Dentists (ratio) 5890:1 -* 1656:1 1480:1 Mammography screening (%) 84.6 ↑ 73.7 72.7 Mental health providers (ratio) 1590:1 * 561:1 470:1 Primary care physicians (ratio) 4590:1 ↓* 1307:1 1320:1 Uninsured (%) 9.6 - 8.0 11.0 Socio-Economic/Demographic Children in poverty (%) 19.5 ↓ 22.1 20.0 African American (%) 0.5 12.4 12.1 Population that is 65 and older (%) 17.2 ↑ 14.5 16.0	Drug overdose mortality rate (per 100,000)	30.7	1	26.2	17.0
Dentists (ratio) 5890:1 -* 1656:1 1480:1 Mammography screening (%) 84.6 ↑ 73.7 72.7 Mental health providers (ratio) 1590:1 * 561:1 470:1 Primary care physicians (ratio) 4590:1 ↓* 1307:1 1320:1 Uninsured (%) 9.6 - 8.0 11.0 Socio-Economic/Demographic Children in poverty (%) 19.5 ↓ 22.1 20.0 African American (%) 0.5 12.4 12.1 Population that is 65 and older (%) 17.2 ↑ 14.5 16.0	Suicide (rate per 100,000)	17.3	-	13.3	13.4
Dentists (ratio) 5890:1 -* 1656:1 1480:1 Mammography screening (%) 84.6 ↑ 73.7 72.7 Mental health providers (ratio) 1590:1 * 561:1 470:1 Primary care physicians (ratio) 4590:1 ↓* 1307:1 1320:1 Uninsured (%) 9.6 - 8.0 11.0 Socio-Economic/Demographic Children in poverty (%) 19.5 ↓ 22.1 20.0 African American (%) 0.5 12.4 12.1 Population that is 65 and older (%) 17.2 ↑ 14.5 16.0	Access to Clinical Care	•	•	•	•
Mental health providers (ratio) 1590:1 * 561:1 470:1 Primary care physicians (ratio) 4590:1 ↓* 1307:1 1320:1 Uninsured (%) 9.6 - 8.0 11.0 Socio-Economic/Demographic Children in poverty (%) 19.5 ↓ 22.1 20.0 African American (%) 0.5 12.4 12.1 Population that is 65 and older (%) 17.2 ↑ 14.5 16.0		5890:1	-*	1656:1	1480:1
Mental health providers (ratio) 1590:1 * 561:1 470:1 Primary care physicians (ratio) 4590:1 ↓* 1307:1 1320:1 Uninsured (%) 9.6 - 8.0 11.0 Socio-Economic/Demographic Children in poverty (%) 19.5 ↓ 22.1 20.0 African American (%) 0.5 12.4 12.1 Population that is 65 and older (%) 17.2 ↑ 14.5 16.0	Mammography screening (%)	84.6	1	73.7	72.7
Uninsured (%) 9.6 - 8.0 11.0 Socio-Economic/Demographic Children in poverty (%) 19.5 ↓ 22.1 20.0 African American (%) 0.5 12.4 12.1 Population that is 65 and older (%) 17.2 ↑ 14.5 16.0		1590:1	*	561:1	470:1
Uninsured (%) 9.6 - 8.0 11.0 Socio-Economic/Demographic Children in poverty (%) 19.5 ↓ 22.1 20.0 African American (%) 0.5 12.4 12.1 Population that is 65 and older (%) 17.2 ↑ 14.5 16.0	Primary care physicians (ratio)	4590:1	↓*	1307:1	1320:1
Children in poverty (%) 19.5 ↓ 22.1 20.0 African American (%) 0.5 12.4 12.1 Population that is 65 and older (%) 17.2 ↑ 14.5 16.0		9.6	-	8.0	11.0
Children in poverty (%) 19.5 ↓ 22.1 20.0 African American (%) 0.5 12.4 12.1 Population that is 65 and older (%) 17.2 ↑ 14.5 16.0	Socio-Economic/Demographic		•	•	•
African American (%) 0.5 12.4 12.1 Population that is 65 and older (%) 17.2 ↑ 14.5 16.0		19.5	l j	22.1	20.0
Population that is 65 and older (%) 17.2 ↑ 14.5 16.0			*		
			↑		·-·
			-		

Top Causes of Death

Pop.: 41,247

Lung Cancer Heart Disease

Adult Smoking

Increasing and > than OH & US

Injury Deaths

Rate > OH & US Motor vehicle crash deaths more than double state rate

Mental Health

Fewer providers and higher suicide rates than OH & US

Substance Abuse

Overdose deaths > OH & US rates.
HIV prevalence increasing

Community Need Index

A high CNI score (3.4 to 5.0) is an indicator for socioeconomic variation, barriers to care, and an increased need for health care services.

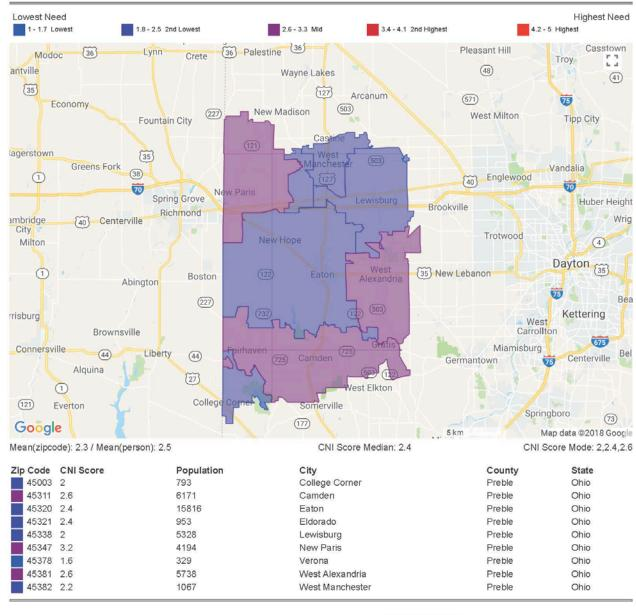
None of the County's Zip Codes exceeds a 2.6 score.

Source data range: 2014-2017

^{*=}higher than state and national averages

3/25/2018 CNI







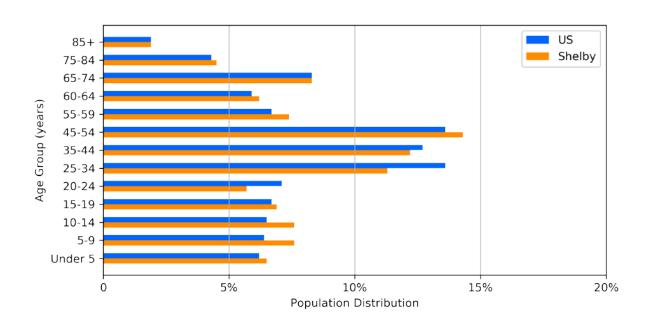
SHELBY COUNTY, OHIO

The county seat is Sidney. Rates of breast, lung and overall cancer are higher than the Ohio and U.S. averages. There are fewer primary care, mental health and dental health providers than the Ohio and U.S. average ratios.

Population Chart

The following is a population chart for Shelby county from years 2012-2016.

FIGURE 49. SHELBY COUNTY POPULATION



Consensus on Priorities

Substance abuse was mentioned as a top priority by all four response groups. Respondents from the community meeting and health department specifically referred to the opioid crisis. Access to care was a priority mentioned at the community meeting, in the agency surveys, and from the health department. Additionally, mental health was conveyed as a priority at the community meeting and in the agency surveys. Chronic disease was also mentioned as a priority in the consumer and agency surveys.

Top Causes of Death

The top causes of death for Shelby County in 2016 were, in descending order:

- Lung cancer
- Atherosclerotic heart disease

Priorities from Community Meeting on April 24, 2018

The fourteen attendees represented a diverse group of community agencies and local government. A total of 37 priorities were mentioned. The following table contains the issues that received more than 5% of all mentions.

TABLE 116. SHELBY COUNTY: MEETING PRIORITIES

Priority	# Votes	% Votes
Access to care	8	21.6%
Health education/Promotion	7	18.9%
Substance abuse (Opioid addiction mentioned 4 times)	7	18.9%
Mental health	6	16.2%
Dental	3	8.1%
Healthy food/Nutrition	2	5.4%
Funding	2	5.4%

Survey Priorities

Below are the most common responses from individual consumers, living in Shelby County, who completed a survey between 6/19/18 and 8/3/18. There were 3 people who participated, and they all answered the question, "Given the health issues facing the community, which ones would be your top priorities?" They mentioned 2 health and/or health-related issues of particular concern. The following table contains the issues that received more than 5% of all mentions.

People suffering from mental illness don't always know how to advocate for themselves or have family who can advocate for them.

- Shelby County resident

TABLE 117. SHELBY COUNTY: CONSUMER PRIORITIES

Priority	# Votes	% Votes
Chronic disease (especially Obesity)	1	50%
Substance abuse	1	50%

Ten organizations, serving Shelby County, responded with their priorities. The priorities that received more than 5% of mentions are listed below.

TABLE 118. SHELBY COUNTY: AGENCY PRIORITIES

Priority	# Votes	% Votes
Substance abuse	5	26%
Access to care	3	16%
Chronic disease	2	11%
Mental health	2	11%
Social Determinants of Health	2	11%
Physical activity	2	11%

Response from Health Department

The Sidney-Shelby County Health Department provided its health priorities for the community:

- Opioid crisis
- Affordable/available health care

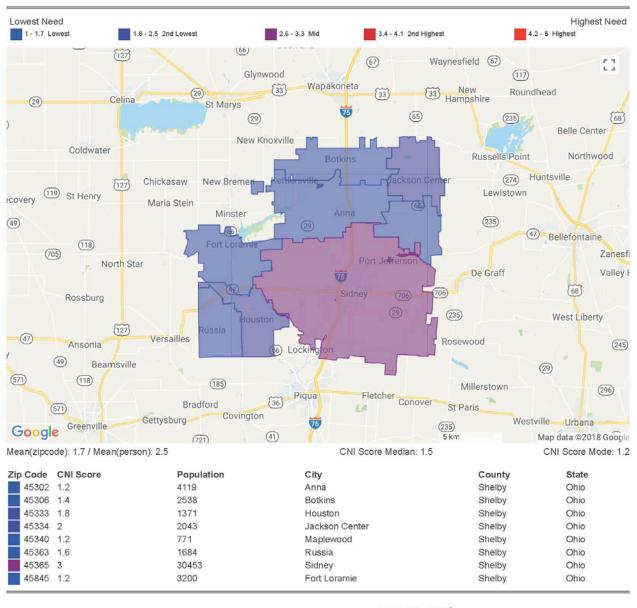
Shelby County Health Snapshot					Population: 48
Measure/Indicator	County	Trend	State	U.S.	
Health Outcomes					Ton Coupon of
Cancer mortality, Breast (rate per 1,000)	24.0	*	22.4	20.2	Top Causes of
Cancer mortality, Lung (rate per 1,000)	55.3	*	49.6	39.4	Death
Cancer mortality, Curing (rate per 1,000)	185.1	^ *	174.3	157.1	Lung Cancer
Childhood asthma (%)	10.6		11.0	8.4	Heart Disease
Chronic Lower Respiratory Disease (CLRD) deaths age 65	10.0		11.0	0.7	
and up (rate per 100,000)	313.1	↑	316.1	270.9	
Diabetes (%)	11.0		11.1	10.7	
Heart Disease Deaths (rate per 100,000)	188.2	_	188.4	167.0	Alcohol-
Infant Mortality (rate per 1,000 live births)	5.0	_	7.2	5.9	Impaired
Injury Deaths (rate per 100,000)	58.0	1	61.2	45.3	
Low birthweight (%)	6.0		8.5	8.2	Driving Deaths
Preterm Birth (%)	8.4	_	10.3	9.6	Increasing and >
Poor physical health days (last 30 days)	3.4	_	4.0	3.9	than OH & US
Poor mental health days (last 30 days)	3.7	_	4.0	3.7	
Stroke Deaths (rate per 100,000)	38.0	\downarrow	40.6	37.5	
Health Behaviors					
Adult Obesity (%)	32.0	_*	30.6	29.2	STDs
Adult Smoking (%)	18.0	I	22.0	16.5	HIV prevalence
Alcohol-impaired driving deaths (%)	44.0	<u>*</u>	34.0	30.0	and
Chlamydia incidence (rate per 100,000)	302.3	<u></u>	521.6	497.3	Chlamydia
Excessive drinking (%)	19.0	<u> </u>	18.1	16.6	incidence
HIV prevalence (rate per 100,000)	72.0	1	199.5	305.2	
Motor vehicle crash deaths (rate per 100,000)	12.0	*	10.3	11.5	increasing but <
Physical inactivity (%)	24.0	_	26.4	25.2	than OH & US
Substance Abuse/Mental Health					
Depression (%)	15.8	_	18.5	17.1	
Drug overdose mortality rate (per 100,000)	20.0	↑	26.2	17.0	
Suicide (rate per 100,000)	8.6		13.3	13.4	Dentists
					Fewer than half the
Access to Care					dentists per
Dentists (ratio)	4050:1	↑*	1656:1	1480:1	population for OH
Mammography screening (%)	54.0	_	73.7	72.7	or US
Mental health providers (ratio)	1520:1	↓*	561:1	470:1	
Primary care physicians (ratio)	2570:1	↑*	1307:1	1320:1	
Uninsured (%)	6.0	<u> </u>	8.0	11.0	
Socio-Economic/Demographic					Children in
	14.0		22.4	21.2	Poverty
Children in poverty (%)	14.0 2.1		22.1 12.1	21.2 12.4	Rate < OH and US
African American (%) Population that is 65 and older (%)	15.6	*		16.0	but increasing
Population that is 65 and older (%) Population below 18 years of age (%)	25.5	<u> </u>	14.5 23.0	22.3	but increasing
-,			20.0		
Source data range: 2014-2017					
*=higher than state and national rates or %					
				1	

Community Need Index
A high CNI score (3.4 to 5.0) is an indicator for socioeconomic variation, barriers to care, and an increased need for health care services.

None of the County's Zip Codes exceeds a 3 score.

3/27/2018 CNI







WARREN COUNTY, OHIO

Warren County is one of the fastest growing counties in Ohio, both in residential and commercial growth. The death rate for drug poisoning, fentanyl and prescription opiates are increasing and higher than the Ohio and U.S. rates. The rates of chlamydia, gonorrhea and syphilis are increasing. It is one of the 8 counties with an increase in the number of days with unacceptable ozone levels.

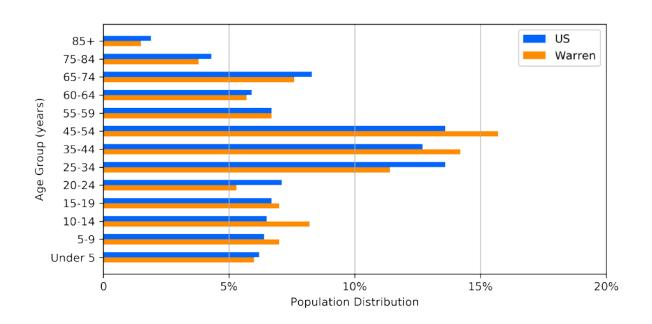
Many grandparents and other "kin" are raising kids in our community and struggling. ...since the children are not legally in "foster care," the state does not provide money or resources to care for them.

Warren County resident

Population Chart

The following is a population chart for Warren County from years 2012-2016.

FIGURE 50. WARREN COUNTY POPULATION



Consensus on Priorities

Mental health was the top priority, shared at the community meetings, in the consumer and agency surveys, and from public health. At the community meetings, childhood trauma emerged specifically. Correspondingly, access to care was mentioned by three sources of input. In particular, the Health District mentioned the access to primary care for those in the behavioral health system. Substance abuse was identified as a priority at community meetings and in consumer and agency surveys. Access to care was an issue on survey results from consumers, agencies, and public health. The agency and consumer survey cited chronic disease as a concern.

Top Causes of Death

The top causes of death for Warren County in 2016 were, in descending order:

- Alzheimer's disease, unspecified
- Atherosclerotic heart disease
- Dementia, unspecified

Priorities from Community Meeting on June 19, 2018

The meeting attracted 8 people who gave their detailed responses. There were attendees from Solutions CCRC, the Regional Planning Commission, United Way plus the police chief and fire chief.

TABLE 119. WARREN COUNTY: MEETING PRIORITIES

Priority	# Votes	% Votes
Substance abuse	8	40%
Mental health (Childhood trauma mentioned 3 times)	4	20%
Healthy food/nutrition	3	15%
Parenting	2	10%
Social determinants of health	2	10%

Survey Priorities

Below are the most common responses from individual consumers, living in Warren County, who completed a survey between 6/19/18 and 8/3/18. There were 27 people who participated, and they all answered the question, "Given the health issues facing the community, which ones would be your top priorities?" They mentioned twenty-eight health and/or health-related issues of particular concern. The following table contains the issues that received more than 5% of all mentions.

TABLE 120. WARREN COUNTY: CONSUMER PRIORITIES

Priority	# Votes	% Votes
Substance abuse	10	35.7%
Chronic disease	4	14.3%
Healthy behaviors	4	14.3%
Access to care	2	7.1%
Care for children	2	7.1%
Mental health	2	7.1%

Nine organizations, serving Warren County, responded with their priorities. The priorities that received at least 2 mentions are listed below.

TABLE 121. WARREN COUNTY: AGENCY PRIORITIES

Priority	# Votes	% Votes
Infant mortality	3	19%
Mental health	3	19%
Substance abuse	3	19%
Access to care	2	13%
Community collaboration	2	13%
Chronic disease	2	13%

Response from Health Department

The Warren County Health District provided its health priorities for the community:

- Access to behavioral health
- Access to primary care for those in the behavioral health system

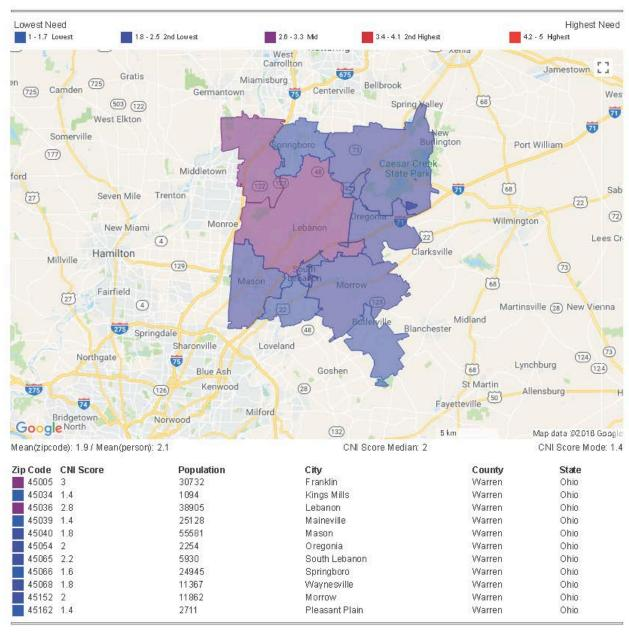
- Warren County resident

[&]quot; [We shame] people with drug addiction saying they did it to themselves.... But then we support people with chronic diseases which were caused by obesity, eating unhealthy, and smoking."

/ Trend	22.2 48.2 174.3 19.3 20.1 316.1 11.1 188.4 7.2 61.2 8.5 10.3 40.6 30.6 22.0 33.9 34.0 521.6 11.1 176.8 199.5	U.S. 20.2 39.4 157.1 19.1 19.9 270.9 10.7 167 5.9 45.3 8.2 9.6 37.5 29.2 16.5 32.0 30.0 497.3 10.7 145.8 305.2	Top Causes of Death Alzheimer's Heart Disease Dementia Lung Cancer Drug ODs Deaths rising for drug poisoning & Fentanyl. Prescription opioid OD death rate is > OH & US
	48.2 174.3 19.3 20.1 316.1 11.1 188.4 7.2 61.2 8.5 10.3 40.6 30.6 22.0 33.9 34.0 521.6 11.1 176.8	39.4 157.1 19.1 19.9 270.9 10.7 167 5.9 45.3 8.2 9.6 37.5 29.2 16.5 32.0 30.0 497.3 10.7 145.8	of Death Alzheimer's Heart Disease Dementia Lung Cancer Drug ODs Deaths rising for drug poisoning & Fentanyl. Prescription opioid OD death rate is
	48.2 174.3 19.3 20.1 316.1 11.1 188.4 7.2 61.2 8.5 10.3 40.6 30.6 22.0 33.9 34.0 521.6 11.1 176.8	39.4 157.1 19.1 19.9 270.9 10.7 167 5.9 45.3 8.2 9.6 37.5 29.2 16.5 32.0 30.0 497.3 10.7 145.8	of Death Alzheimer's Heart Disease Dementia Lung Cancer Drug ODs Deaths rising for drug poisoning & Fentanyl. Prescription opioid OD death rate is
	48.2 174.3 19.3 20.1 316.1 11.1 188.4 7.2 61.2 8.5 10.3 40.6 30.6 22.0 33.9 34.0 521.6 11.1 176.8	39.4 157.1 19.1 19.9 270.9 10.7 167 5.9 45.3 8.2 9.6 37.5 29.2 16.5 32.0 30.0 497.3 10.7 145.8	of Death Alzheimer's Heart Disease Dementia Lung Cancer Drug ODs Deaths rising for drug poisoning & Fentanyl. Prescription opioid OD death rate is
- - - - - - - - - - - - - - - - -	174.3 19.3 20.1 316.1 11.1 188.4 7.2 61.2 8.5 10.3 40.6 30.6 22.0 33.9 34.0 521.6 11.1 176.8	157.1 19.1 19.9 270.9 10.7 167 5.9 45.3 8.2 9.6 37.5 29.2 16.5 32.0 30.0 497.3 10.7 145.8	of Death Alzheimer's Heart Disease Dementia Lung Cancer Drug ODs Deaths rising for drug poisoning & Fentanyl. Prescription opioid OD death rate is
- - - - - - - - - - - - - - -	19.3 20.1 316.1 11.1 188.4 7.2 61.2 8.5 10.3 40.6 30.6 22.0 33.9 34.0 521.6 11.1 176.8	19.1 19.9 270.9 10.7 167 5.9 45.3 8.2 9.6 37.5 29.2 16.5 32.0 30.0 497.3 10.7 145.8	Alzheimer's Heart Disease Dementia Lung Cancer Drug ODs Deaths rising for drug poisoning & Fentanyl. Prescription opioid OD death rate is
- - - - - - - - - - - - - - - -	20.1 316.1 11.1 188.4 7.2 61.2 8.5 10.3 40.6 30.6 22.0 33.9 34.0 521.6 11.1 176.8	19.9 270.9 10.7 167 5.9 45.3 8.2 9.6 37.5 29.2 16.5 32.0 30.0 497.3 10.7 145.8	Drug ODs Deaths rising for drug poisoning & Fentanyl. Prescription opioid OD death rate is
- - - - - - - - - - - - - - - -	316.1 11.1 188.4 7.2 61.2 8.5 10.3 40.6 30.6 22.0 33.9 34.0 521.6 11.1 176.8	270.9 10.7 167 5.9 45.3 8.2 9.6 37.5 29.2 16.5 32.0 30.0 497.3 10.7 145.8	Dementia Lung Cancer Drug ODs Deaths rising for drug poisoning & Fentanyl. Prescription opioid OD death rate is
- - - - - - - - - - - -	11.1 188.4 7.2 61.2 8.5 10.3 40.6 30.6 22.0 33.9 34.0 521.6 11.1 176.8	10.7 167 5.9 45.3 8.2 9.6 37.5 29.2 16.5 32.0 30.0 497.3 10.7 145.8	Drug ODs Deaths rising for drug poisoning & Fentanyl. Prescription opioid OD death rate is
- - - - - - - - - - - -	188.4 7.2 61.2 8.5 10.3 40.6 30.6 22.0 33.9 34.0 521.6 11.1 176.8	167 5.9 45.3 8.2 9.6 37.5 29.2 16.5 32.0 30.0 497.3 10.7 145.8	Drug ODs Deaths rising for drug poisoning & Fentanyl. Prescription opioid OD death rate is
- - - - - - - - - - - -	188.4 7.2 61.2 8.5 10.3 40.6 30.6 22.0 33.9 34.0 521.6 11.1 176.8	167 5.9 45.3 8.2 9.6 37.5 29.2 16.5 32.0 30.0 497.3 10.7 145.8	Deaths rising for drug poisoning & Fentanyl. Prescription opioid OD death rate is
- - - - - - - - - - -	7.2 61.2 8.5 10.3 40.6 30.6 22.0 33.9 34.0 521.6 11.1 176.8	5.9 45.3 8.2 9.6 37.5 29.2 16.5 32.0 30.0 497.3 10.7 145.8	Deaths rising for drug poisoning & Fentanyl. Prescription opioid OD death rate is
- - - - - - - - - -	61.2 8.5 10.3 40.6 30.6 22.0 33.9 34.0 521.6 11.1 176.8	45.3 8.2 9.6 37.5 29.2 16.5 32.0 30.0 497.3 10.7 145.8	Deaths rising for drug poisoning & Fentanyl. Prescription opioid OD death rate is
- - - - - - - -	8.5 10.3 40.6 30.6 22.0 33.9 34.0 521.6 11.1 176.8	8.2 9.6 37.5 29.2 16.5 32.0 30.0 497.3 10.7 145.8	Deaths rising for drug poisoning & Fentanyl. Prescription opioid OD death rate is
- - - -*	30.6 22.0 33.9 34.0 521.6 11.1 176.8	9.6 37.5 29.2 16.5 32.0 30.0 497.3 10.7 145.8	Deaths rising for drug poisoning & Fentanyl. Prescription opioid OD death rate is
- - - -*	30.6 22.0 33.9 34.0 521.6 11.1 176.8	37.5 29.2 16.5 32.0 30.0 497.3 10.7 145.8	drug poisoning & Fentanyl. Prescription opioid OD death rate is
- - -* -	30.6 22.0 33.9 34.0 521.6 11.1 176.8	29.2 16.5 32.0 30.0 497.3 10.7 145.8	Fentanyl. Prescription opioid OD death rate is
_* 	22.0 33.9 34.0 521.6 11.1 176.8	16.5 32.0 30.0 497.3 10.7 145.8	Prescription opioid OD death rate is
_* 	22.0 33.9 34.0 521.6 11.1 176.8	16.5 32.0 30.0 497.3 10.7 145.8	OD death rate is
_* 	22.0 33.9 34.0 521.6 11.1 176.8	16.5 32.0 30.0 497.3 10.7 145.8	
_* 	33.9 34.0 521.6 11.1 176.8	32.0 30.0 497.3 10.7 145.8	> OH & US
	34.0 521.6 11.1 176.8	30.0 497.3 10.7 145.8	
-	521.6 11.1 176.8	497.3 10.7 145.8	
	11.1 176.8	10.7 145.8	
- "	176.8	145.8	
$\overline{}$			
	199.5	305.2	STIs
+	13.8	27.4	
-	13.0	27.4	Rising rates of
			chlamydia, gonorrhea & syphilis
-	18.5	17.1	gonomica & syprims
_	26.2	14.6	
-	9.0	2.6	
-	10.9	3.5	
*	5.9	4.0	Chronic
-	13.3	13.0	
			Disease
			% of people with high blood pressure
-*	1656:1	1480:1	'
-	68.4	65.5	or diabetes is
↓*	561:1	470:1	increasing and
· ·	1307:1	1320:1	> OH & US
-	7.6	11.8	
<u> </u>	22.1	21.2	
-	3.5	17.3	
<u> </u>	J.J	12.3	
-		22.3	
-	12.1	16.0	
-	12.1 23.0		
- - - - - -	12.1		
- - - - - -	12.1 23.0 14.5		
The Unavailable	12.1 23.0 14.5 le or unreliable o	ata	creased need for

3/25/2018 CNI







Chapter 8. Community Resources

During the data collection and community input process, participants identified many specific community resources. They also identified types of resources that exist in many communities. Resources can address basic needs, emergency services, education, information, support, direct care, and/or social services. The following is the list of suggestions that were not limited to one specific location. These resources were mentioned in community meetings, written in online surveys, or contributed by public health departments. Appendix O contains a list of specific resource recommendations.

Types of Community Resources:

- 2-1-1 information and referral phone line
- After-school programs
- Churches
- Community education
- Community gardens
- Community health centers
- Community-based coalitions
- Counseling services
- Department of Job and Family Services
- Developmental Disability services
- Diabetes Prevention & Education programs
- Doctors
- Domestic Violence services
- Early Childhood Education
- Emergency Medical Services
- Emergency Shelter
- Employment Assistance
- Faith-based community
- Farmers' markets
- Federally Qualified Healthcare Centers
- Fitness centers
- Food pantries
- Foundations
- Head Start
- Health departments
- Hospitals
- Housing services
- Internet
- Job Training
- Kindergarten readiness programs
- Libraries
- Mammography vans
- Mental Health services
- Nonprofit organizations
- Nutrition education and services
- Parenting classes
- Parks and park districts
- Pharmacies

- Planned Parenthood
- Pregnancy Centers
- Primary care physicians/providers
- Recreation centers
- School nurses
- School-based health centers
- Schools
- Senior centers
- Senior services
- Substance abuse support groups
- Substance abuse treatment centers
- Summer food programs
- Support groups
- Transportation services
- United Way
- Urgent care
- Veteran's services
- Women, Infants, and Children (WIC)
- YMCA
- Youth services
- YWCA

Appendix - Table of Contents

Appendix A: Acknowledgements

Appendix B: CHNA Public Health Work Group

Appendix C: Crosswalk of CHA and CHNA Requirements

Appendix D: CNI Description

Appendix E: List of Community Meeting Attendees

Appendix F: Sample Meeting Flyers (Clark County and Clermont County)

Appendix G: Sample Meeting Agenda

Appendix H: Participating Agencies

Appendix I: Survey Examples (Online Consumer and Health Department versions)

Appendix J: Public Health Respondents

Appendix K: Categories for Qualitative Analysis

Appendix L: List of Data Sources

Appendix M: Cincinnati Children's: Community Health Needs Assessment Method

Appendix N: Cincinnati Children's: Community Survey Questions – 2017 Child Well Being Survey

Appendix O: List of Community Resources

Appendix P: List of Acronyms

Appendix A. Acknowledgements

This list includes people who contributed by serving on the CHNA Committee (*), hosting meetings, facilitating meetings, spreading the word, sharing data, editing the report, and/or providing their specialized knowledge and expertise.

Name	Affiliation
Rachel Cummings, CNO	Adams County Regional Medical Center
Elsa Boyer	Certified Healthcare Interpreter
Gabe Jones, MPH, Health Commissioner	Champaign Health District
Ashley Clos, Director of Community & Government Relations	The Christ Hospital Health Network
Shelley Spencer, Vice President and Chief Marketing Officer	The Christ Hospital Health Network
Sarah Soule, Program Manager, Community Relations	Cincinnati Children's Hospital Medical Center
Alexander Evans, MBA, MPH, CDC Public Health Associate	Cincinnati Health Department
Allison Franklin, RS, Accreditation Coordinator	Cincinnati Health Department
Angela Robinson, Outreach and Enrollment, Clinical Services and Population Health	Cincinnati Health Department
Ashanti Salter, MPA, Administrative Specialist	Cincinnati Health Department
Camille Jones, MD, MPH, Assistant Health Commissioner	Cincinnati Health Department
Christa Hyson, MPH, Health Communications Specialist	Cincinnati Health Department
Denisha Porter, MPH, RS, REHS, HHS, Director of Health Promotion and	
Worksite Wellness	Cincinnati Health Department
Eric Washington, Men's Health Initiative Program Coordinator	Cincinnati Health Department
Gauri Wadhwa, MPH,CHES, Health Center Manager	Cincinnati Health Department
Itunu Francis, Cincinnati Health Department Intern	Cincinnati Health Department
Lauren Brinkman, MPH, Cincinnati Health Department Volunteer	Cincinnati Health Department
Lindsay Prescod, MS, CDC Public Health Associate	Cincinnati Health Department
Maria Kelly, Cincinnati Health Department Intern	Cincinnati Health Department
Marilyn Crumpton, MD, MPH, Medical Director of School and Adolescent Health	Cincinnati Health Department
Marla Hurston Fuller, Director of Communications and Governmental Relations	Cincinnati Health Department
Maryse Amin, PhD, MS, Supervising Epidemiologist	Cincinnati Health Department
Melba R. Moore, MS, CPHA, Health Commissioner	Cincinnati Health Department
Sharon Hutchins, PhD, MPH, Supervising Epidemiologist	Cincinnati Health Department

Name Affiliation

Umesh Singh, PhD, Medical Scientist Consultant	Cincinnati Health Department		
Jonathan Westendorf, Fire Chief	City of Franklin Division of Fire & EMS		
Charles Patterson, Health Commissioner	Clark County Combined Health District		
Christina Conover, BSN, RN, Director of Nursing	Clark County Combined Health District		
Anna Joan Detroff M.En. Enidemialagist	Clark County Combined Health District and		
Anna Jean Petroff, M.En., Epidemiologist	Champaign Health District		
Jackie Lindner, MPH, BSN, RN, Director of Nursing	Clermont County Public Health		
Julianne Nesbit, Health Commissioner	Clermont County Public Health		
Amanda Rowall, Chief Quality Officer	CMH Regional Health System/Clinton Memorial		
Amanda Powell, Chief Quality Officer	Hospital		
Amy Bleser	Facilitator		
Darcie Scott, Accreditation Coordinator	Fayette County Public Health		
Leigh Cannon, BA, Deputy Health Commissioner	Fayette County Public Health		
Marty Larson, Executive Vice President	Greater Dayton Area Hospital Association		
Ashley Steveley, MPH, Accreditation Coordinator	Greene County Public Health		
Sheryl Wynn, MSPH, Accreditation Coordinator	Greene County Public Health		
Brad Miller, Assistant Director	Hamilton County Department of Environmental		
Diad Willer, Assistant Director	Services		
Craig S. Davidson, Assistant Health Commissioner	Hamilton County Public Health		
David Carlson, MPH, Director of Epidemiology and Assessment	Hamilton County Public Health		
Kathy Lordo	Hamilton County Public Health		
Rebecca Stowe, MEd, MCHES, Director Health Promotion & Education	Hamilton County Public Health		
Allison Disanto, Community Health Advocacy Team Intern	The Health Collaborative		
Jill Collet	The Health Collaborative		
Kiana Trabue, MPH, Executive Director, Gen H	The Health Collaborative		
Lolia Festus-Abibo, Community Health Advocacy Team Intern	The Health Collaborative		
Maggie Biddle, Community Health Advocacy Team Intern	The Health Collaborative		
Markia Roberts, Community Health Advocacy Team Intern	The Health Collaborative		
Angela Scudder, Vice President of Patient Care Services	Highpoint Health		
Tina Butt, RN, MSN, Manager of Education and Occupational Health	Highpoint Health		
Jeff Williams, Director of Communications	Interact for Health		
Mary Francis, Senior Program Officer, Thriving Communities	Interact for Health		
Susan Sprigg, Research Officer	Interact for Health		

Name Affiliation

P.J. Brafford, Manager of Government Relations	Kettering Health Network
Bryan Hehemann, Chief Operating Officer	Lindner Center of HOPE
Geralyn Litzinger, Manager Community Health Improvement & Occupational	Margaret Mary Health
Health Service	Margaret Mary Health
Sharon Klein, Director Community Care and Employee Wellness	McCullough-Hyde Memorial Hospital
Allison Luntz, Manager of Strategic Initiatives	Mercy Health
Sr. Cheryl Erb, VP of Mission Cincinnati	Mercy Health
Gina Hemenway, Director, Program Strategy & Design	Mercy Health Foundation - Population and
Gilla Hemeriway, Director, Program Strategy & Design	Community Health Institute
Louise Kent, MBA, ASQ, CQIA	Northern Kentucky Health Department
Wally Burden, Deputy Director Health Policy and Planning	Ohio Department of Health
Ron Henlein, Director, Corporate/Community Partnerships	People Working Cooperatively, Inc.
Erik Balster, Health Commissioner	Preble County Public Health
Shaun Hamilton, System Director of Community Benefits	Premier Health
Sarah Sawmiller, MPH, Evaluation Coordinator	PreventionFIRST!
Ashley Seybold, Epidemiologist	Public Health - Dayton & Montgomery County
Barbara Marsh, Assistant to the Health Commissioner	Public Health - Dayton & Montgomery County
Dawn Ebron, Community Health Improvement Planning and Epidemiology	Public Health - Dayton & Montgomery County
Supervisor	Tublic Health - Dayton & Montgomery County
Jeffrey A. Cooper, Health Commissioner	Public Health - Dayton & Montgomery County
Kyle Wallace, Epidemiologist	Public Health - Dayton & Montgomery County
Melissa Vining, Public Health Nurse II	Public Health - Dayton & Montgomery County
Susan Herzfeld, Epidemiologist	Public Health - Dayton & Montgomery County
Sara Paton, Ph.D., Associate Professor of Epidemiology, Department of	Public Health - Dayton & Montgomery County
Population and Public Health Sciences	and Wright State University
Amanda Lulay	Santa Maria Community Services
Andie Anderson, Wellness Program Intern	Santa Maria Community Services
Aracely Herrera	Santa Maria Community Services
Luz Elena Schemmel, MPA, Wellness and Outreach Director	Santa Maria Community Services
Matthew Clayton, Health Commissioner	Springdale Health Department
Marianne Potina, Vice President, Mission Integration	Springfield Regional Medical Center
Rev. Frank Nation, Vice President of Mission and Culture	TriHealth
Susan M. Murray, Director, Corporate Planning/Market Research	TriHealth

Name Affiliation

Jennifer Brodbeck	TriHealth Outreach Ministries
Johanna Jimenez-Diaz, Community Health Worker	TriHealth Outreach Ministries
Luz Alvarez, Community Health Worker	TriHealth Outreach Ministries
Obed Nkuriragenda, Community Health Worker	TriHealth Outreach Ministries
Christie Kuhns, Chief of Staff and Vice President of Operations & Community	UC Health
Relations	OC Health
Daniel Maxwell, Community/Government Relations Coordinator	UC Health
Kim Klein, RN	Union County Health Department
Jordan Francis, Wellness Coordinator	Wayne Hospital
Margo O'Leary, Director, Marketing-Communications	Wilson Health
Davina Cooper	Women Helping Women

Appendix B. CHNA Public Health Work Group

(Public health representatives attended meetings on 10/26/17, 11/16/17, and 11/28/17 for an ad hoc Work Group with the CHNA Team in addition to other meetings without the CHNA Team. Public health representatives also attended quarterly meetings of CHNA Team with hospitals on 1/29/18, 4/17/18, 8/14/18, and 11/13/18. CHNA Team members also attended regular AOHC SW District meetings on 6/23/17, 8/25/17, and 3/30/18.)

Health Department Name

Treatti Departinent	Hanne
Butler County Health Department	Jenny Bailer
Butler County Health Department	Mita Patel
Champaign County Health District	Gabe Jones
Champaign County Health District	Jeanne Bowman
Cincinnati Health Department	Maryse Amin
Cincinnati Health Department	Sharon Hutchins
Clark County Combined Health District	Christina Conover
Clermont County Public Health	Jackie Lindner
Clermont County Public Health	Julianne Nesbit
Clermont County Public Health	Tara Wilson
Clinton County Health Department	Pam Walker-Bauer
Darke County Health Department	Terry Holman
Greene County Public Health	Don Brannen
Greene County Public Health	Melissa Howell
Hamilton County Public Health	Alexis Grimes Trotter
Hamilton County Public Health	Craig Davidson
Hamilton County Public Health	David Carlson
Highland County Health Department	Jared Warner
Miami County Public Health	Janel Hodges
Ohio Department of Health	Brian Fowler
Preble County Public Health	Erik Balster
Public Health - Dayton & Montgomery County	Barb Marsh
Public Health - Dayton & Montgomery County	Dawn Ebron
Public Health - Dayton & Montgomery County	Kathy Blossom
Public Health - Dayton & Montgomery County	Kyle Wallace
Public Health - Dayton & Montgomery County; Wright State University	Sara Paton
Warren County Combined Health District	Duane Stansbury
Warren County Combined Health District	Dustin Ratliff

Appen	dix C. Cross-walk between Public Health's CHA and I	Nonprofit Hospital's CHNA requirements
Standar	d 1.1 Participate in or lead a collaborative process resulting i	n a comprehensive community health assessment.
	CHA Public Health	CHNA - Nonprofit Hospital
This sect	ion assesses the fact that the process must be collaborative and that the he	ealth department shares data and participates in data analysis.
1.1.1 (1)	Document that process included various partners outside of health department that represent the community populations and health challenges	(1) At least one local or regional governmental public health department with knowledge, information, or expertise relevant to the health needs of the community; (2) Members of medically underserved, low-income, and minority populations in the community, OR individuals or organizations serving or representing the interests of such vulnerable populations; and 6) Identification of all organizations with which the hospital organization collaborated if it is a collaborative CHNA; and 7) Identity and qualifications of any third parties who assisted in conducting a CHNA. (3) Description of how the hospital facility solicited and took into account input received from persons who represent the broad interests of the community it serves (including description of when and how the organization consulted with these persons, identification of any individual providing input who has special knowledge of or expertise in public health by name, title, and affiliation with brief description of the knowledge/expertise; and identification of any individual providing input who is a "leader" or "representative" of populations by name and the nature of the individual's leadership or representative role);
1.1.1 (2)	Provide examples of regular partnership meetings that center around data (new data, review of data, assets and resources that are changing)	
1.1.1 (3)	Document collaborative process used to collect data, identify health issues, and identify existing resources	Collaboration is encouraged, but not mandatory.

	CHA Public Health	CHNA - Nonprofit Hospital									
	This section outlines what has to be included in the document.										
1.1.2 (1)	Data and information from various sources contributed to the community health assessment and how the data were obtained	(2) Description of the process and methods used to conduct the CHNA (including description of the sources and dates of the data used in the assessment; analytical methods applied to identify community health needs; description of information gaps);									
	Qualitative and quantitative data										
	Primary and secondary data	Primary and secondary data is required.									
	Demographics of the population	CHNA needs to identify representation by low-income, minority, medically underserved, and other vulnerable populations.									
	Discuss contributing causes of health disparities Description of factors that contribute to health challenges (health determinants) of specific populations	Hospitals are encouraged to consider non-medical health needs, especially financial and other factors that are barriers to access.									
	Description of existing community assets or resources to address health issues of these high risk populations	(5) Description of resources potentially available to address the significant health needs identified through the CHNA;									
1.1.2 (2)	Opportunity for the local community at large to review and contribute to the assessment	(3) Written comments received on the hospital facility's most recently conducted CHNA and most recently adopted implementation strategy. 4) Prioritized description of the significant health needs of the community identified through the CHNA, along with a description of the process and criteria used in identifying certain health needs as significant and prioritizing those significant health needs;									
1.1.2 (3)	The ongoing monitoring, refreshing, and adding of data and data analysis										
1.1.3 (1)	.This section addresses the health department's efforts to share to Information provided to partner organization concerning the availability of the CHA	he CHA with other agencies, organizations and the public.									
1.1.3 (2)	The availability of the CHA findings to the public	CHNA reports must be posted on a hospital facility's website.									











Improving Public Health & Preventing Chronic Disease

Dignity Health's Community Need Index

Who We Are

Dignity Health is a faith-based, mission-driven organization of more than 65,000 physicians, employees, and volunteers who daily deliver quality, compassionate care to communities across the United States.

Our founders charge us with the responsibility to serve our patients and to partner with others to improve the quality of life. Doing so enables us to be both a presence and a proactive agent for change in our communities.

Why We Exist

Dignity Health is committed to furthering the healing ministry of Jesus. We dedicate our resources to:

- Delivering compassionate, high-quality, affordable health services;
- Serving and advocating for our sisters and brothers who are poor and disenfranchised; and
- Partnering with others in the community to improve the quality of life.

Population Served: 22 million

Employees; 56,000

Physicians: 10,000

Facilities: 300

ER Visits:_____240,000 annually

Babies Delivered: _____66,000 annually

Grants/Investments: \$163 million since 1990

Community Benefit: _____\$1.6 billion in FY12









"Health care matters to all of us some of the time, public health matters to all of us all of the time."

- C. Everett Koop

As one of the largest safety-net providers in the nation, Dignity Health is uniquely positioned to improve the health and wellbeing of a population spanning 22 million people across three states. We exist to protect and enhance the health of the communities we serve, both inside and outside our hospitals' walls.

Excellence for Our Patients, Excellence for Our Communities

When we deliver care in a hospital we are concerned with the individual — body, mind, and spirit — and focus our attention on delivering quality, compassionate care that meets each patient's unique needs. When we extend our care beyond our hospitals' walls we focus our efforts on improving the health of whole communities. And just as we are in a relentless pursuit of excellence in our patient care environments, so too are we engaged in continuous quality improvement in our public health and community benefit planning.

Improving Public Health

Our work begins with an understanding that health cannot be defined simply as the absence of disease. A person's health is affected by many factors including where the person lives, income, educational status, and other social circumstances.

The focus of Dignity Health's public health interventions is therefore based on overall determinants of health. We are committed to developing partnerships with community-based organizations who share our goals to improve health, as well as advocating for policies that improve the health of whole populations equitably.

This work is a fulfillment of our mission, which calls us to advocate for the underserved and partner with others in the community to improve the quality of life.

Applying Scientific Rigor to Community Benefit

To help accomplish this mission imperative, we have challenged ourselves to apply a more scientific approach to our community benefit initiatives, demanding a greater degree of accountability for cost and outcomes. As a result we have developed a tool to help organizations understand the public health needs of every zip code they serve, which in turn helps guide the development of community benefit programming. By aligning our resources to meet the right needs, we believe we can prevent unnecessary hospitalizations, improve public health, and drive down the cost of health care.

Accurate measurement of community need is a crucial first step towards ensuring the overall health of a community. Current community-need assessments rely on highly specific, non-standardized data where the relevance is limited to the individual community. These specialized assessments will continue to be important for community planning. However, for the purpose of large-scale public health programming, a comprehensive and standardized assessment of community need is a prerequisite to the strategic allocation of resources by hospitals, health care organizations, private foundations, and public health systems.

The Nation's First Community Need Index

Dignity Health has developed the nation's first standardized Community Need Index (CNI) in partnership with Truven Health Analytics. In developing this tool we applied the same level of scientific rigor we insist on in the practice of medicine to our public health programming. The CNI identifies the severity of health disparity for every zip code in the United States based on specific barriers to healthcare access. In doing so we have demonstrated the link between community need, access to care, and preventable hospitalization for conditions that, if effectively diagnosed and managed, should be treatable in an outpatient setting.

The ability to pinpoint neighborhoods with significant barriers to health care access is an important new advancement for public health advocates and care providers. And because the CNI considers multiple factors that are known to limit health care access, the tool may be more accurate and useful than existing assessment methods in identifying and addressing the disproportionate unmet health-related needs of neighborhoods.

"People's social and economic circumstances affect their health throughout life, so health policy must be linked to the social and economic determinants of health."

- World Health Organization



A Breakthrough Approach

Rather than relying solely on public health data, the CNI accounts for the underlying social and economic barriers that affect overall health. Using a combination of research, literature, and experiential evidence, Dignity Health identified five prominent socio-economic barriers that enable us to quantify health care access in communities across the nation:

Income Barriers — Percentage of elderly, children, and single parents living in poverty

Research shows that people living on limited incomes are more likely to forego visits to the doctor in order to meet their more pressing financial responsibilities. Low-income wage earners are also less likely to be covered by an employer's health insurance program, and if they are covered, they are often less able to pay their share of health expenses.¹

Cultural/Language Barriers - Percentage Caucasian/non-Caucasian and percentage

of adults over the age of 25 with limited English proficiency

Access to culturally and linguistically competent care is a necessary component in improving health status. Language and culture barriers can contribute to an increased prevalence of disease and lower recruitment into government health programs.² Research has shown that patients whose primary language is not English may be compromised in their understanding of their medical situation, be confused about instructions following hospital discharge, and may not be able to read their prescription labels or understand self-care instruction for chronic conditions.³

Educational Barriers - Percentage without high school diploma

Lack of education has been cited as a major indicator of poor health in many studies. Educational barriers often turn into impediments to employment, further increasing the likelihood of poverty and lack of insurance. Lack of adequate health education also impacts a person's ability to understand medical information or recognize early symptoms of disease.

Insurance Barriers - Percentage uninsured and percentage unemployed

Lack of health insurance forces individuals to forgo primary care treatment options, leading to a markedly increased propensity to be hospitalized for chronic conditions. Employment status also has a substantial impact on the ability of individuals to obtain insurance. A person without health insurance who experiences an injury or a new chronic condition has greater difficulty accessing recommended medical care and takes longer to return to full health, if at all. And if health remains compromised, it could make it more difficult for an uninsured person to obtain health insurance in the future.

Housing Barriers - Percentage renting houses

Increased use of rental housing is associated with more transitory lifestyles, a less stable home and an environment that deters health prevention. For example, rental housing is more likely than owned housing to be sub-standard, in neighborhoods with higher crime rates, lower quality schools, limited healthy food choices and fewer recreational opportunities. This measure does not reflect whether there is a significant population of homeless individuals in an area, a factor that could influence demands on local health systems in addition to the inherent increase in overall health risk from lack of stable shelter.

- 1 DeNavas-Walt C, Proctor BD, Mills RJ. Income, Poverty, et al. Health Insurance Coverage in the United Suits 2003. U.S. Census Bureau Current Population Reports, P60-226 U.S. Government Princip Office, Washington, UC, 2004.
- 2 Reynolds D Improving care and interactions with racially and ethnically diverse populations in healthcare organizations. Journal of Healthcare Management. 2004 Jul-Aug;49(4):237-49.
- 3 William's MV et al. Inadequate functional health literacy among patients at two public hospitals, JAMA, 1995 Dec 6;274(21):1677-82.
- 4 Fisher Wilson | The Crucial Link between Logiscy and Health. Annals Internal Medicine 11/18/2003, vip 139 best 10, 287th 4p
- Holahan J, Arunabh G. The Economic Downturn and Changes in Health Insurance Coverage 2000 4003. Henry J. Kaiser Family Foundation Sept. 2004
- 6 Hadley, Jack, Insurance Coverage, Medical Care Use, and Short Term Health Changes Following an Unintentional Injury of the Onset of a Chronic Condition The Journal of the American Medical Association 2007; 297, 1073-1084
- 7 Diez Roux AV, Merkin SS, Arnett D. et al. Neighborhood of residence and incidence of coronary heart 1990 N Engl J Med. 2001; 345:99 106.
- 8 Macroeconomics and health investing in health for economic development: Report on the commission on Macroeconomics and health. World Health Organization, Geneva 2001

Assigning CNI Scores

To determine the severity of barriers to health care access in a given community, the CNI gathers data about that community's socio-economy. For example, what percentage of the population is elderly and living in poverty; what percentage of the population is uninsured; what percentage of the population is unemployed, etc.

Using this data we assign a score to each barrier condition. A score of 1.0 indicates a zip code with the lowest socio-economic barriers (low need), while a score of 5.0 represents a zip code with the most socio-economic barriers (high need). The scores are then aggregated and averaged for a final CNI score (each barrier receives equal weight in the average). Figure 1, provides an example of CNI scores for a low need community and a high need community.

Figure 1

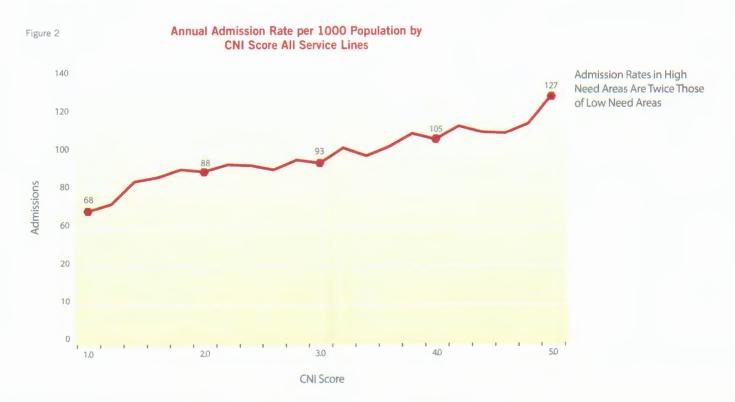
Comparison of CNI Scores for High-Need and Low Need Communities

ncome	Elderly Poverty Child Poverty Single Parent Poverty	3% 8% 32%	3	17% 27% 40%	4	
Cultural	Non-Caucasian Limited English	8% 1%	2	97% 16%	5	
Education	Without HS Diploma	9%	1	45%	5	
insurance	Unemployed Uninsured	4% 13%	2	15% 32%	5	
Housing	Renting %	12%	1	38%	4	
			1.8 (Low Need)		4.6 (High Need)	

What The Scores Mean

A comparison of CNI scores to hospital utilization shows a strong correlation between high need and high use. When we examine admission rates per 1,000 population (where available), we find a high correlation (95.5%) between hospitalization rates and CNI scores. In fact, admission rates for the most highly needy communities (CNI=5.0) are more than 60 percent higher than communities with the lowest need (CNI=1.0), as illustrated in Figure 2.

We have also examined admission rates for ambulatory sensitive conditions, or ASCs. These are conditions such as pneumonia, congestive heart failure and cellulitis where appropriate ambulatory care could prevent or reduce the need for hospital admission. Hospitalization for some conditions may be reduced if persons had access to effective and timely care in the community. Prior care could prevent the onset of certain illnesses, help control an acute episodic illness or condition, or manage a chronic disease or condition. With proper outpatient care these conditions do not generally require an acute care admission.













When admission rates for ASC conditions were compared to CNI scores, we found that the highest need communities were experiencing admission rates almost twice as often (97 %) as the lowest need communities, as shown in Figure 3. Importantly, there was no relationship observed between CNI scores and "marker conditions" — such as appendicitis and heart attack, which require inpatient treatment regardless of socio-economic status. This proves a strong causal relationship between CNI scores and preventable hospitalization for manageable conditions (i.e., ASCs).

Annual Admission Rate per 1000 Population by CNI Score Figure 3 **Ambulatory vs. Marker Conditions** 18.0 Preventable Admissions 16.0 Admissions Ambulatory Sensitive Conditions More Than Twice as Likely **Admissions Marker Conditions** to Occur in High Needs Areas 14.0 Admissions 12.0 8.0 6.0 4.0 Marker Conditions Occur at Same Frequency 2.0 CNI Score

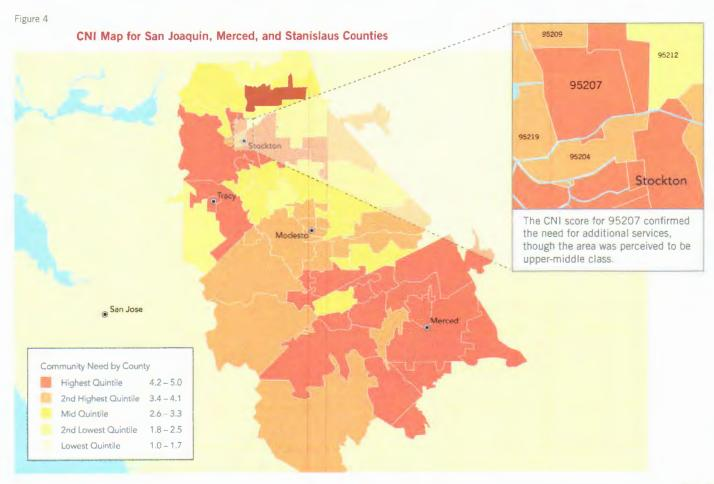
Using the CNI

At Dignity Health, we have used the CNI scores to map the health need of every community we serve. The data and the maps are being used locally by our hospitals and health clinics, and by our community partners, to develop programs and services that address the underlying causes of health disparity.

The CNI map in Figure 4, for example, shows the CNI scores for zip codes in San Joaquin, Merced, and Stanislaus counties in California. The CNI data for these areas confirmed that one zip code was a high need community, even though many thought it to be an upper-middle class area.

The CNI score for 95207 was 4.2, which is in the highest need quintile. This prompted St. Joseph's Medical Center in Stockton (a Dignity Health facility) to collaborate with other community organizations to conduct a more in-depth analysis of what was going on in 95207. The CNI data showed that 48 percent of children in that zip code were living in single parent homes and were in poverty. Further study found that 52 percent of the children in that zip code qualified for the federal "free lunch" program at school. In response, St. Joseph's revised the routes for their CareVan, which now makes regular stops at the elementary schools in the area, providing free health screenings and immunizations.

In Sacramento, California, the CNI also confirmed the need for a community health clinic in the North Highlands area. Within zip codes for the community, as many as 30 percent of residents lack health insurance and up to 43 percent of households are headed by single parents living in poverty. To meet the health need in that area, Dignity Health's Mercy San Juan Medical Center is partnering with a number of community groups to invest an estimated \$300,000 for a community clinic at a local school.



How the CNI Can Improve the Quality of Life and Control Costs

We will update the data in the CNI regularly and track whether our efforts are having an effect on community health and preventable hospitalization for manageable conditions. As an example of the potential benefits of this work, Figure 5 shows the difference in cost for hospitalization versus outpatient treatment for two common ambulatory sensitive conditions — simple pneumonia and ear infection — in San Francisco County for 2004. Had these conditions been detected and treated through effective primary prevention, the savings to the healthcare system would have been nearly \$15 million.

Figure 5


Potential Cost Savings for Outpatient Treatment vs. Inpatient Treatment

	Number of admissions in SF County	1,897	37
	Medicare Hospital Rate	\$8,383	\$3,968
	Medicare Physician Rate	\$455	\$325
	Total Medicare allowable	\$8,838	\$4,293
	Total Cost	\$16,765,591	\$158,848
	Number of admissions in SF County	1,897	37
	Office outpatient 40 min consult	\$742	\$445
	Diagnostics (X-ray, blood tests, etc)	\$300	\$300
	Medication (antibiotics, etc.)	\$100	\$100
	Physician Consult + additional costs	\$1,142	\$845
	Total Cost	\$2,166,659	\$31,276
	Potential savings	\$14,598,933	\$127,572

Likewise, a review of data from the Office of Statewide Health Planning and Development (OSHPD), shows that in San Joaquin, Stanislaus and Merced counties, where Dignity Health operates two hospitals, there were more than 15,500 admissions for ambulatory sensitive (or manageable) conditions. This represents 12.5 percent of all admissions in those counties in 2004. Over time, we believe that effective partnerships between providers, payers, community based organizations, and local governments can create solutions that address disparate health needs and significantly lower the cost of healthcare.







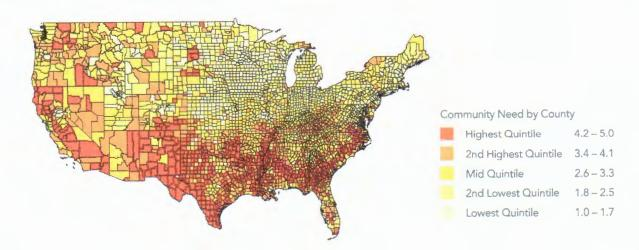
Sharing the CNI to Improve Public Health Nationwide

Dignity Health and Truven have agreed to share the methodology with other health systems and community benefit organizations in an effort to improve community needs analysis nationally. The map in Figure 6 shows the CNI results for every county in the nation and we are actively reaching out to hospitals, health systems, non-profits, and policy makers to provide them with this data.

With this tool communities can become quickly focused on the areas of most need and devote more time and resources to planning interventions that can assure health issues are addressed in sufficient time, and in the most cost effective settings.

The CNI is helping to build coalitions between hospitals, health departments, clinics, health associations, and neighborhood centers. It has influenced emerging bi-partisan legislation to reduce health disparities and is being used by hundreds of providers across the nation. With continued strategic use of the CNI to address the underlying causes of health disparity we can help improve health, control costs, and positively affect the quality of life across our nation.

Figure 6 CNI Map for Every County in the United States



Highest Need Communities in the U.S. (pop. > 500,000)

	Community	CNI Score
1.	Bronx, NY	4.76
2.	Kings, NY	4.67
3.	Hidalgo, TX	4.64
4.	Baltimore City, MD	4.60
5.	Hudson, NJ	4.53
6.	Kern, CA	4.34
7.	Fresno, CA	4.34
8.	El Paso, TX	4.32
9.	Philadelphia, PA	4.29
10	. San Joaquin, CA	4.24

Lowest Need Communities in the U.S. (pop. > 500,000)

Community	CNI Score
1. Bucks, PA	1.99
2. Norfolk, MA	2.13
3. Will, IL	2.19
4. Dupage, IL	2.21
5. Nassau, NY	2.22
6. Montgomery, PA	2.24
7. Oakland, MI	2.26
8. Suffolk, NY	2.35
9. Jefferson, CO	2.36
10. Gwinnett, GA	2.36









For more information about the Community Need Index

please contact Richard Roth (richard.roth@dignityhealth.org).

To learn more about Dignity Health

visit us at www.dignityhealth.org



185 Berry Street, Suite 300 San Francisco, CA 94107-1739

First and Last Name	Individual	Organization	Org. Name (if applicable)	Street Address	ZIP	City	County
			Adams County Creating				
Debbie Ryan		Χ	Healthy Communities	150 Wayne Frye Dr.	45144	Manchester	Adams
Beverly Mathias			Adams Co. Health Dept.	923 Sunrise Ave.	45693	West Union	Adams
Bonnie Pertuset		Χ	Adams Co. Health Dept.	923 Sunrise Ave.	45693	West Union	Adams
Rachel Seaman		Χ	Adams Co. Health Dept.	923 Sunrise Ave.	45693	West Union	Adams
Sonya Meyer		Х	Adams County Children Services Board	300 N. Wilson Dr.	45693	West Union	Adams
Diane Ward		Х	Adams County Commissioner	215 N. Cross St., Ste. 102	45693	West Union	Adams
Sharon Ashley		Χ	Adams County Health Dept.	923 Sunrise Ave.	45693	West Union	Adams
Stephanie Edgington		Χ	Adams County Health Dept.	923 Sunrise Ave.	45693	West Union	Adams
Angie Richmond			Adams County JFS	482 Rice Drive	45693	West Union	Adams
Chris Brooks		Χ	Adams County Senior Citizens Council, Inc.	10835 SR 41	45693	West Union	Adams
Mary Stout			Adams County Senior Citizens Council, Inc.	10835 SR 41	45693	West Union	Adams
Davina Cooper		Χ	l J	482 Rice Drive	45693	West Union	Adams
Alan Bird		Χ	Adams County Regional Medical Center				Adams
Heather Roush		Χ	EHS (WHW)	10140 St. Rt. 125	45168	Decatur	Adams & Brown
Debbie Peters		Χ	Adams Brown Head Start	406 W. Plum St.	45121	Georgetown	Adams & Brown
Amber Malott		Χ	YMCA Greater Cincinnati	750 E. State St.	45121	Georgetown	Adams & Brown
Stacey Sandfoss		Χ	Fitzgerald's Pharmacy	100 E. Plane St.	45106	Bethel	Adams & Clermont
Jill Hilgefone		Х	Faith Community Pharmacy	7033 Burlington Pike, Ste. 4	41042	Florence	Boone

First and Last Name	Individual	Organization	Org. Name (if applicable)	Street Address	ZIP	City	County
				7033 Burlington Pike,			
Tara Leen			Faith Community Pharmacy	Ste. 4	1	Florence	Boone
Kim Brown		Х	ABCAP	406 W. Plum St.	45121	Georgetown	Brown
			Brown County Educational				
Becky Cropper		Χ	Services Center	9231 Hamer Rd.	45121	Georgetown	Brown
			Brown County Educational				
Evelyn Yockey			Services Center	9231 Hamer Rd.	45121	Georgetown	Brown
Margery Paeltz		Χ	Brown County Health Dept.	826 Mt. Orab Pike	45121	Georgetown	Brown
Rusty Vermillion		Χ	Brown County Health Dept.	826 Mt. Orab Pike	45121	Georgetown	Brown
Sister Sharon Wiedmar			Mercy Health			Fairfield	Butler
Mita Patel		Χ	Butler County Health Dept.	301 South Third Street	45011	Hamilton	Butler
Sue Haines		Χ	Butler County Health Dept.	301 South Third Street	45011	Hamilton	Butler
Eileen Turain		Χ	Envision Partnerships	2935 Hamilton Mason Rd.	45011	Hamilton	Butler
Ben Verdow		Χ	Miami University	3151 Hamilton Eaton Rd.	45011	Hamilton	Butler
Sharon Klein			McCullough-Hyde Hospital /TriHealth	110 N. Poplar	45056	Oxford	Butler
Sharman Willmore		Χ	Miami University			Oxford	Butler
			The Christ Hospital Health				
Ashley Clos	Χ		Network		41075	Ft. Thomas	Campbell
Julie Viltrakis	Χ					Ft. Thomas	Campbell
Rhee Floyd	Χ					Ft. Thomas	Campbell
Tamisha Matus	Χ				43009	Cable	Champaign
Brooke Martinez	Χ	Χ	Mercy Health		43072	St. Paris	Champaign
Nichole Clark		Χ	Mercy Health	110 Dublin Ln.	43072	St. Paris	Champaign
Woody Bennett	Χ		Urbana Lions Club		43072	St. Paris	Champaign
Paul Waldsmith		Χ	Champaign Family YMCA	191 Community Dr.	43078	Urbana	Champaign
Gabe Jones		Х	Champaign Health Department		43078	Urbana	Champaign

First and Last Name	Individual	Organization	Org. Name (if applicable)	Street Address	ZIP	City	County
			Observation Havelik December 1		40070		
Jeanne Bowman	\ <u>\</u>	X	Champaign Health Department	1011 of overthe Ave	43078	Urbana	Champaign
Eleanor McGuire	Χ	Х	Medical Reserve Corps	424 Lafayette Ave.	43078	Urbana	Champaign
Ctaggy Laggyaged			Mental Health, Drug & Alcohol Services Board of Logan &	4024 Hilloido Dr	42070	Lirbana	Champaign
Stacey Logwood		V	Champaign Counties	4024 Hillside Dr.	43078	Urbana	Champaign
Jamie Houseman		X	Mercy Health	904 Scioto St.	43078	Urbana	Champaign
Sheri Haines		Х	Mercy Reach	904 Scioto St.	43078	Urbana	Champaign
Don Sanders	X				43078	Urbana	Champaign
Judy Markin	Х				43078	Urbana	Champaign
Lisa Stallsmith	Χ				43078	Urbana	Champaign
Ahsan Ullah		Χ			43078	Urbana	Champaign
Bob McConnell	Χ					Urbana	Champaign
Adam Sorensen	X		Mental Health, Drug & Alcohol Services Board of Logan & Champaign Counties	1521 N. Detroit St.	43357	West Liberty	Champaign
Tammy Nicholl	X	V	Mental Health, Drug & Alcohol Services Board of Logan & Champaign Counties	1521 N. Detroit St.	43357	West Liberty	Champaign
Christine Krimm		Χ	ERS Senior Citizens	199 Sunrise Terrace	45344	New Carlisle	Clark
Nikki Stefanow		Х	Family & Youth Initiative	468 N. Dayton Lakeview Rd.	45344	New Carlisle	Clark
Scott Griffith		Х	Lee's / New Carlisle Farmers Market	301 N. Main St.	45344	New Carlisle	Clark
Doug Free	Χ				45344	New Carlisle	Clark
Katie Rismiller	Χ				45344	New Carlisle	Clark
Patricia Free	Χ				45344	New Carlisle	Clark

First and Last Name	Individual	Organization		Street Address	ZIP	City	County
			Clark County Combined Health				
Sandy Miller	Χ		District	11665 Broadgauge Rd.	45369	South Vienna	Clark
Donna Smith	Χ	Χ			45369	South Vienna	Clark
John Blanton	Χ	Χ	Council of South Vienna		45369	South Vienna	Clark
Toni Keller	Χ	Χ	Mayor of South Vienna	229 N. East St.	45369	South Vienna	Clark
			St. John Baptist Missionary				
Ernest Glenn	Χ		Church		45501	Springfield	Clark
Rita L. Jones		Χ	ERS Retirement Community	102 E. Main St.	45502	Springfield	Clark
			St. John Baptist Missionary				
Eddie Jaudon	Χ		Church		45502	Springfield	Clark
Jackie Jaudon	Х		St. John Baptist Missionary Church		45502	Springfield	Clark
Sandy Sanford	Х		St. John Baptist Missionary Church		45502	Springfield	Clark
Yolanda Bell	Х		St. John Baptist Missionary Church		45502	Springfield	Clark
Cindy Coffman		Χ	United Senior Services	125 W. Main St.	45502	Springfield	Clark
Linda Sauers		Χ	United Senior Services	125 W. Main St.	45502	Springfield	Clark
Gracie Hemphill		Χ	United Way	120 S. Center St.	45502	Springfield	Clark
Valerie Moore	Χ				45502	Springfield	Clark
Beth Dorsey		Х	Clark County Combined Health District	529 E. Home Rd.	45503	Springfield	Clark
Charles Patterson		Χ	Clark County Combined Health District	529 E. Home Rd.	45503	Springfield	Clark
Christina Conover		Χ	Clark County Combined Health District	529 E. Home Rd.	45503	Springfield	Clark
Tina Caporaso		Χ	Clark County Combined Health District	529 E. Home Rd.	45503	Springfield	Clark
Cherry Cydrus		Χ	Clark County Dept. JFS	1345 Lagonda Ave.	45503	Springfield	Clark
Edna Rangel		Χ	Clark County Dept. JFS	1345 Lagonda Ave.	45503	Springfield	Clark

First and Last Name	Individual	Organization	Org. Name (if applicable)	Street Address	ZIP	City	County
			Clark Family & Children First				
Leslie Crew	Χ	Χ	Council	134 S. Lagonda Ave.	45503	Springfield	Clark
Brodie Martinez		Χ	Mercy Health	100 W. McCreight	45503	Springfield	Clark
Teddy Stegner		Χ	Springfield Soup Kitchen	1912 N. Limestone St.	45503	Springfield	Clark
Barbara Sims	Х		St. John Baptist Missionary Church		45503	Springfield	Clark
Sarah Hagenbuch	Χ				45503	Springfield	Clark
Deb Southward	Х	Х	Clark County Pharmaceutical Assoc. (unoff.)		45504	Springfield	Clark
Diane Van Auker		Χ	Community Health Foundation	200 Medical Center Dr.	45504	Springfield	Clark
Joan Elder		Χ	Community Health Foundation	200 Medical Center Dr.	45504	Springfield	Clark
Jeanne Simonton		Х	Mental Health and Recovery Board - Early Childhood	19 W. Home Rd.	45504	Springfield	Clark
Brooke Mather		Χ	Mercy Health	100 W. McCreight	45504	Springfield	Clark
Carolyn Young		Χ	Mercy Health	100 N. McCreight Ave.	45504	Springfield	Clark
Cathy Ingles		Χ	Mercy Health	100 Medical Center Dr.	45504	Springfield	Clark
Marianne Potina		Χ	Mercy Health	100 Medical Center Dr.	45504	Springfield	Clark
Melissa Powell		Χ	Mercy Health	100 Medical Center Dr.	45504	Springfield	Clark
Sheri Haines		Χ	Mercy Health	30 W. McCreight	45504	Springfield	Clark
Susan Slusher		Χ	Mercy Health	100 Medical Center Dr.	45504	Springfield	Clark
Faith Bosland		Χ	Springfield City Youth Mission	1500 Broadway St.	45504	Springfield	Clark
Casey Clark		Χ	Springfield Soup Kitchen	830 W. Main St.	45504	Springfield	Clark
Emma Smales		Χ	Clark County Combined Health District	529 E. Home Rd.	45505	Springfield	Clark
Lori Lambert		Χ	Clark County Combined Health District	2685 E. High St.	45505	Springfield	Clark

First and Last Name	Individual	Organization	` ,	Street Address	ZIP	City	County
			Emergency Management				
Ken Johnson		Χ	Association	3130 E. Main St.	45505	Springfield	Clark
			Mental Health and Recovery				
			Board (of Clark, Greene, and				
Greta Mayer			Madison Counties)	1055 E. High St.	45505	Springfield	Clark
Eric Roberts				3130 E. Main St.	45505	Springfield	Clark
Ellen Dudney		Χ	Pregnancy Resource Clinic	1010 S. Limestone St.	45505	Springfield	Clark
			Rocking Horse Community				
Kent Youngman		Χ	Health Center	651 S. Limestone St.	45505	Springfield	Clark
			Rocking Horse Community				
Kim Bishop Gnau		Χ	Health Center	651 S. Limestone St.	45505	Springfield	Clark
			Rocking Horse Community				
Lisa Saunders		Χ	Health Center	651 S. Limestone St.	45505	Springfield	Clark
Paul Weber		Χ	YMCA	300 S. Limestone St.	45505	Springfield	Clark
			St. John Baptist Missionary				
Pearl Jones	Χ		Church		45506	Springfield	Clark
			St. John Baptist Missionary				
Tina Jones	Χ		Church		45506	Springfield	Clark
			Clark County Coalition				
Carey Jo McKee		Χ	Substance Abuse	McKinley		Springfield	Clark
			Clark County Combined Health				
Vince Carter		Χ	District			Springfield	Clark
Kendra Trumbo	Χ		Mt. Zion				Clark
			St. John Baptist Missionary				
Austin Moore	Χ		Church				Clark
Abigail Clark	Χ		UC Health		45102	Amelia	Clermont
Dennis Braun	Χ				45102	Amelia	Clermont
			Clermont County Mental Health				
Karen Scherra		Χ	and Recovery Board	2337 Clermont Center Dr.	45103	Batavia	Clermont

First and Last Name	Individual	Organization	Org. Name (if applicable)	Street Address	ZIP	City	County
Jackie Lindner		Χ	Clermont County Public Health	2400 Clermont Center Dr.	45103	Batavia	Clermont
			Clermont Developmental				
Sharon Richmond	Χ		Disabilities	2040 US Hwy. 50	45103	Batavia	Clermont
Navdeep Kang		Χ	Mercy Health	3000 Hospital Dr.	45103	Batavia	Clermont
			Mercy Health - Clermont				
Jim Richter		Χ	Hospital	3000 Hospital Dr.	45103	Batavia	Clermont
Margaret Jenkins	Χ	Χ	OSU Extension	4768 Silverwood Dr.	45103	Batavia	Clermont
Carol Kisner	Χ				45103	Batavia	Clermont
Donna Smashey	Χ				45103	Batavia	Clermont
Robert Smashey	Χ				45103	Batavia	Clermont
			UC Area Health Education	1981 James E. Sauls Sr.			
Sharron DiMario		Χ	Center	Dr.	45131	Batavia	Clermont
Angela Underdown	Χ				45120	Felicity	Clermont
Annie Ridener	Χ				45120	Felicity	Clermont
Nancy Davis	Χ				45120	Felicity	Clermont
				5400 DuPont Circle,			
Jen Patrick		Χ	HealthSource of Ohio	Ste.A	45150	Milford	Clermont
Becky Fiscus		Χ	OSU Extension	1000 Locust St.	45160	Owensville	Clermont
Barbara Adams Marin		Χ	Solutions CCRC	953 S. South St.	45177	Wilmington	Clinton
			Brethren Retirement				
Janet Julian		Χ	Community	750 Chestnut St	45331	Greenville	Darke
			Brethren Retirement				
John Warner		Χ	Community	750 Chestnut St	45331	Greenville	Darke
Sharon Deschambeace		Χ	Darke County Chamber	209 East 4th St	45331	Greenville	Darke
Jennifer Barga		Χ	Darke County Health Dept	300 Gurst Ave	45331	Greenville	Darke
Traci Owens			Darke County Health Dept	300 Gurst Ave	45331	Greenville	Darke
			Family Health Services of				
Laurie White		Χ	Darke County	1101 Jackson St	45331	Greenville	Darke

First and Last Name	Individual	Organization	Org. Name (if applicable)	Street Address	ZIP	City	County
Diane Barga		Х	OSU Extension, Darke County	603 Wagner Ave	45331	Greenville	Darke
Kelly Harrison			Recovery + Wellness	600 Walnut St	45331	Greenville	Darke
Jill Brown			Wayne Healthcare	835 Sweitzer St	45331	Greenville	Darke
Michele Acker			Wayne Healthcare	835 Sweitzer St	45331	Greenville	Darke
Terri Flood			Wayne Healthcare	835 Sweitzer St	45331	Greenville	Darke
Rachel Lloyd			YMCA of Darke County	301 Wagner Ave	45331	Greenville	Darke
Sam Casalano		Х	YMCA of Darke County	301 Wagner Ave	45331	Greenville	Darke
Sam Casalano		^	TWOM OF Barke County	1100 Wayne St	73331	Greenville	Darke
Mark McDaniel		χ	Darke County Health Dept	Ste 4000		Troy	Darke
Nancy Lunsford	Х		Highpoint Health	140 Sandra Lynn Dr., Apt. 2	47001	Aurora	Dearborn
Marcia Parcell		Χ	Purdue University - Health and Human Services	229 Main St.	47001	Aurora	Dearborn
Amanda Noell		Χ	VIMDOS Clinic	107 Bridgeway St., #101	47001	Aurora	Dearborn
Craig Beckles		Χ	Heart House	6815 US 50	47004	Aurora	Dearborn
Karry Hollan		Χ	Clearinghouse	411 George St.	47025	Aurora	Dearborn
Laura Rolf		Χ	Big Brothers Big Sisters of Greater Cincinnati	2412 Picnic Woods Dr.		<u> </u>	Dearborn
Amy Rose		Χ	CASA	423 Walnut	47025	Lawrenceburg	Dearborn
Charlotte Ipach	Χ	Χ	CMHC, Inc.	285 Bielby Rd.	47025	Lawrenceburg	Dearborn
Tom Talbot		Χ	,	285 Bielby Rd.	47025	Lawrenceburg	Dearborn
Kelly McDaniel	Х	Χ	Dearborn County Health Department	165 Mary St.	47025	Lawrenceburg	Dearborn
Cassandra Dick		Χ	Dearborn County Health Department	165 Mary St.	47025	Lawrenceburg	Dearborn
Debbie Fehling		Χ	Dearborn County Health Department	165 Mary St.	47025	Lawrenceburg	Dearborn
Louise Burress	Χ		Highpoint Health	600 Wilson Creek Rd.	47025	Lawrenceburg	Dearborn

First and Last Name	Individual	Organization	Org. Name (if applicable)	Street Address	ZIP	City	County
Ricardo Horn	Χ	Χ	Highpoint Health	370 Bielby Rd.	47025	Lawrenceburg	Dearborn
Sarah Siegrist	Χ	Χ	Highpoint Health	600 Wilson Creek Rd.	47025	Lawrenceburg	Dearborn
Angela Scudder		Χ	Highpoint Health	600 Wilson Creek Rd	47025	Lawrenceburg	Dearborn
Beverly Stinson		Χ	Highpoint Health	600 Wilson Creek Rd.	47025	Lawrenceburg	Dearborn
Dawn Walcott		Χ	Highpoint Health	600 Wilson Creek Rd.	47025	Lawrenceburg	Dearborn
Debbie Allen		Χ	Highpoint Health	600 Wilson Creek Rd.	47025	Lawrenceburg	Dearborn
Michael Schwebler		Χ	Highpoint Health	600 Wilson Creek Rd.	47025	Lawrenceburg	Dearborn
Nancy Kennedy		Χ	Highpoint Health	600 Wilson Creek Rd.	47025	Lawrenceburg	Dearborn
Ryan Moretz		Χ	Highpoint Health	600 Wilson Creek Rd.	47025	Lawrenceburg	Dearborn
Jayne Kalilnski		Χ	Highpoint Health WIC	370 Bielby Rd.	47025	Lawrenceburg	Dearborn
Mark Grant		Χ	Ivy Tech	50 Walnut St.	47025	Lawrenceburg	Dearborn
Mark Knigga	Х		Lawrenceburg Community School Corporation	200 Tiger Boulevard	47025	Lawrenceburg	Dearborn
Karl Galey		Χ	Lawrenceburg Schools	200 Tiger Boulevard	47025	Lawrenceburg	Dearborn
Terri Randall		Χ	One Dearborn	500 Industrial Dr.	47025	Lawrenceburg	Dearborn
Karen Snyder		Χ	United Way	227 Walnut	47025	Lawrenceburg	Dearborn
Donna Lohr		Χ	Highpoint Health Physician Practices Highpoint Health Physician			Lawrenceburg	Dearborn
Patty Whitaker		Χ	Practices			Lawrenceburg	Dearborn
Dana Hildebrand		X	LifeTime Resources	13091 Benedict Dr.	47010	Dillsboro	Dearborn, Ohio, Ripley & Switzerland
Dalla Hilueblallu	-	٨		13071 DEHEUICI DI.	47018		a Switzerianu
Mhitney Contro		V	Fayette County Memorial	1420 Columbus Avs	121/0	Washington	Fountte
Whitney Gentry		Х	Hospital	1430 Columbus Ave.	43160	Court House	Fayette
Darcie Scott		Χ	Fayette County Public Health	317 S. Fayette St.	43160	Washington Court House	Fayette
Leigh Cannon		Χ	Fayette County Public Health	317 S. Fayette St.	43160	Washington Court House	Fayette

First and Last Name	Individual	Organization	Org. Name (if applicable)	Street Address	ZIP	City	County
				312 Highland Ave., Ste.		Washington	
Melynda Iles		Χ	HealthSource of Ohio	Н	43160	Court House	Fayette
Pam Beneker	Χ		Brookville Library	Main St.	47012	Brookville	Franklin
			Brookville Library Adult				
Meoldy Gault		Χ	Services	919 Main Street	47012	Brookville	Franklin
			McCullough-Hyde Hospital				
Sharon Klein		Χ	/TriHealth				Franklin
Donna Ross	Χ				45432	Beavercreek	Greene
Titi Oluwabusi	Χ				45434	Beavercreek	Greene
Cheyenne Silvers	Χ				45305	Bellbrook	Greene
Nicole M. Switzer		Х	United Way Greater Dayton Area	33 W. First St., Ste. 500	45402	Dayton	Greene
Nikki Stefanow		Χ	Family & Youth Initiatives	468 N. Dayton Lakeview Rd.	45344	New Carlisle	Greene
Tonya Watkins			Family & Youth Initiatives	468 N. Dayton Lakeview Rd.	45344	New Carlisle	Greene
Gina McFarlane-El		Χ	Five Rivers Health Centers	360 Wilson Drive	45385	Xenia	Greene
Ashley Steveley		Χ	Greene County Public Health	360 Wilson Drive	45385	Xenia	Greene
Sheryl Wynn		Χ	Greene County Public Health	360 Wilson Drive	45385	Xenia	Greene
Don Brannen		Χ	Greene Public Health	360 Wilson Drive	45385	Xenia	Greene
Patricia Trumble		Χ	Kids Learning Place-Xenia	1369 Colorado	45385	Xenia	Greene
Melanie Hart		Χ	OSU Extension	100 Fairground Rd.	45385	Xenia	Greene
Rosi Mackey	Χ				45385	Xenia	Greene
Ashley Colmenero		Χ	Phamily	10921 Reed Hartman		Blue Ash	Hamilton
Lindsay Prescod	Х		CDC Public Health Associate Program		45202	Cincinnati	Hamilton
James S. Berrens		Χ	Crossroad Health Center	5 E. Liberty	45202	Cincinnati	Hamilton
Jordan Oberndorfer		Χ	Crossroad Health Center	5 E. Liberty	45202	Cincinnati	Hamilton

First and Last Name	Individual	Organization	Org. Name (if applicable)	Street Address	ZIP	City	County
Alfonso Cornejo		Χ	Hispanic Chamber	625 Eden Park Dr.	45202	Cincinnati	Hamilton
Robert Brown		Χ	Homeless Coalition	117 E. 12th St.	45202	Cincinnati	Hamilton
Marla Morse		Χ	Oral Health Ohio	200 W. 4th St.	45202	Cincinnati	Hamilton
Jayvon Howard		Χ	Women Helping Women	215 E. 9th St.	45202	Cincinnati	Hamilton
Kristin S. Shrimplin		Χ	Women Helping Women	215 E. 9th St.	45202	Cincinnati	Hamilton
Jorge Perez		Χ	YMCA	1105 Elm St.	45202	Cincinnati	Hamilton
Miriam Crenshaw		Χ	WinMed Health Services	1019 Linn St.	45203	Cincinnati	Hamilton
Yvette Casey-Hunter MD		Χ	WinMed Health Services	1019 Linn St.	45203	Cincinnati	Hamilton
Kayla Eaton		Х	Santa Maria Community Services	Price Avenue	45204	Cincinnati	Hamilton
Della Orth	Χ		Cincinnati Public Schools		45206	Cincinnati	Hamilton
Ella Thomas			Health Care Access Now	2602 Victory Parkway	45206	Cincinnati	Hamilton
Corinya Pitts		Х	J-RAB (Jurisdiction-wide Resident Advisory Board)	1601 Madison Rd	45206	Cincinnati	Hamilton
Diamond Bradford		Χ	J-RAB (Jurisdiction-wide Resident Advisory Board)	1601 Madison Rd	45206	Cincinnati	Hamilton
Jeff Sepate			Cincinnati Recreation Commision	3204 Woodburn	45207	Cincinnati	Hamilton
LiAnne Howard	Χ				45207	Cincinnati	Hamilton
Deacon Mike Cassani		Χ	Mercy Hospital West		45211	Cincinnati	Hamilton
Sarah Sawmiller			Prevention FIRST!	2100 Sherman Ave.	45212	Cincinnati	Hamilton
Andrea Brooks		Χ	City Link	800 Bank St.	45214	Cincinnati	Hamilton
Janice Sowell		Χ	Seven Hills Neighborhood Houses	901 Findlay St.	45214	Cincinnati	Hamilton
Keith Schomaker		Χ	Higher Education Mentoring Initiative	260 E. University Ave.	45219	Cincinnati	Hamilton
Emanuel Brannon	Χ		Winton Hills Youth	2415 W. Clifton Ave.	45219	Cincinnati	Hamilton
Jayson Douglas		Χ	University of Cincinnati LGBTQ Center	Student Life Center 565 Steger	45221	Cincinnati	Hamilton

First and Last Name	Individual	Organization	Org. Name (if applicable)	Street Address	ZIP	City	County
Steve Sunderland		Χ	Cancer Justice Network		45223	Cincinnati	Hamilton
Billy Golden		Χ	Caracole	4138 Hamilton Ave.	45223	Cincinnati	Hamilton
Brittany Richardson		Χ	Caracole	4138 Hamilton Ave.	45223	Cincinnati	Hamilton
Jamie Leslie	Χ		University of Cincinnati		45223	Cincinnati	Hamilton
Erin Smiley	Χ				45223	Cincinnati	Hamilton
Alicia Tidwell		Χ	Health Care Access Now	2602 Victory Parkway	45226	Cincinnati	Hamilton
Prencis Wilson		Χ	City of Cincinnati Primary Care		45227	Cincinnati	Hamilton
Michaela Oldfield		Χ	Greater Cincinnati Regional Food Policy Council	5030 Oaklawn Dr.	45227	Cincinnati	Hamilton
Wade Johnston		Χ	Tri-State Trails Green Umbrella	5030 Oaklawn Dr.	45227	Cincinnati	Hamilton
Rashaan Anderson		Χ	Center for Closing the Health Gap	3120 Burnet Ave.	45229	Cincinnati	Hamilton
Vanessa Gentry		Χ	Center for Closing the Health Gap	3120 Burnet Ave., Ste. 201	45229	Cincinnati	Hamilton
Erin Saul		Χ	Cincinnati Children's Hospital Medical Center	3333 Burnet Ave.	45229	Cincinnati	Hamilton
Lamont Tubbs		Χ	Cincinnati Children's Hospital Medical Center	3333 Burnet Ave.	45229	Cincinnati	Hamilton
La'Voya Behanan		Χ	Cincinnati Children's Hospital Medical Center	3333 Burnet Ave.	45229	Cincinnati	Hamilton
Mona Monsour		Χ	Cincinnati Children's Hospital Medical Center	3333 Burnet Ave.	45229	Cincinnati	Hamilton
Seleta Bishop		Χ	Cincinnati Children's Hospital Medical Center	3333 Burnet Ave.	45229	Cincinnati	Hamilton
Eric Washington			Cincinnati Health Department	3101 Burnet Ave.	45229	Cincinnati	Hamilton
Ashley Clos		Χ	The Christ Hospital Health Network	2130 Auburn Ave.	45229	Cincinnati	Hamilton

First and Last Name	Individual	Organization		Street Address	ZIP	City	County
			The Community Builders -				
Jennifer Foster	Χ		Health Champion		45229	Cincinnati	Hamilton
Dan Maxwell		Χ	UC Health	3200 Burnet Ave.	45229	Cincinnati	Hamilton
Kristy Davis		Χ	UC Health	3200 Burnet Ave.	45229	Cincinnati	Hamilton
Audrey Scott					45229	Cincinnati	Hamilton
Carrie Douglas		Χ	Cincinnati Board of Health	7610 Reading Road	45237	Cincinnati	Hamilton
Barbara Tobias		Χ	Health Collaborative	11629 Mt. Holly	45240	Cincinnati	Hamilton
Jan Harper		Χ			45240	Cincinnati	Hamilton
Khrys Styles		Χ	The KASSIE Project	P.O. Box 46197	45246	Cincinnati	Hamilton
Lauren Brinkman	Х		Cincinnati Health Department NAMI (National Alliance on		45247	Cincinnati	Hamilton
Valerie Walker		Х	Mental Illness) -Urban Greater Cinti	1556 Blair Ave.	45247	Cincinnati	Hamilton
Mohammad Alam			Retired from Cincinnati Health Department		45249	Cincinnati	Hamilton
Noah Kling		Χ	Proud Scholars	P.O. Box 14901	45250	Cincinnati	Hamilton
Tammy Mentzel	Х				45255	Cincinnati	Hamilton
Jun Ying			UC College of Medicine	3230 Eden Ave.	45267	Cincinnati	Hamilton
Tony Fairhead			Childhood Food Solutions			Cincinnati	Hamilton
Camille Jones		Χ	Cincinnati Health Department			Cincinnati	Hamilton
Mary Fairbanks		Χ	Cincinnati Health Department			Cincinnati	Hamilton
Brendan Faux	1	Χ	DSA			Cincinnati	Hamilton
Craig Davidson			Hamilton County Public Health			Cincinnati	Hamilton
April Moorman		Х	Health Care Access Now			Cincinnati	Hamilton
André Williams		Χ	Mercy Health			Cincinnati	Hamilton
Sr. Cheryl Erb		Χ	Mercy Health			Cincinnati	Hamilton

First and Last Name	Individual	Organization	`	Street Address	ZIP	City	County
			Northern Kentucky University				
Beth Hamon	Χ		(NKU)			Cincinnati	Hamilton
Ishan Ghildyal		Х	Phamily			Cincinnati	Hamilton
Stacey Barteston	Χ		Sisters of the Heart Network			Cincinnati	Hamilton
Sara Obando		Χ	Su Casa			Cincinnati	Hamilton
Giovanna Alvarez		X	Su Casa / Catholic Charities Southwest Ohio			Cincinnati	Hamilton
Josh Arnold		Х	Talbert House	2600 Victory Parkway		Cincinnati	Hamilton
Clardinia Green		Х	TriHealth	, ,		Cincinnati	Hamilton
Toni Miller		Х	Walnut Hills Area Council	2640 Kemper Lane		Cincinnati	Hamilton
Kiana Trabue	Χ			·		Cincinnati	Hamilton
Jason Harris		Χ	LADD			Cincinnati	Hamilton
Kristin Harmeyer		Х	LADD			Cincinnati	Hamilton
Daniel Noel	Χ		CareSource		45402	Dayton	Hamilton
Kristin Rolph	Χ		CareSource		45402	Dayton	Hamilton
Maggie Biddle		Χ	Health Collaborative	534 Heritage Square	45030	Harrison	Hamilton
Josh Montgomery		Х	Children's Hunger Alliance	10945 Reed Hartman Highway, Suite 122	45242	Cincinnati	Hamilton & Montgomery
Dan Benson, Sr.			Star Pathways, LLC	5868 Alder Court	45044	Liberty Township	Hamilton & Montgomery
Chelsey Smith			Highland District Hospital	1275 N. High St.	45133	Hillsboro	Highland
Kelly Tolle		Χ	Highland District Hospital	1275 N. High St.	45133	Hillsboro	Highland
Jennifer Cline		Χ	Welcome House Street Outreach	1132 Greenup St.	41011	Covington	Kenton
Ellen Curtin		Χ	Rose Garden Center for Health & Healing	2020 Madison	41014	Covington	Kenton
Mark Wilson		Χ	St. Elizabeth	1 Medical Village Dr.	41017	Edgewood	Kenton
Sara Hamilton		Χ	St. Elizabeth Healthcare	1 Medical Village Dr.	41017	Edgewood	Kenton

First and Last Name	Individual	Organization	Org. Name (if applicable)	Street Address	ZIP	City	County
Scott Sedmak		Χ	St. Elizabeth Healthcare	1 Medical Village	41017	Edgewood	Kenton
Georgia Cooper	Х				43311	Bellefontaine	Logan
Ashley Spence Bruce Jamison			Community Health & Wellness Partners of Logan County Piqua Police	4879 US Rt. 68 South 100 N. Wayne St.	43357 45356	West Liberty Piqua	Logan Miami
				280 Loomey Rd., Ste.			
Nancy Horn			Samaritan Behavioral Health	204	45356	Piqua	Miami
Janel Hodges		Χ	Miami Co. Public Health	510 W. Water St.	45373	Troy	Miami
Alisha Barton		Χ	OSU Extension	201 W. Main St.	45373	Troy	Miami
Matthew Ruemping		Χ	Joshua Recovery			Troy	Miami & Montgomery
Kim McGuirk		_	Tri County Board	1100 Wayne St., Ste. 4000	45373	Troy	Miami, Darke & Shelby
Molly Hallock		Χ	Kettering Health Network	2145 N. Fairfield Rd.		Beavercreek	Montgomery
Noelle Dayoub Shirley Fuchs		X	Fairhaven Church Fairhaven Church	2482 Sycamore Hills Drive 637 E. Whipp Rd.	45459 45459	Centerville Centerville	Montgomery Montgomery
Jamie Campbell	V	Χ	Sinclair Community College	37 Meeting House Road	45459	Centerville	Montgomery
Benette Decoux	Х				45315	Clayton	Montgomery
Jane Keiffer		Χ	Artemis Center	310 W. Monument Ave.	45402	Dayton	Montgomery
Shanise Wade		Χ	Community Health Centers of Greater Dayton	1323 W. 3rd St.	45402	Dayton	Montgomery
Marty Heidi			Cong. Mike Turner	120 W. 3rd St., #305	45402	Dayton	Montgomery
David Gerstner		Χ	Dayton Fire Dept/ Dayton MMRS	300 N. Main St.	45402	Dayton	Montgomery

First and Last Name	Individual	Organization		Street Address	ZIP	City	County
Trudy Elder		Χ	Homefull	33 W. 1st St.	45402	Dayton	Montgomery
Jo Mikesell		X	Miami Valley Child Development Centers	215 Horace	45402	Dayton	Montgomery
Cameron Walker			Miami Valley Urban League	907 W. 5th St.	45402	Dayton	Montgomery
Carrieron Walker			Montgomery County	707 11. 01.1 01.	10 102	Dayton	Workgomery
Heather Koehl		Χ	Educational Service Center	200 S. Keowee	45402	Dayton	Montgomery
				409 E. Monument Ave.,			
Linda Stagles		Χ	NAMI Montgomery County	Suite 2	45402	Dayton	Montgomery
Diane Ewing		Χ	Premier Health	110 N. Main St	45402	Dayton	Montgomery
Shaun Hamilton		Χ	Premier Health	110 N. Main St.	45402	Dayton	Montgomery
Gwen Helton		Χ	Sinclair Community College	444 W. Third St.	45402	Dayton	Montgomery
Michelle Cox		Χ	Sinclair Community College	444 W. Third St.	45402	Dayton	Montgomery
Ali Schulze			YMCA of Greater Dayton	118 W. First St., Ste. 300	45402	Dayton	Montgomery
Tia Lurie		Χ	YWCA Dayton	141 W. 3rd St.	45402	Dayton	Montgomery
Dion Sampson	Χ				45402	Dayton	Montgomery
Alfredo Avila-Sanchez	Χ				45403	Dayton	Montgomery
Andi Hock	Χ				45403	Dayton	Montgomery
Matthew Noordsij-Jones	Χ				45403	Dayton	Montgomery
Nick Violet	Χ				45403	Dayton	Montgomery
Rev. Joy Simpson	Χ				45403	Dayton	Montgomery
Stacy Sandberg	Χ				45403	Dayton	Montgomery
Sherri Kavanaugh	Χ				45405	Dayton	Montgomery
Michelle Randall		Х	Good Samaritan Hospital / Premier Health Health Ministries	2200 Philadelphia Dr., Suite 444	45406	Dayton	Montgomery
Monica Sutter		Χ	Premier Health	2222 Philadelphia Dr.	45406	Dayton	Montgomery
Hunter Cardwell	Χ				45406	Dayton	Montgomery
Lydia Rose Radcliffe	Х				45406	Dayton	Montgomery

First and Last Name	Individual	Organization	Org. Name (if applicable)	Street Address	ZIP	City	County
Quiana Bickham	Χ				45406	Dayton	Montgomery
Tiffany Brion	Χ				45406	Dayton	Montgomery
Esther Grayson	Х				45407	Dayton	Montgomery
Linda Lopez		V	Pfizer	3341 Beaumonde Lane	45409	Dayton	Montgomery
John Miller		X	Reach Out	25 E. Foraker	45409	Dayton	Montgomery
Sharon Sherlock	\ \ \ \ \ \ \ \ \ \ \ \ \ \ \ \ \ \ \	Х	Reach Out	25 E. Foraker	45409	Dayton	Montgomery
Bobbi Young	X				45409	Dayton	Montgomery
Danny Gillian	X				45409	Dayton	Montgomery
Darlene Cain Smith	X				45409	Dayton	Montgomery
David Tobias	X				45409	Dayton	Montgomery
Deborah Jo Thomas	X				45409	Dayton	Montgomery
Diane Stillwill	Х				45409	Dayton	Montgomery
Gerry Williams	Х				45409	Dayton	Montgomery
James Jeffery	Χ				45409	Dayton	Montgomery
Jane Behr	Χ				45409	Dayton	Montgomery
Mary E. Ocampo	Χ				45409	Dayton	Montgomery
Nancy Lobel	Χ				45409	Dayton	Montgomery
Paul Murray	Χ				45409	Dayton	Montgomery
William Wellmeier	Χ				45409	Dayton	Montgomery
Keisha Anderson	Χ	Χ	Eastway Behavioral	600 Wayne Ave.	45410	Dayton	Montgomery
Kevin McGhee		Χ	Central State University Extension	525 Valley Oak Court	45415	Dayton	Montgomery
Becki Ravencraft		Χ	Help Me Grow	1133 S. Edwin C. Moses	45417	Dayton	Montgomery
Mike Flannery		Х	MonDay Community-Based Correctional Facility	1951 S. Gettysburg	45417	Dayton	Montgomery
Robbie Brandon		Χ	Sunlight Village	3320 W. Third St.	45417	Dayton	Montgomery
Mark Asbrock	Х		, , ,		45417	Dayton	Montgomery
Ndidi Achebe	Χ				45417	Dayton	Montgomery

First and Last Name	Individual	Organization	Org. Name (if applicable)	Street Address	ZIP	City	County
Hannah Miller	Χ				45419	Dayton	Montgomery
Greg Singer		Χ	Common Pleas Court	41 N. Perry Street	45422	Dayton	Montgomery
Geraldine Pegues		Χ	Montgomery County	451 W. Third St., 9th fl.	45422	Dayton	Montgomery
Jerry Mallicoat		Χ	Public Health	117 S. Main St.	45422	Dayton	Montgomery
Jean de Dieu Mukunzi	Χ				45424	Dayton	Montgomery
Wendie Jackson		Χ	Cornerstone Project	4124 Lincoln Ave.	45432	Dayton	Montgomery
Duane Stansbury	Χ				45449	Dayton	Montgomery
Jane Eckels		Χ	Alzheimer's Association Miami Valley	31 W. Whipp	45459	Dayton	Montgomery
Bob Stoughton		Χ	Fitz Center		45469	Dayton	Montgomery
Shawn Imel		Χ	GDAHA	241 Taylor Street		Dayton	Montgomery
Teresa Russell		Χ	Montgomery County Sheriff's Office	330 W. 2nd St.		Dayton	Montgomery
Colleen Smith		Χ	Samaritan Behavioral Health			Dayton	Montgomery
Jennifer Bush		Χ	Sinclair Community College			Dayton	Montgomery
Jill Ginter		Χ	Sinclair Community College			Dayton	Montgomery
Kim Ludgate		Χ	Sinclair Community College			Dayton	Montgomery
Laneisha Gardner		Χ	Sinclair Community College	73 Crown Ave.		Dayton	Montgomery
Jordan Dotson		Χ	Wright State University Hall Hunger Initiative			Dayton	Montgomery
Jacqueline Slate	Χ					Dayton	Montgomery
Marie Walters	Χ					Dayton	Montgomery
Randy Phillips	Χ					Dayton	Montgomery
Sandy Daugherty	Χ					Dayton	Montgomery
Sharon Hawkins	Χ					Dayton	Montgomery
Tiffany Pullen	Χ				45405	Dayton	Montgomery
Abevukunola							
Arowosegbe	Χ				45406	Dayton	Montgomery
Austin Railey	Χ				45406	Dayton	Montgomery
Reginald Henderson	Χ				45406	Dayton	Montgomery

Appendix E. List of Community Meeting Attendees

First and Last Name	Individual	Organization	Org. Name (if applicable)	Street Address	ZIP	City	County
Ja'net Graham	Χ				45417	Dayton	Montgomery
Jonathan D. Meyer	Χ				45417	Dayton	Montgomery
Sharon Rhodes Hawkins		Χ	Gem City Market / Ohio Nurses Association Dist. 10	830 Union Blvd., #104	45322	Englewood	Montgomery
Angy El-Khatib	Χ				45322	Englewood	Montgomery
Yvette Dorsey-Benson		Χ	Star Pathways, LLC	5868 Alder Court		Liberty Township	Montgomery
Kyle Shaw		Χ	Whole Truth Ministries	709 Kercher Street	45342	Miamisburg	Montgomery
J. Cumming	Χ				45342	Miamisburg	Montgomery
<u> </u>			Clark County Combined Health				
Elizabeth Evans		Χ	District	125 E. Pugh Dr.	45066	Springboro	Montgomery
Joy Tufano	Χ				45416	Trotwood	Montgomery
Lorrie A. Tufano	Χ				45416	Trotwood	Montgomery
Stephanie Kellum	Χ				45426	Trotwood	Montgomery
Tiffany Brown	Χ				45426	Trotwood	Montgomery
Shawna Smith-Patton	Χ				45406	Upper Dayton View	Montgomery
Tom Reed	Χ				45377	Vandalia	Montgomery
David Morse	Χ				45414		Montgomery
Stacey Smith		Χ	Sinclair Community College				Montgomery
Stacey Thomas		Χ	Sinclair Community College				Montgomery
Aaron Glett	Χ						Montgomery
Chad Jaenke	Χ						Montgomery
Jeanette Caden	Χ						Montgomery
Johnson Rukunao	Χ						Montgomery
Karen Torres	Χ						Montgomery
Maria Garcia	Χ						Montgomery
Marsha Russell	Χ						Montgomery
Micah Bidwell	Χ						Montgomery

Appendix E. List of Community Meeting Attendees

First and Last Name	Individual	Organization	Org. Name (if applicable)	Street Address	ZIP	City	County
Reveco Hernandez	Χ						Montgomery
Sonia Trejo	Χ						Montgomery
Stefan Voss	Χ						Montgomery
Sylvia Neverest	Χ						Montgomery
Erik Balster		Χ	Preble County Public Health	615 Hillcrest Drive	45320	Eaton	Preble
Nan Smith		Χ	Preble County Public Health	615 Hillcrest Drive	45320	Eaton	Preble
				450 Washington-Jackson			
Becky Morin		Χ	Preble County YMCA	Rd.	45320	Eaton	Preble
Kelsey Kimbler		Χ	Register-Herald			Eaton	Preble
Peggy Bishop		Χ	Village of New Paris	3113 Lincoln St.	45347	New Paris	Preble
Mary Jane Thomas		Χ	Village of New Paris Council	301 W. Cherry St.	45347	New Paris	Preble
Maddy Ketcham		Χ	Area Health Education Center		47006	Batesville	Ripley
Taylor Meyers		Χ	Area Health Education Center	13 E. George St.	47006	Batesville	Ripley
Rose Gauck	Χ	Χ	Highpoint Health	1843 N. Cord, 450E	47031	Milan	Ripley
Tina Butt		Χ	Highpoint Health	960 Doesprings Dr.	47041	Sunman	Ripley
Jane Yorn		Χ	Safe Passage	P.O. Box 235	47006	Batesville	Ripley & Dearborn
Mark Cardosi			Southeastern Ohio Legal Services	800 Gallia St., Ste. 700	45662	Portsmouth	Scioto
Sheila Lundy		Χ	Samaritan Works	130 N. Main Ave.	45365	Sidney	Shelby
Steven Tostrick			Sidney-Shelby Co. Health Dept.	·	45365	Sidney	Shelby
David O'Leary			Sidney-Shelby Co. YMCA	300 E. Parkwood	45365	Sidney	Shelby
Fred Simpson		Χ	Wilson Health	695 Winding Ridge	45365	Sidney	Shelby
Stephanie Dunkle-Blatter			Wilson Health / Shelby County Surgical	915 Michigan St., Ste. 202	45365	Sidney	Shelby
Greg Kennebeck		Χ	Wilson Hospital	915 Michigan St.	45365	Sidney	Shelby
Kay Copeland	Χ				45365	Sidney	Shelby

Appendix E. List of Community Meeting Attendees

First and Last Name	Individual	Organization		Street Address	ZIP	City	County
Kim McGuirk		Χ	Tri County Board				Shelby
Amanda Migosk	Χ				47353	Liberty	Union
Jane Liming	Χ				47353	Liberty	Union
Patricia Lafuse	Χ				47353	Liberty	Union
Sheri Gulde	Χ				47353	Liberty	Union
Susanne Gulde	Χ				47353	Liberty	Union
Connie Maples	Х				47331	Connersville	Union & Fayette (IN)
Jonathan Westendorf		Χ	City of Franklin Division of Fire & EMS	45 E. 4th St.	45005	Franklin	Warren
Russ Whitman		Χ	Franklin Police Department	400 Anderson St	45005	Franklin	Warren
Brianna Higgins		Х	Miami University	1008 Country Creek Dr.	45036	Lebanon	Warren
Jerri Langworthy		Χ	United Way Warren County	3989 US 42	45036	Lebanon	Warren
Ryan Cook		Χ	Warren County Regional Planning Commission		45036	Lebanon	Warren
Julie Knueven		Χ	Solutions	50 Greenwood Ln	45066	Springboro	Warren
Barbara Adams Marin		Χ	Solutions CCRC	50 Greenwood Ln	45066	Springboro	Warren
Larry Hollingshead		Χ	Premier Health				Warren
Kristy Davis		Χ	UC Health				Warren

Appendix F. Sample Flyers



May 1st, 2nd, and 3rd COMMUNITY HEALTH NEEDS

Mercy Health, TriHealth, UC Health, The Christ Hospital, Lindner Center of HOPE, Cincinnati Children's, and Clermont County Public Health

Wants to know what <u>YOU</u> think. Come to this free public meeting to give your opinion about Clermont County's top health needs, what you can do to improve health, and any barriers to receiving healthcare.



YOU CAN HELP SHAPE THE FUTURE OF HEALTHCARE

Please plan to attend on one of the following meeting dates:

May 1, 2018

Public Library Miami Township Branch 5920 Buckwheat Road Milford, OH 45150

May 2, 2018

Public Library Felicity Branch 209 Prather Road Felicity, OH 45120

May 3, 2018

Batavia Township Community Center 1535 Clough Pike Batavia, OH 45103

All meetings will be held from 6:00 – 7:30 p.m.

Attendees will be entered into a random drawing for a \$10 gift card from Walmart

(up to 20 gift cards will be distributed at each meeting)

We'd like to hear your voice.

Let us know if you can attend: send email to rsvp@healthcollab.org or call 513.878.2862.



2019 Clark County Community Health Needs Assessment

May 31, 2018 9:00 - 10:30 AM Rocking Horse Community Health Center

June 14, 2018 6:00 - 7:30 PM New Carlisle Smith House

> June 18, 2018 6:00 - 7:30 PM St. John Missionary Baptist Church

June 21, 2018 6:00 - 7:30 PM Clark County Public Library

June 28, 2018 9:00 - 10:30 AM Springfield Regional Medical Center

June 28, 2018 6:00 - 7:30 PM South Vienna Town Hall

WE NEED YOU.

The Clark County Combined Health District and Mercy Health want to know what you think. Come to a series of public meetings to give your opinion about Clark County's top health needs, what you can do to improve health, and any barriers to receiving healthcare.

Please RSVP by calling (937) 390-5600 ext. 291 or click here: https://www.surveymonkey.com/r/ClarkCommunity







Appendix G. Sample Meeting Agenda



Community Meeting Agenda

Welcome (10 min)

- 1. Introduction of Facilitators and Hosts
- 2. Sign-In Sheet
- 3. Review of Agenda

Purpose of Meeting (10 min)

- 1. Background
- 2. Counties Served by CHNA
- 3. Sources of Input

Brainstorming about Community Health Needs (60 min)

- 1. Ground Rules
- 2. Handouts
- 3. Discussion about Health Needs
- 4. Top Priorities

Next Steps (10 min)

Links to Current Surveys

Link for individual consumers: https://www.surveymonkey.com/r/CHNAconsumer

Link for agencies: https://www.surveymonkey.com/r/CHNAagency

Appendix H. Participating Agencies (Meeting or Survey)

ABCAP-Adams Brown Economic Opportunities

Adams Brown Head Start

Adams County Health Department

Adams County Children's Services Board

Adams County Creating Healthy Communities

Adams County Regional Health Center

Adams County Senior Citizens Council, Inc.

Alzheimer's Association Miami Valley

Artemis Center

Big Brothers, Big Sisters of Greater Cincinnati

Brethren Retirement Community

Brookville Library

Brown County Educational Services Center

Brown County Health Department

Butler County Health Department/Health District

Cancer Justice Network

Caracole

CASA

Center for Closing the Health Gap

Champaign Family YMCA

Champaign Health Department

Children's Hunger Alliance

Christ Hospital Health Network

Cincinnati Board of Health

Cincinnati Children's Hospital

Cincinnati Health Department

Cincinnati Fire Department

City of Franklin Division of Fire & EMS

City of Springfield Fire Rescue

City Link

Clark County Combined Health District

Clark County Coalition Substance Abuse

Clark County Jobs and Family Services

Clark County Emergency Management Agency

Clark ESC

Clark County Family and Children's First Council

Clermont County Mental Health and Recovery Board

Clermont County Public Health

Clermont Developmental Disabilities

Colerain Township Department of Fire and EMS

Community Action Commission of Fayette County

Community Health Centers of Greater Dayton

Community Health and Wellness Partner of Logan County

Council on Aging

Council on Rural Services

Cradle Cincinnati

Crossroad Health Center

Darke County Chamber of Commerce

Darke County Health Department

Dayton Fire Dept/ Dayton MMRS

Dearborn County Health Department

Delhi Township Fire Department

Eastway Behavioral

Elm Street Clinic

Envision Partnerships

Epilepsy Foundation Greater Dayton Region

Faith Community Pharmacy

Fairhaven Church

Family Health Services of Darke County

Fayette County Board of Developmental Disabilities

Fayette County Memorial Hospital

Fayette County Public Health

Fitz Center

Fitzgerald's Pharmacy

Five Rivers Health Centers

Franklin Police Department

GDAHA

Good Samaritan Hospital/Premier Health Health Ministries

Graceworks

Greater Cincinnati Regional Food Policy Council

Green Township Fire & EMS

Greene County Public Health

Hamilton County Public Health

Hamilton County Sheriff's Office

Health Source of Ohio

Helathcare Access Now

Health Collaborative

Healthsource of Ohio

Heart House

Help Me Grow

Higher Education Mentoring Initiative

Highland County Health Department

Highland District Hospital

Highpoint Health

Highpoint Health Physician Practices

Highpoint Health WIC

Hispanic Chamber

Homefull

Homeless Coalition

Ivy Tech

Joshua Recovery

Kettering Health Network

Kids Learning Place-Xenia

LADD

Lawrenceburg Schools

Lighthouse Youth Services

McCullough-Hyde Hospital /TriHealth

Medical Reserve Corps

Mental Health and Recovery Board - Early Childhood

Mental Health and Recovery Board (of Clark, Greene, and Madison Counties)

Mercy Health

Mercy Reach

Miami County Job and Family Services

Miami County Public Health

Miami University

Miami Valley Child Development Centers, Inc.

Miami Valley Urban League

Montgomery County Educational Service Center

Montgomery County Sheriff's Office

NAMI-Greater Cincinnati

NAMI-Montgomery County

NKCAC

Nutrition Education Program

One Dearborn

Opportunities for Ohioan's with Disabilities

Oral Health Ohio

Ohio State University-Extension

Paint Valley ADAMH Board

Piqua Police

Preble County General Health District

Preble County WIC Program

Preble County Public Health

Preble County YMCA

Pregnancy Resource Clinic

Premier Health

Prevent Blindness, Ohio Affiliate

Proud Scholars

Purdue University - Health and Human Services

Reach Out

Recovery + Wellness

Register-Herald

Riverside of Miami County Developmental Disabilities

Rocking Horse Community Health Center

Rose Garden Center for Health & Healing

Safe Passage

Samaritan Behavioral Health

Samaritan Works

Santa Maria Community Services

Scioto Paint Valley Mental Health Center

Seven Hills Neighborhood Houses

Sidney-Shelby County Health Department

Sidney-Shelby County YMCA

Sinclair Community College

Solutions CCRC

Southeastern Ohio Legal Services

Springfield City Youth Mission

Springfield Soup Kitchen

Star Pathways, LLC

St. Elizabeth Healthcare

Su Casa

Sunlight Village

The Salvation Army

Talbert House

TriHealth

Tri-State Trails Green Umbrella

UC Health

United Senior Services

United Way of Greater Cincinnati

United Way of Greater Dayton Area

United Way Warren County

University of Cincinnati LGBTQ Center

University of Cincinnati Medical Center

University of Kentucky Nutrition Program

Village of New Paris

VIMDOS Clinic

Walnut Hills Area Council

Warren County Regional Planning Commission

Wayne Healthcare

Welcome House Street Outreach

Whole Truth Ministries

Wilson Health

WinMed Health Services

Women Helping Women

Wright State University Hall Hunger Initiative

YMCA of Darke County

YMCA of Greater Cincinnati

YWCA of Greater Dayton

Appendix I. Online Consumer Survey Questions

- In which County do you live?
 Adams/Boone/Brown/Butler/Campbell/Champaign/Clark/Clermont/Clinton/Darke/
 Dearborn/Fayette/Franklin/Greene/Hamilton/Highland/Kenton/Ohio/Miami/
 Montgomery/Preble/Shelby/Switzerland/Union/Warren
- Please check if you live in one of these cities:
 City of Cincinnati/City of Hamilton/City of Middletown/City of Springdale/City of Dayton/Other (please specify)
- 3. What are the most serious health issues facing your community?
- 4. Which important health issues are being handled well in your community? Please give an example.
- 5. Which important health issues are not being addressed enough in your community? What more could be done?
- 6. What would you say is the most important child health issue in your community?
- 7. What would you say is the most important thing that can be done to improve child health in your community?
- 8. What is the biggest barrier to child wellness in your community?
- 9. What can you do to improve your health?
- 10. Where are some of the places you know that can help with health-related issues in your community?
- 11. What are some of the financial barriers to receiving health care in your community?
- 12. What are some of the non-financial barriers?
- 13. What is your perception of the overall health status of your community? Excellent/Very Good/Good/Fair/Poor
- 14. Given the health issues facing the community, which ones would be your top priorities?
- 15. Which of the following terms best describes the area where you live? Urban/Suburban/Small Town/Rural/Other (please specify)

Optional:

- 16. What is your ZIP Code?
- 17. What is your name?
- 18. What is your street address?
- 19. What City do you live in?
- 20. What State do you live in?
- 21. What is your race?

White/Black or African American/American Indian or Alaska Native/Asian/ Native Hawaiian or Other Pacific Islander/Other (please specify)

Appendix I. Health Department Survey Questions

- Which County or other jurisdiction(s) do you serve?
 Adams/Boone/Brown/Butler/Campbell/Champaign/Clark/Clermont/Clinton/Darke/
 Dearborn/Fayette/Franklin/Greene/Hamilton/Highland/Kenton/Ohio/Miami/
 Montgomery/Preble/Shelby/Switzerland/Union/Warren/City of Cincinnati/City of
 Dayton/City of Hamilton/City of Middletown/City of Springdale/Other (please specify)
- 2. What are the most serious health issues facing your community?
- 3. Which important health issues are being handled well in your community? Please give an example.
- 4. Which important health issues are not being addressed enough in your community? What more could be done?
- 5. What would you say is the most important child health issue in your community?
- 6. What would you say is the most important thing that can be done to improve child health in your community?
- 7. What is the biggest barrier to child wellness in your community?
- 8. What can the people, whom your department serves, do to improve their health?
- 9. Where are some of the places you know that can help with health-related issues in your community?
- 10. What are some of the financial barriers to receiving health care in your community?
- 11. What are some of the non-financial barriers?
- 12. What is your perception of the overall health status of your community? Excellent/Very Good/Good/Fair/Poor
- 13. Given the health issues facing the community, which ones would be your top priorities?
- 14. What populations within your community are most impacted by these health issues?
- 15. Which of the following terms best describes the areas you primarily serve? Urban/Suburban/Small Town/Rural/Other (please specify)
- 16. What is the ZIP Code for your primary location?

- 17. What is your name?
- 18. What is your title?
- 19. Please give a brief description of your professional qualifications (required by the IRS). If a team or committee collaborates, provide the description for a senior leader.
- 20. What is the name of your Health Department?
- 21. What is your street address?
- 22. In which City is your Health Department located?
- 23. In which State is your Health Department located?

Appendix J: Public Health Respondents

Name	Title of Person Submitting	Qualifications	Health Department/District	Street	City	ST	ZIP
Angie Ruther	RN Supervisor	ASN	Franklin County Health Department	1010 Franklin Avenue Suite 210	Brookville	IN	47012
Regina Crouch	RN, PHN	Public Health Nurse	Ohio County Public Health	117 Sixth Street	Rising Sun	IN	47040
Mary Calhoun	Nurse Health Educator and Public Health Nurses	B.A. C.F.S.	Dearborn County Health Department	165 Mary Street	Lawrenceburg	IN	47025
Betty Lucas	Health Administrator	Senior Health Administrator	Switzerland County Health Department	1190 W. Main Street Suite 300	Vevay	IN	47043
Kim Klein	Public Health Nurse	RN	Union County Health Department	6 West South Street	Union	IN	47353
N/A	N/A	Public Health Educator	Northern Kentucky Health Department	8001 Veterans Memorial Drive	Florence	KY	41042
Beverly S Mathias	PHN, Administrator	RN, BSN	Adams County Health Department	923 Sunrise Ave	West Union	ОН	45693
Harold Vermillion	Health Commissioner	BBA, MSA	Brown County Health Department	826 Mt. Orab Pike	Georgetown	ОН	45121
Jenny Bailer	Health Commissioner	RN, MS, APHN-BC	Butler County General Health District	301 S. Third Street	Hamilton	ОН	45011
Gabe Jones	Health Commissioner	МРН	Champaign Health District	1512 S US Hwy 68, Suite Q 100	Urbana	ОН	43078
Allison Franklin/Marilyn Crumpton, MD (answers compiled as a group)	PHAB Accreditation Coordinator		Cincinnati Health Department	3101 Burnet Avenue	Cincinnati	ОН	45229
Jackie Phillips	Health Commissioner	RN, BSN, MPH	City of Middletown Health District	1 Donham Plaza	Middletown	ОН	45042
Charles Patterson	Health Commissioner	RS, MBA	Clark County Combined Health District	529 E Home Road	Springfield	ОН	45503
Charles Patterson	Health Commissioner	RS, MBA	Clark County Combined Health District	529 East Home Road	Springfield	ОН	45503
Julianne Nesbit	Health Commissioner	МРН	Clermont County Public Health	2275 Bauer Rd, Suite 300	Batavia	ОН	45103
Pamela Bauer	Health Commissioner	MPH, MBA, Registered Sanitarian , Certificate in Epidemiology	Clinton County Health District	111 S. Nelson Avenue	Wilmington	ОН	45177
Various	Health Commissioner and Senior Staff	Team consisting of: DVM, RS, REHS, BS	Darke County Public Health	300 Garst Avenue	Greenville	ОН	45331
Fayette County Public Health, Supervisors	Deputy Health Commissioner	Team consisting of: MPH, RS, RN, SW	Fayette County Public Health	317 S. Fayette Street	Washington Court House	ОН	43160
Melissa Howell	Health Commissioner	MSN, MBA, MPH	Greene County Public Health	360 Wilsin Drive	Xenia	ОН	45385
Kay L Farrar	Health Commissioner	BSN	Hamilton City Health Department	345 High St	Hamilton	ОН	45011
Tim Ingram	Health Commissioner	BS and MS, Registered Sanitarian	Hamilton County Public Health	250 William Howard Taft, 2nd Floor	Cincinnati	ОН	45219
Jared Warner	Health Commissioner	Masters of Environmental Management, Registered Sanitarian	Highland County General Health District	1487 North High Street, Suite 400	Hillsboro	ОН	45133
Janel Hodges	Epidemiologist	Epidemiologist	Miami County Public Health	510 West Water Street	Troy	ОН	45373
Donna Laake	President of Norwood City Council	RN	Norwood Health Department	5407 Moundcrest Drive	Norwood		45212

	Title of Person						
Name	Submitting	Qualifications	Health Department/District	Street	City	ST	ZIP
Amy Welker	Director of Health & Sanitation	Registered Sanitarian	Piqua City Health Department	201 W. Water Street	Piqua	ОН	45356
Erik Balster	Health Commissioner	REHS, MPH, RS	Preble County Public Health	615 Hillcrest Drive	Eaton	ОН	45320
Jeff Cooper	Health Commissioner	Health Commissioner	Public Health - Dayton & Montgomery County	117 South Main Street, 2nd Floor	Dayton	ОН	45422
Steven Tostrick	Health Commissioner	MPH, REHS, RS	Sidney-Shelby County Health Department	202 W. Poplar	Sidney	ОН	45365
Matt Clayton	Health Commissioner	BS, RS	Springdale Health Department	11700 Springfield Pike	Springdale	ОН	45246
Duane Stansbury	Health Commisioner		Warren County Health District	416 S East Street	Lebanon	ОН	45036

Appendix K. Categories for Qualitative Data

Guidance for Applying Categories to Meeting and Survey Comments

Note: These are notes provided by the lead consultant to the sub-contractors. The sub-contractors checked each other's work. The lead consultant helped with guidance and reviewed all final results. Therefore three people concurred on the final categories used in the report. One person decided on the initial tags, based on this document, and a different team member reviewed them and highlighted areas for discussion.

In general, a category means a collection of related topics and/or concepts, such as 'Access to care.' A sub-category for 'Access to care' would be an answer such as 'Lack of providers'. When all comments had been tagged, a dominant sub-category might emerge as a category due to frequent mentions. Redundant tags were then removed. For example, if 'Lack of providers' became a separate category due to high frequency of mentions, then it no longer retained its 'Access to care' tag. For the financial and non-financial barriers questions, the sub-category was preferred for its specificity.

Access to care/services – Use this for general barriers or gaps and also as a shared theme for: Lack of providers; Lack of specialists; Transportation; Providers don't take insurance; No care or services available locally; Can't afford care/services; Cost of medication; High deductible; Can't afford co-pay; Don't have insurance. But also capture specifics for Transportation; Cost of medication; Co-pay; High deductible; Cost of care (when specific cost issue is missing); Lack of or no insurance; or Inadequate insurance.

Addiction – Tag as Sub-category and also use Substance abuse.

Adverse Childhood Experiences (ACEs) – Tag this when it appears. It's a Sub-category of Mental Health. If trauma is mentioned, also tag for Trauma. If children are mentioned specifically, and depending on context, it may also be tagged for 'Child mental health' or 'Care for children.'

Allergies – Also Chronic disease

Alzheimer's – Use Dementia; Alzheimer's is a form of dementia.

Cancer – Tag as Cancer. Okay to also use Chronic disease.

Cardiovascular disease – Only tag when mentioned specifically. When responses cite Congestive heart failure, Heart attack, Heart disease, Hypertension, or Stroke, use those words. Chronic disease also applies.

Care for children – Use 'care for children' when evidence is cited for a variety of care, such as afterschool programs, child care, foster care, general well-being. Can be used for ages 0-17. Use this for 'societal' care, when society doesn't seem to be providing adequate care/resources to help children. Otherwise use new 'Parenting/Family' Category (more about a relative caring for a child, for example.)

Care for elderly – Can include types of care or services that the elderly need such as caregivers, homedelivered meals, care at home, respite care, elder day care. Concern about falls for the elderly fits here.

Child mental health – Sub-category of Mental health. Often connected to childhood trauma or ACEs.

Cholesterol – Tag as is, if it's mentioned as an issue. It could be categorized as Healthy behavior if they are trying to lower it.

Chronic disease – Use this as a general term and also when people cite: heart disease, stroke, cancer, diabetes, hypertension, allergies, or arthritis. For heart, stroke, cancer, and diabetes, also tag the individual disease.

Clinics/hospitals – Use this to include community health centers, federally qualified health centers (FQHCs), free clinics, surgery centers, ambulatory care centers, urgent care, emergency departments, store-based clinics, and other similar places where medical care and services are rendered. For school-based clinics/services, use the SBHC Category instead.

Communicable disease -- Includes all types of infections that can be transmitted from one human to another: sexually transmitted infections (chlamydia, gonorrhea, herpes, HIV/AIDS, syphilis), flu, and Hepatitis are Sub-categories. Can also include Food-borne illness.

Communication – Might be System of care (or Cultural competence) if referencing doctors, hospitals, etc. Most often, it refers to Health education and/or promotion (when health information is not known by members of the public).

Community collaboration – Use this for collaboration among organizations and for community-wide coalitions or initiatives, such as heroin task forces, Cradle Cincinnati, Quick Response Teams (led by public safety departments usually).

Contraception or spacing children (not related to infant mortality) – Use Reproductive health.

Coordinated education for chronic disease – Use Health education/promotion

Coordination – Use this for care coordination, care continuity, and case management unless the context indicates a system issue or a societal issue.

Cost – Use Access to care/services. Be more specific for: co-pay, high deductible, cost of insurance, cost of medications, cost of medical equipment, out-of-pocket, etc.. Cost of care is the general category when Cost is mentioned specifically but not the type of cost. (It can also cover cost of office visit.)

Crime – Use Social determinants of health with Crime as a Sub-category.

Culture (as barrier) – Use Social determinants of health with Culture as a Sub-category. Examples might come from Appalachian, rural, African-American, Mexican culture and include not asking for help, importance of family, value on privacy, etc. Capture issues related to Cultural Competence separately; it can occur under Access, Communication, Discrimination, or Professional education, depending on context.

Dementia/Alzheimer's – Alzheimer's is a type of dementia and can be captured as a Sub-category

Dental – Can include all things dental and oral health – need for prevention (e.g., fluoride), screening, treatment. Usually this is also an Access to care/services issue, especially where dentist ratio is poor and or dentists don't accept Medicaid.

Depression – Use Mental health

Diabetes – Also Chronic disease

Discrimination – Includes racism, sexism, bias, cultural competence, unfair or withheld treatment based on perceived gender, national origin, ethnicity, etc. Racism and Cultural competence are emerging are Sub-categories and should be tagged separately. This can be related to Access, Barriers, or Social Determinants of Health (SDH), depending on context.

Domestic violence – Sub-category of Violence but capture both. If you're not sure, see Sub-categories under Violence (below).

Don't know/Unsure/NA

Drink less alcohol – Sub-category of Healthy behaviors

Drink more water – Sub-category of Healthy behaviors

Drugs – Use Substance abuse as the Category and also include a Sub-category tag if a specific drug is mentioned (e.g., heroin, opioids, prescription drugs, meth, alcohol)

Eat healthier – Sub-category of Healthy behaviors

Education – Use this if they are talking about formal education, e.g., finishing high school, going to college, elementary curriculum (vs. Health education). Lack of education might also be mentioned as a Barrier or SDH, depending on context

Employment – Sub-category of SDH usually, but lack of work can be cited as a barrier. Job training fits here.

Environmental health – This can include unsafe housing conditions, living near pollution, pest infestation, living in a neighborhood where it's dangerous for children to play outside, lead paint, unsafe drinking water, etc.

Exercise more – Sub-category of Healthy behaviors

Falls at home – Sub-category In-home safety under Environmental health Category, but can be also tagged for 'Care for Elderly,' if falls of elderly people is the issue.

Fluoride – Use Dental Category.

Follow doctor's instructions – Sub-category of Healthy behaviors

Food insecurity – Tag for food insecurity and food desert; Sub-category of Healthy foods/Nutrition.

Foodborne illness – Use Communicable disease

Foster care – Sub-category under Care for children Category

Funding (or lack of funding) – Use for need for program funding, government funding, etc. not about individual's resources

Gender-based Violence – Use this term as a Sub-cateogry only if the respondent used it specifically. Otherwise see Sub-categories under Violence (below).

Get enough sleep – Sub-category of Healthy behaviors

Go to doctor/Get regular check-ups – Can be a subset of Wellness.

Grandparents raising kids – Use Parenting/Family Category

Health disparity – Sub-category of Discrimination, but okay to use both.

Health education/promotion – This can include brochures, health fairs, communications, outreach, social media campaigns, etc. (the presence of health education) or the flip side when people ask for more information about a health topic or cite that they don't know about disease, resource, etc.

Health equity – Use Health disparity

Health fairs – Use Health education/promotion

Health literacy – People may be receiving health education but don't comprehend it. Use Health education/promotion but okay to tag as Sub-category.

Health outreach – Use Health education/promotion.

Healthcare workforce – Separate from Workforce in general which comes under SDH. Could be a system issue, depending on context.

Healthy behaviors – Use this for issues over which people may have some degree of choice – obesity (list as Sub-category), smoking, tobacco use, use of alcohol or drugs (<u>not</u> addiction or abuse). It's okay to just tag the specific behavior. Obesity may also be mentioned as a risk factor for Chronic disease.

Healthy food/nutrition – Includes healthy eating, knowing how to cook, knowledge about nutrition, junk food, poor diet, access to healthy food (cost can be considered separately). New Sub-category of 'Food insecurity' is for both food insecurity and food desert.

Heart – Tag 'Heart' when mentioned. It is usually mentioned as a Chronic disease.

Heroin – Tag as 'Heroin' and Substance abuse.

High blood pressure – Use hypertension.

Home health – Usually mentioned as Care for elderly who need help of home healthcare aides to stay in their homes, but depending on context could also apply to children, people with disabilities, access, environment, or system of care

Homelessness – Use SDH but keep this as a Sub-Category

Homicide – Use Violence; this is a Sub-category

Hospital – Use Clinic/Hospital

Housing – Use SDH but keep this as a Sub-category. Affordable housing is included here and could also be a cost issue, depending on context.

Hygiene – Includes bed bugs, hoarding, no access to laundry, lice, handwashing, etc.

Hypertension – Tag to use for hypertension and high blood pressure. It's a Sub-category of Chronic disease.

Illegal drugs - Use Substance abuse

Income – Use Poverty if low-income is referenced.

Immigrant health – Use if issues pertain to people who entered the country illegally and/or legal residents who might suffer the same issues due to perception of them as foreigners. Also use if the word immigrant or immigration is used. Can be combined with policy if the government or legislation is mentioned. Don't use this just because the survey respondent is Latino, Burundi, or Asian.

Immunization – Use Wellness.

Infant mortality – Includes preterm birth, low birth weight, prematurity, NICU, SIDS, and babies born addicted (also tag them for Addiction).

In-home safety – Sub-category of Environmental health

Injuries – Don't create a new Category if this applies to In-home safety and/or falls at home

Insurance – Sub-category of Access to care/services. Tags for Inadequate insurance (e.g., doesn't cover all services or providers don't accept it) and Lack of or no insurance.

Integration of medical care – Use Coordination unless the comment references a system issue.

Interpersonal Violence (IPV) - Use this term as a Sub-cateogry only if the respondent used it specifically. Otherwise see Sub-categories under Violence (below).

Lack of information – Use Health education

Lack of medical insurance – Access to care/services is the Category.

Language (as barrier) – Use Social determinants of health with Language as a Sub-category. It might become part of Health Literacy, but tag the phrase used by the respondent.

Lead poisoning – Sub-category of Environmental Health

LGBTQ – Tag if issue(s) are connected to gender identity, transgender, etc. For example, you might tag both discrimination AND LGBTQ, depending on the context.

Lose weight -- Sub-category of Healthy behaviors

Low birth weight – Use Infant mortality

Low income – Use Poverty

Mammogram – Use Wellness and Women's Health

Maternal Health – Depending on context, could be tagged Infant mortality or Women's Health

Medical check-ups – Use Wellness as theme. For 'ways to improve health,' tag as Regular check-ups/doctor visits.

Mental health – Sub-categories include depression, suicide, self-harming, trauma, Adverse Childhood Experiences (ACEs). If ACEs or trauma are specifically mentioned for children, then also categorize as 'Child mental health'

Need information – Use Health education/promotion

None (if this is the participant's exact answer) – If a question is left blank, then use Don't know/NA.

Nutrition information – Use Healthy Foods/Nutrition

Ob/Gyn – Use Women's Health unless abortion or contraception are mentioned (Reproductive health) or delivering a healthy baby (Infant mortality)

Obesity – Depending on comment and context, could be Sub-category of Healthy Behaviors or Subcategory of Chronic disease

Opiate and Opioid – Tag as 'Opioid' and Substance abuse.

Opportunity for exercise – This refers more to unavailability of resources in the community and not the individual's motivation or level of activity. It references adequate programs and spaces, such as parks, playgrounds, YMCAs, trails, bike paths, etc.

Parenting/Family – Similar to Social/Emotional health but specifically mentioning parent, grandparent, family, or other relative. Includes parents who might be absent, unengaged, neglectful, don't know how to parent effectively, don't take children to doctor, grandparents raising grandchildren, etc.

Participate/Get involved in community – Sub-category of Healthy behaviors

Personal responsibility – Sub-category of Healthy behaviors

Physical Inactivity – Tag 'as is;' also a Sub-category of Healthy behaviors

Police – When used in Latino surveys as request for more police patrols – Use Public safety Category.

Policy – Use whenever law, regulation, government, or health policy is invoked. Can also be used if an issue is about advocacy on a larger scale but NOT advocacy for self or another individual.

Poverty – Its own Category and a Sub-category of SDH. Also use to cover 'low-income,' 'poor,' etc.

Pregnancy prevention or spacing – Use Reproductive health.

Prenatal care – Use Infant mortality but could also be a Sub-category of Women's Health.

Preventive care – Use Wellness

Provider's cultural competence – Use System of care, Communication, and/or Discrimination, depending on context. If this comes up frequently, it might become its own category.

Public safety – Residents feel safe in their community.

Quality of healthcare - Use System of care

Quit smoking – Sub-category of Healthy behaviors

Racism – This is a Sub-category of Discrimination but use both terms if 'racist' or 'racism' is mentioned specifically.

Respiratory disease (e.g., lung, Chronic Obstructive Pulmonary Disease or COPD, asthma) -- Also can be Chronic disease

Safety – Could be Public safety Category (police, fire, safe neighborhoods, safe playgrounds, etc.) or Inhome safety Sub-category

School-based health centers – Sub-categories include mentions of mental health, dental, or vision care being provided at a SBHC – Also may use the Mental health, Dental, or Access to care/services categories (Since this is coming up a lot, don't put SBHCs under Clinic/Hospital although it is technically a Sub-category)

Screenings – Use Wellness Category. This can include mobile mammography.

Skin cancer - Use Cancer

Sleep – Sub-category of Healthy behaviors

Smoking – Sub-category of Healthy behaviors

Social determinants of health – Can include culture, language, race, ethnicity, geography, education, housing, homelessness, poverty, employment, environment

Social/emotional health – New Category for concerns that don't neatly fit under Mental health (i.e., not a diagnosis). For example, emotional intelligence, socialization, learning how to manage feelings, self-control, interacting with other people.

Specialist – Use Access to care/services but can be more specific (e.g., lack of pediatricians, no Ob/Gyn, no local mental health for children, need to leave county to see specialist, specialist only comes to town once a week)

Stigma – Tag whenever mentioned. It's most often used with Mental health or Substance abuse.

Stop use of illegal drugs – Sub-category of Healthy behaviors

Stress, or stress management – Sub-category of Healthy behaviors

Stroke – Sub-category of Chronic disease

Substance abuse – Use this general Category but also capture addiction and specific names of drugs (e.g., heroin, opioids, prescription drugs, alcohol, methamphetamine) as sub-categories

Suicide – Use as its own Category for now. It might be categorized later under Mental Health and/or Violence.

System of care – Issues related to delivery of care, such as siloes, patient-centered medical home, Feefor-service, infrastructure, poor communication, poor hand-offs

Take prescribed medications – Sub-category of Healthy behaviors

Technology – This is a Sub-category of the Social/emotional health Category, specifically referring to the overuse or dependence on personal devices (phone, gaming, checking social media)

Teen pregnancy – Use Reproductive health

Tobacco – Sub-category of Healthy behaviors

Transportation – This is an important Sub-category of Social determinants of health and also under Access to care. It is also its own Category as a barrier. Financial=can't afford car, can't afford gas, can't afford bus fare. Non-financial=don't have car; no or poor public transportation.

Trauma – Sub-category of Mental health but use both tags. Specify if it's being mentioned in the context of children or childhood by also using Child mental health.

Vaccination – Use Wellness.

Vascular disease -- Use Cardiovascular disease

Violence – Can include assault, crime, domestic violence, rape, homicide. Also Social determinants of health Category. Here are some possible Sub-categories:

- Interpersonal Violence (IPV)— Violence between individuals, can be stranger, family, or partner
- Domestic Violence (DV) Violence between people who know each other. This can include intimate partner violence, gender-based violence, elder abuse, child abuse, violence against immigrants, violence in relationships between men, date rape, and violence against people with disabilities.
- Gender-based Violence Violence against women or violence because of gender or sexual orientation.

Vision - Also usually an Access to care/services issue

Wellness – Can include preventive care, screenings, vaccination, immunization – If the question is about 'ways to improve health,' then 'go to doctor' or 'regular checkups' are valid categories

Workforce – Identify if this is an Education and/or Employment issue (Social determinants of health) or Healthcare workforce (which can stand on its own but might also be related to Access, Cultural competence, System of care, or other categories – depending on context)

Women's health – Includes any pertinent issue not otherwise captured under Reproductive health or Infant mortality

Appendix L. List of Data Sources

Indiana

Measure	Data Source(s)	Years
Demographics		
Percentage of population not proficient in English	CHR - American Community Survey	2010-2014, 2011-2015, 2012-2016
Percentage of population that is 65 and older	CHR - Census Population Estimates	2014, 2015, 2016
Percentage of population that is American Indian/Alaskan Native	CHR - Census Population Estimates	2014, 2015, 2016
Percentage of population that is Asian	CHR - Census Population Estimates	2014, 2015, 2016
Percentage of population that is below 18 years of age	CHR - Census Population Estimates	2014, 2015, 2016
Percentage of population that is Hispanic	CHR - Census Population Estimates	2014, 2015, 2016
Percentage of population that is Native Hawaiian/Other Pacific Islander	CHR - Census Population Estimates	2014, 2015, 2016
Percentage of population that is non-Hispanic African American	CHR - Census Population Estimates	2014, 2015, 2016
Percentage of population that is non-Hispanic white	CHR - Census Population Estimates	2014, 2015, 2016
Percentage of population that is rural	CHR - Census Population Estimates	2010
Population	CHR - Census Population Estimates	2014, 2015, 2016
Health Outcomes		
Child mortality (rate per 100,000)	CHR - CDC WONDER mortality data	2010-2013, 2012-2015, 2013-2016
Chronic lower respiratory disease deaths age 65+ (rate per 100,000)	CDC WONDER Online Database, July 2017	2016, 2017
Diabetes deaths (rate per 100,000)	CDC WONDER Online Database, July 2017	2016, 2017
Heart disease deaths (rate per 100,000)	CDC WONDER Online Database, July 2017	2016, 2017
HIV incidence (rate per 100,000)	State Health Department	2011-2015
HIV prevalence (rate per 100,000)	CHR - National Center for HIV/AIDS, Viral Hepatitis, STD, and TB prevention	2011-2015
Infant mortality (rate per 1,000 births) **	CHR - CDC Wonder mortality rate	2006-2012, 2007-2013, 2010-2016
Causes of death	CDC Wonder - Cause of Death & Underlying Causes of Death	2011, 2012, 2013, 2014, 1999-2016

Measure	Data Source(s)	Years
Premature age-adjusted mortality (rate per 100,000)	CHR - CDC WONDER mortality data	2014-2016, 2013-2015, 2014-2016
Stroke deaths (rate per 100,000)	CDC WONDER Online Database, July 2017	2016, 2017
Length of Life		
Years of potential life lost before age 75	CHR - National Center for Health Statistics	2011-2013, 2012-2014, 2014-2016
Quality of life		
Alzheimer's disease or related disorders Medicare beneficiaries (%)	CDC WONDER Online Database, July 2017	2016, 2017
Low birthweight (%)	CHR - National Center for Health Statistics	2007-2013, 2008-2014, 2010-2016
Poor mental health days (in past 30 days)	CHR - BRFSS	2014, 2015, 2016
Poor or fair health (%)	CHR - BRFSS	2014, 2015, 2016
Poor physical health days (in past 30 days)	CHR - BRFSS	2014, 2015, 2016
Suicide (rate per 100,000)	Indiana State Department of Health	2011-2015
Total preterm live births (%)	Indiana State Department of Health	2011-2015
Health Behaviors		
Access to exercise opportunities (%)	CHR - Business Analyst ESRI, Delorme map data, & US Census Tigerline Files	2010 & 2014, 2010 & 2016
Adult obesity (%)	CHR - CDC Diabetes Interactive Atlas	2012, 2013, 2014
Adult smoking (%)	CHR - BRFSS	2014, 2015, 2016
Alcohol-impaired driving deaths (%)	CHR - Fatality Analysis Reporting System	2010-2014, 2011-2015, 2012-2016
Binge/Excessive drinking (%)	CHR - BRFSS	2014, 2015, 2016
Chlamydia incidence (rate per 100,000)	Indiana State Department of Health	2012-2016
Diabetes (%)	CHR - CDC Diabetes Interactive Atlas	2014,
Drug poisoning deaths (per 100,000)	CHR - CDC WONDER mortality data	2012-2014, 2013-2015, 2014-2016,
Food environment index	CHR - USDA Food Environment Atlas, Map the Meal Gap	2013, 2014, 2015

Measure	Data Source(s)	Years
Food insecurity (%)	CHR - Map the Meal Gap	2013, 2014, 2015
Gonorrhea incidence (rate per 100,000)	Indiana State Department of Health	2012-2016
Heroin poisoning overdose deaths (per 100,000)	Indiana State Dept of Health, Health Stats Explorer 2012- 2016	2012-2016
Limited access to healthy foods (%)	CHR - USDA Food Environment Atlas, Map the Meal Gap	2010, 2015
Motor vehicle crash deaths (per 100,000)	CHR - National Center for Health Statistics	2007-2013, 2009-2015, 2010-2016
Obesity (% Moderately, Severely, Very Severely)	GCCHSS	2012, 2014, 2017
People with a usual primary care provider (%)	GCCHSS	2012, 2014, 2017
Physical exercise in the past month (% Yes)	GCCHSS	2012, 2014, 2017
Physical inactivity (%)	CHR - CDC Diabetes Interactive Atlas	2012, 2013, 2014
Smoking (% Current Smoker)	GCCHSS	2012, 2014, 2017
Teen births (per 1,000 age 15-19)	CHR - National Center for Health Statistics	2007-2013, 2008-2014, 2010-2016
Total syphilis (rate per 100,000)	Indiana State Health Department	2012-2016
Clinical Care		
Dentists (ratio)	CHR - Area Health Resource File/National Provider Identification File	2014, 2015, 2016
Diabetic screening (% HbA1c)	CHR - Dartmouth Atlas of Health Care	2013, 2014
Health care costs (Medicare per enrollee)	CHR - Dartmouth Atlas of Health Care	2013, 2014, 2015
Mammography screening (%)	CHR - Dartmouth Atlas of Health Care	2013, 2014
Mental health providers (ratio)	CHR - CMS, National Provider Identification File	2015, 2016, 2017
NP, PA, CNS (ratio)	CHR - CMS, National Provider Identification file	2015, 2016, 2017
Preventable hospital stays (per 1,000 Medicare enrollees)	CHR - Dartmouth Atlas of Health Care	2013, 2014, 2015
Primary care physicians (ratio)	CHR - Area Health Resource File/American Medical Association	2015
Uninsured % (Total)	CHR- US Census Bureau Small Area Health Insurance	2013. 2014, 2015

Measure Data Source(s) Years

Cocial & Facusaria Factors	()	
Social & Economic Factors		2242 2242
Children eligible for free lunch (%)	CHR - National Center for Education Statistics	2012-2013, 2014-2015, 2015-2016
Children in poverty (%)	CHR - Small Area Income and Poverty Estimates	2014, 2015, 2016
Children in single-parent households (%)	CHR - American Community Survey	2010-2014, 2011-2015, 2012-2016
Family Type (2-parent, single parent)	American Community Survey	2010-2014, 2011-2015, 2012-2016
High school graduation (%)	CHR - data.gov, supplemented w/ National Center for Education Statistics	2014-2015
Homicide rate (per 100,000)	Centers for Disease Control and Prevention, National Center for Health Statistics. Multiple Cause of Death 1999-2016 on CDC WONDER Online Database	2012-2016
Injury deaths (per 100,000)	Centers for Disease Control and Prevention, National Center for Health Statistics. Multiple Cause of Death 1999-2016 on CDC WONDER Online Database	2015-2016
Median household income (\$)	CHR - Small Area Income and Poverty Estimates	2014, 2015, 2016
Some college (%)	U.S. Census Bureau, American Community Survey 5-Year Estimates	2012-2016
Unemployment (%)	CHR - Bureau of Labor Statistics	2014, 2015, 2016
Violent crime (per 100,000)	CHR - Uniform Crime Reporting - FBI	2010-2012, 2012-2014
Physical Environment		
Annual average ambient concentrations of PM2.5 in mg/m3	CDC, EPA	2011-2013
Ozone - # of days with maximum 8-hour average ozone concentration over the NAAQS	CDC, EPA	2011-2013
Cancer		
Cancer incidence, Breast (rate per 100,000)	Indiana State Department of Health	2011-2015
Cancer incidence, Colon (rate per 100,000)	Indiana State Department of Health	2011-2015
Cancer incidence, Kidney (rate per 100,000)	Indiana State Department of Health	2011-2015

Measure	Data Source(s)	Years
Cancer incidence, Lung (rate per 100,000)	Indiana State Department of Health	2011-2015
Cancer incidence, Oro-pharyngeal (rate per 100,000)	Indiana State Department of Health	2011-2015
Cancer incidence, Overall (rate per 100,000)	Indiana State Department of Health	2011-2015
Cancer incidence, Prostate (rate per 100,000)	Indiana State Department of Health	2011-2015
Cancer incidence, Thyroid (rate per 100,000)	Indiana State Department of Health	2011-2015
Cancer incidence, Uterus (rate per 100,000)	Indiana State Department of Health	2011-2015
Cancer mortality, Breast (rate per 100,000)	Indiana State Department of Health	2011-2015
Cancer mortality, Colon (rate per 100,000)	Indiana State Department of Health	2011-2015
Cancer mortality, Kidney (rate per 100,000)	Indiana State Department of Health	2011-2015
Cancer mortality, Lung (rate per 100,000)	Indiana State Department of Health	2011-2015
Cancer mortality, Oro-pharyngeal (rate per 100,000)	Indiana State Department of Health	2011-2015
Cancer mortality, Overall (rate per 100,000)	Indiana State Department of Health	2011-2015
Cancer mortality, Prostate (rate per 100,000)	Indiana State Department of Health	2011-2015
Cancer mortality, Thyroid (rate per 100,000)	Indiana State Department of Health	2011-2015
Cancer mortality, Uterus (rate per 100,000)	Indiana State Department of Health	2011-2015

Kentucky

Measure	Data Source(s)	Years
Demographics		
Percentage of population not proficient in English	CHR - Census Population Estimates	2010-2014, 2011-2015, 2012-2016
Percentage of population that is 65 and older	CHR - Census Population Estimates	2014, 2015, 2016
Percentage of population that is American Indian/Alaskan Native	CHR - Census Population Estimates	2014, 2015, 2016
Percentage of population that is Asian	CHR - Census Population Estimates	2014, 2015, 2016
Percentage of population that is below 18 years of age	CHR - Census Population Estimates	2014, 2015, 2016
Percentage of population that is Hispanic	CHR - Census Population Estimates	2014, 2015, 2016

Measure	Data Source(s)	Years

	Taus a sui	
Percentage of population that is Native Hawaiian/Other Pacific Islander	CHR - Census Population Estimates	2014, 2015, 2016
Percentage of population that is non-Hispanic African American	CHR - Census Population Estimates	2014, 2015, 2016
Percentage of population that is non-Hispanic white	CHR - Census Population Estimates	2014, 2015, 2016
Percentage of population that is rural	CHR - Census Population Estimates	2010
Population	American Fact Finder (5 year estimate 2012-2016)	2014, 2015, 2016
Health Outcomes		
Child mortality (rate per 100,000)	CHR - CDC WONDER mortality data	2010-2013, 2012-2015, 2013-2016
Chronic lower respiratory disease deaths age 65+ (rate per 100,000)	NKY Health District	2014, 2015, 2016
Diabetes deaths (rate per 100,000)	NKY Health District	2014, 2015, 2016
Heart disease deaths (rate per 100,000)	NKY Health District	2014, 2015, 2016
HIV incidence (rate per 100,000)	AiDS Vu	2008-2016
HIV prevalence (rate per 100,000)	CHR - National Center for HIV/AIDS, Viral Hepatitis, STD, and TB prevention	2012-2016
Infant mortality (rate per 1,000 births) **	CHR - Health Indicators Warehouse	2006-2012, 2007-2013, 2010-2016
Causes of death	CDC Wonder - Cause of Death & Underlying Causes of Death	2011, 2012, 2013, 2014, <i>1999-2016</i>
Premature age-adjusted mortality (rate per 100,000)	CHR - CDC WONDER mortality data	2011-2013, 2013-2015, 2014-2016,
Stroke deaths (rate per 100,000)	NKY Health District	2014, 2015, 2016
Length of Life		•
Years of potential life lost before age 75	CHR - National Center for Health Statistics	2011-2013, 2012-2014, 2014-2016
Quality of life		
Alzheimer's disease or related disorders Medicare beneficiaries (%)	CDC WONDER Online Database, December 2017.	2014, 2015, 2016, 2017
Low birthweight (%)	CHR - National Center for Health Statistics	2007-2013, 2008-2014, 2010-2016
Poor mental health days (in past 30 days)	CHR - BRFSS	2014, 2015, 2016
Poor or fair health (%)	CHR - BRFSS	2014, 2015, 2016

Measure	Data Source(s)	Years
Poor physical health days (in past 30 days)	CHR - BRFSS	2014, 2015, 2016
Suicide (rate per 100,000)	CDC WONDER	2012-2016
Health Behaviors		
Access to exercise opportunities (%)	CHR - Business Analyst ESRI, Delorme map data, & US Census Tigerline Files	2010, 2014, 2016
Adult obesity (%)	CHR - CDC Diabetes Interactive Atlas	2014
Adult smoking (%)	CHR - BRFSS	2014, 2015, 2016
Adults with hypertension or high blood pressure (% Yes)	GCCHSS	2010 & 2013, 2017
Alcohol-impaired driving deaths (%)	CHR - Fatality Analysis Reporting System	2010-2014, 2011-2015, 2012-2016
Binge/Excessive drinking (%)	CHR - BRFSS	2014, 2015, 2016
Chlamydia incidence (rate per 100,000)	State Health Department	2013-2015
Cost affecting care access (% Yes)	GCCHSS	2012 & 2014, 2017
Daily intake of vegetables	GCCHSS	2012 & 2014, 2017
Depression (%)	GCCHSS	2012 & 2014, 2017
Diabetes (%)	CHR - CDC Diabetes Interactive Atlas	2012, 2013, 2014
Diabetes (%)	GCCHSS	2012 & 2014, 2017
Drug poisoning deaths (per 100,000)	CHR - CDC WONDER mortality data	2012-2014, 2013-2015, 2014-2016
Food environment index	CHR - USDA Food Environment Atlas, Map the Meal Gap	2010 & 2013, 2010 & 2014, 2015
Food insecurity (%)	CHR - Map the Meal Gap	2010 & 2013, 2010 & 2014, 2015
Gonorrhea incidence (rate per 100,000)	Kentucky State Health Department	2013-2015, 2016, 2017
Heroin poisoning overdose deaths (per 100,000)	Kentucky State Health Department	2011-2013, 2016
Limited access to healthy foods (%)	CHR - USDA Food Environment Atlas, Map the Meal Gap	2010, 2015
Motor vehicle crash deaths (per 100,000)	CHR - National Center for Health Statistics	2007-2013, 2009-2015, 2010-2016

Measure	Data Source(s)	Years

	` '	
Physical inactivity (%)	CHR - CDC Diabetes Interactive Atlas	2012, 2013, 2014
Smoking (% Current Smoker)	GCCHSS	2012 & 2014, 2017
Teen births (per 1,000 age 15-19)	CHR - National Center for Health Statistics	2007-2013, 2008-2014, 2010-2016
Total syphilis (rate per 100,000)	Kentucky State Health Department	2013-2015, 2016, 2017
Student Drug Use (Campbell County)		
Alcohol	Pride Student Drug Use Survey	2012, 2014
Marijuana	Pride Student Drug Use Survey	2012, 2014
Prescription/OTC drugs abuse	Pride Student Drug Use Survey	2012, 2014
Tobacco	Pride Student Drug Use Survey	2012, 2014
Clinical Care		
Dentists (ratio)	CHR - Area Health Resource File/National Provider Identification File	2014, 2015, 2016
Diabetic screening (% HbA1c)	CHR - Dartmouth Atlas of Health Care	2013, 2014
Health care costs (Medicare per enrollee)	CHR - Dartmouth Atlas of Health Care	2013, 2014, 2015
Mammography screening (%)	CHR - Dartmouth Atlas of Health Care	2013, 2014
Mental health providers (ratio)	CHR - CMS, National Provider Identification File	2015, 2016, 2017
NP, PA, CNS (ratio)	CHR - CMS, National Provider Identification file	2015, 2016, 2017
Preventable hospital stays (per 1,000 Medicare enrollees)	CHR - Dartmouth Atlas of Health Care	2013, 2014, 2015
Primary care physicians (ratio)	CHR - Area Health Resource File/American Medical Association	2013, 2014, 2015
Uninsured % (Total)	CHR - US Census Bureau's Small Area Health Insurance	2013, 2014, 2015
Social & Economic Factors		
Children eligible for free lunch (%)	CHR - National Center for Education Statistics	2012-2013, 2014-2015, 2015-2016
Children in poverty (%)	CHR - Small Area Income and Poverty Estimates	2014, 2015, 2016
Children in single-parent households (%)	CHR - American Community Survey	2010-2014, 2011-2015, 2012-2016
High school graduation (%)	CHR - data.gov, supplemented w/ National Center for Education Statistics	2012-2013, 2014-2015

Measure	Data Source(s)	Years
Homicide rate (per 100,000)	CHR - National Center for Health Statistics	2007-2013, 2009-2015, 2010-2016
Injury deaths (per 100,000)	CHR - CDC WONDER mortality data	2009-2013, 2011-2015, 2012-2016
Median household income (\$)	CHR - Small Area Income and Poverty Estimates	2014, 2015, 2016
Some college (%)	CHR - American Community Survey	2010-2014, 2011-2015, 2012-2016
Unemployment (%)	CHR - Bureau of Labor Statistics	2014, 2015, 2016
Violent crime (per 100,000)	CHR - Uniform Crime Reporting - FBI	2010-2012, 2012-2014
Physical Environment		
Annual average ambient concentrations of PM2.5 in mg/m3	CHR	2011, 2012
Cancer		
Cancer incidence, Breast (rate per 100,000)	Kentucky Cancer Registry	2011-2015
Cancer incidence, Colon (rate per 100,000)	Kentucky Cancer Registry	2011-2015
Cancer incidence, Kidney (rate per 100,000)	Kentucky Cancer Registry	2011-2015
Cancer incidence, Lung (rate per 100,000)	Kentucky Cancer Registry	2011-2015
Cancer incidence, Oro-pharyngeal (rate per 100,000)	Kentucky Cancer Registry	2011-2015
Cancer incidence, Overall (rate per 100,000)	Kentucky Cancer Registry	2011-2015
Cancer incidence, Prostate (rate per 100,000)	Kentucky Cancer Registry	2011-2015
Cancer incidence, Thyroid (rate per 100,000)	Kentucky Cancer Registry	2011-2015
Cancer incidence, Uterus (rate per 100,000)	Kentucky Cancer Registry	2011-2015
Cancer mortality, Breast (rate per 100,000)	Kentucky Cancer Registry	2011-2015
Cancer mortality, Colon (rate per 100,000)	Kentucky Cancer Registry	2011-2015
Cancer mortality, Kidney (rate per 100,000)	Kentucky Cancer Registry	2011-2015
Cancer mortality, Lung (rate per 100,000)	Kentucky Cancer Registry	2011-2015
Cancer mortality, Oro-pharyngeal (rate per 100,000)	Kentucky Cancer Registry	2011-2015
Cancer mortality, Overall (rate per 100,000)	Kentucky Cancer Registry	2011-2015
Cancer mortality, Prostate (rate per 100,000)	Kentucky Cancer Registry	2011-2015
Cancer mortality, Thyroid (rate per 100,000)	Kentucky Cancer Registry	2011-2015
Cancer mortality, Uterus (rate per 100,000)	Kentucky Cancer Registry	2011-2015

Measure Data Source(s) Years

Ohio

U.S. Census Bureau, 2012-	
•	2016
-	
•	
	2016
-	2010
•	
	2016
	2016
	0040
-	2016
	2016
Survey 5-Year Estimates	
U.S. Census Bureau, 2012-	
2016 American Community	2016
Survey 5-Year Estimates	
U.S. Census Bureau, 2012-	
2016 American Community	2016
-	
	2016
	2016
-	2010
	2016
-	2010
	2016
	2016
Survey 5- real Estimates	
Ohio Department of Health:	
	2012-2014,
	2014-2016
Public Health Information	201 4 -2010
Warehouse	
Contara for Diagona Control and	
Centers for Disease Control and	
Dravantian National Contactor	
Prevention, National Center for	2014-2015,
Health Statistics. Underlying	2014-2015, 2015-2016
•	·
	J.S. Census Bureau, 2012-2016 American Community Survey 5-Year Estimates J.S. Census Bureau, 2012-2016 American Community Survey 5-Year Estimates J.S. Census Bureau, 2012-2016 American Community Survey 5-Year Estimates J.S. Census Bureau, 2012-2016 American Community Survey 5-Year Estimates J.S. Census Bureau, 2012-2016 American Community Survey 5-Year Estimates J.S. Census Bureau, 2012-2016 American Community Survey 5-Year Estimates J.S. Census Bureau, 2012-2016 American Community Survey 5-Year Estimates J.S. Census Bureau, 2012-2016 American Community Survey 5-Year Estimates Center for Public Health Center for Disease Control and

Data Source(s)	Years
Centers for Disease Control and Prevention, National Center for Health Statistics.	2014-2015, 2015-2016
Centers for Disease Control and Prevention, National Center for Health Statistics.	2014-2015, 2015-2016
Ohio Department of Health, HIV/AIDS Surveillance Program. Data reported through June 30, 2017	2015, 2016
Ohio Department of Health, HIV/AIDS Surveillance Program. Data reported through June 30, 2017	2015, 2016
Ohio Department of Health: Center for Public Health Statistics and Informantics. Ohio Public Health Information Warehouse	2012-2014, 2014-2016
Centers for Disease Control and Prevention, National Center for Health Statistics. Multiple Cause of Death 1999-2016 on CDC WONDER Online Database, released December, 2017.	
National Center for Health Statistics-Mortality Files	2015, 2016
Centers for Disease Control and Prevention, National Center for Health Statistics.	2014-2015, 2015-2016
Ohio Department of Health, Death Certificates	2012-2014, 2015-2016
Ohio Department of Health: Center for Public Health Statistics and Informantics. Ohio Public Health Information Warehouse	2012-2014, 2014-2016
Centers for Disease Control and Prevention (CDC), Behavioral Risk Factor Surveillance System	2014-2015, 2015-2016
Centers for Disease Control and Prevention (CDC), Behavioral Risk Factor Surveillance System	2014-2015, 2015-2016
	Centers for Disease Control and Prevention, National Center for Health Statistics. Centers for Disease Control and Prevention, National Center for Health Statistics. Ohio Department of Health, HIV/AIDS Surveillance Program. Data reported through June 30, 2017 Ohio Department of Health, HIV/AIDS Surveillance Program. Data reported through June 30, 2017 Ohio Department of Health: Center for Public Health Statistics and Informantics. Ohio Public Health Information Warehouse Centers for Disease Control and Prevention, National Center for Health Statistics. Multiple Cause of Death 1999-2016 on CDC WONDER Online Database, released December, 2017. National Center for Health Statistics-Mortality Files Centers for Disease Control and Prevention, National Center for Health Statistics-Mortality Files Centers for Disease Control and Prevention, National Center for Health Statistics. Ohio Department of Health, Death Certificates Ohio Department of Health Statistics and Informantics. Ohio Public Health Information Warehouse Centers for Disease Control and Prevention (CDC), Behavioral Risk Factor Surveillance System Centers for Disease Control and Prevention (CDC), Behavioral

Measure	Data Source(s)	Years
Average number of poor physical health days (in past 30 days)	Centers for Disease Control and Prevention (CDC), Behavioral Risk Factor Surveillance System	2014-2015, 2015-2016
Suicide (rate per 100,000)	Centers for Disease Control and Prevention, National Center for Health Statistics	2011-2015, 2012-2016
Total preterm live births (%)	Ohio Department of Health: Center for Public Health Statistics and Informantics. Ohio Public Health Information Warehouse	2012-2014, 2014-2016
Health Behaviors		
Access to exercise opportunities (%)	Business Analyst, Delorme map data, ESRI, & US Census Tigerline Files	2014, 2016
Adult obesity (%)	Centers for Disease Control and Prevention (CDC), Behavioral Risk Factor Surveillance System	2014-2015, 2015-2016
Adult smoking (%)	Centers for Disease Control and Prevention (CDC), Behavioral Risk Factor Surveillance System	2014-2015, 2015-2016
Adults with hypertension or high blood pressure (% Yes)	Centers for Disease Control and Prevention (CDC), Behavioral Risk Factor Surveillance System	2011 & 2013, 2013 & 2015
Alcohol (% Heavy drinking); 14+ drinks/week for man; 7+ drinks/week for woman	Centers for Disease Control and Prevention (CDC), Behavioral Risk Factor Surveillance System	2014-2015, 2015-2016
Alcohol-impaired driving deaths (%)	CHR - Fatality Analysis Reporting System	2010-2014, 2011-2015
Binge/Excessive drinking (%)	CHR - BRFSS	2014-2015, 2015-2016
	Ohio Department of Health,	

Chlamydia incidence (rate per 100,000)

Daily intake of vegetables

Depression (%)

STD Surveillance Program.

Data reported through 5/7/2017

Centers for Disease Control and

Risk Factor Surveillance System

Centers for Disease Control and

Risk Factor Surveillance System

Prevention (CDC), Behavioral

Prevention (CDC), Behavioral

2015, 2016

2013 & 2015

2014-2015,

2015-2016

Measure	Data Source(s)	Years

	· · · · · · · · · · · · · · · · · · ·	
Diabetes (%)	Centers for Disease Control and Prevention (CDC), Behavioral Risk Factor Surveillance System	2014-20152015 2016
Drug poisoning deaths (per 100,000)	Centers for Disease Control and Prevention, National Center for Health Statistics. Multiple Cause of Death 1999-2016 CDC WONDER Online Database	2012-2015, 2013-2016
Fentanyl and related drugs overdose deaths (per 100,000)	CDC WONDER Online Database, National Center of Health Statistics	2012-2015, 2013-2016
Food environment index	CHR - USDA Food Environment Atlas, Map the Meal Gap	2014, 2015
Food insecurity (%)	CHR - Map the Meal Gap	2014, 2015
Gonorrhea incidence (rate per 100,000)	Ohio Department of Health, STD Surveillance Program. Data reported through 5/7/2017	2015, 2016
Heroin poisoning overdose deaths (per 100,000)	CDC WONDER Online Database, National Center of Health Statistics	2012-2015, 2013-2016
Insufficient sleep (% reporting < 7 hours avg.)	Centers for Disease Control and Prevention (CDC), Behavioral Risk Factor Surveillance System	2014, 2016
Insurance barrier - % WITHOUT insurance	Centers for Disease Control and Prevention (CDC), Behavioral Risk Factor Surveillance System	2014-2015, 2015-2016
Limited access to healthy foods (%)	USDA Food Environment Atlas	2010, 2015
Motor vehicle crash deaths (per 100,000)	CHR - National Center for Health Statistics	2013-2015, 2014-2016
Naloxone administration rate (per 10,000) Ohio Only	Ohio Emergency Medical Services; Naloxone Administration by Ohio EMS Providers	2014, 2017
People without a usual primary care provider (%)	Centers for Disease Control and Prevention (CDC), Behavioral Risk Factor Surveillance System	2014-2015, 2015-2016
Physical inactivity (%)	Centers for Disease Control and Prevention (CDC), Behavioral Risk Factor Surveillance System	2014-2015, 2015-2016
Prescription Opioid overdose deaths (per 100,000)	CDC WONDER Online Database, National Center of Health Statistics	2012-2015, 2013-2016

Measure Data Source(s) rears	Measure	Data Source(s)	Years
------------------------------	---------	----------------	-------

weasure	Data Source(s)	rears
Teen births (per 1,000 age 15-19)	Ohio Department of Health: Center for Public Health Statistics and Informantics. Ohio Public Health Information Warehouse	2012-2014, 2014-2016
Total syphilis (rate per 100,000)	Ohio Department of Health, STD Surveillance Program	2015, 2016
Student Drug Use (Brown, Butler, Clermont, Clinton, Ha	milton, Highland, Warren)	
Alcohol	PreventionFIRST!	2016, 2018
Marijuana	PreventionFIRST!	2016, 2018
Prescription/OTC drugs abuse	PreventionFIRST!	2016, 2018
Tobacco	PreventionFIRST!	2016, 2018
Clinical Care		
Could not see doctor due to cost (%)	CHR - BRFSS	2014-2015, 2015-2016
Dentists (ratio)	Area Health Resource File provided by RWJF 2018 County Health Rankings	2015, 2016
Diabetic screening (% HbA1c)	Centers for Disease Control and Prevention (CDC), Behavioral Risk Factor Surveillance System	2014-2015, 2015-2016
Health care costs (Medicare per enrollee)	CHR - Dartmouth Atlas of Health Care	2013, 2014
Mammography screening (%)	Centers for Disease Control and Prevention (CDC), Behavioral Risk Factor Surveillance System	2014-2015, 2015-2016
Mental health providers (ratio)	CHR - CMS, National Provider Identification File	2015, 2016
NP, PA, CNS (ratio)	CHR - CMS, National Provider Identification file	2016, 2017
Preventable hospital stays (per 1,000 Medicare enrollees)	CHR - Dartmouth Atlas of Health Care	2013, 2014
Primary care physicians (ratio)	CHR - Area Health Resource File/American Medical Association	2014, 2015
Uninsured % (Total)	Centers for Disease Control and Prevention (CDC), Behavioral Risk Factor Surveillance System	2015-2016
Social & Economic Factors		
Children eligible for free lunch (%)	CHR - National Center for Education Statistics	2014-2015, 2015-2016
Children in poverty (%)	U.S. Census Bureau, 2012- 2016 American Community Survey	2016

Measure	Data Source(s)	Years
Children in single-parent households (%)	U.S. Census Bureau, 2012- 2016 American Community Survey 5-Year Estimates	2016
High school graduation (%)	EDFACTS	2012-2013, 2014-2015
Homicide rate (per 100,000)	CHR - National Center for Health Statistics	2011-2015, 2012-2016
Injury deaths (per 100,000)	CHR - CDC WONDER mortality data	2014-2015, 2015-2016
Median household income (\$)	U.S. Census Bureau, 2012- 2016 American Community Survey	2016
Social Associations (# memberships per 10,000)	U.S. Census Bureau, County Business Patterns	2014, 2015
Some college (%)	U.S. Census Bureau, American Community Survey 5-Year Estimates	2016
Violent crime (per 100,000)	CHR - Uniform Crime Reporting - FBI	2015, 2016
Physical Environment		
Annual average ambient concentrations of PM2.5 in mg/m3	Environmental Protection Agency. Air Quality System Monitoring Data. State Air Monitoring Data. Annual PM 2.5 Level (Monitor only).	2016
Ozone - # of days with maximum 8-hour average ozone concentration over the NAAQS	Environmental Protection Agency. Air Quality System Monitoring Data. State Air Monitoring Data. Annual PM 2.5 Level (Monitor only).	2016
Cancer		
Cancer incidence, Breast (rate per 100,000)	Cancer Incidence: Ohio Department of Health, Ohio Cancer Incidence Surveillance System	2013-2014, 2014-2015
Cancer incidence, Colon (rate per 100,000)	Cancer Incidence: Ohio Department of Health, Ohio Cancer Incidence Surveillance System	2013-2014, 2014-2015
Cancer incidence, Kidney (rate per 100,000)	Cancer Incidence: Ohio Department of Health, Ohio Cancer Incidence Surveillance System	2013-2014, 2014-2015
Cancer incidence, Lung (rate per 100,000)	Cancer Incidence: Ohio Department of Health, Ohio Cancer Incidence Surveillance System	2013-2014, 2014-2015

Measure	Data Source(s)	Years
Cancer incidence, Oro-pharyngeal (rate per 100,000)	Cancer Incidence: Ohio Department of Health, Ohio Cancer Incidence Surveillance System	2013-2014, 2014-2015
Cancer incidence, Overall (rate per 100,000)	Cancer Incidence: Ohio Department of Health, Ohio Cancer Incidence Surveillance System	2013-2014, 2014-2015
Cancer incidence, Prostate (rate per 100,000)	Cancer Incidence: Ohio Department of Health, Ohio Cancer Incidence Surveillance System	2013-2014, 2014-2015
Cancer incidence, Thyroid (rate per 100,000)	Cancer Incidence: Ohio Department of Health, Ohio Cancer Incidence Surveillance System	2013-2014, 2014-2015
Cancer incidence, Uterus (rate per 100,000)	Cancer Incidence: Ohio Department of Health, Ohio Cancer Incidence Surveillance System	2013-2014, 2014-2015
Cancer mortality, Breast (rate per 100,000)	Centers for Disease Control and Prevention, National Center for Health Statistics.	2014-2015, 2015-2016
Cancer mortality, Colon (rate per 100,000)	Centers for Disease Control and Prevention, National Center for Health Statistics.	2014-2015, 2015-2016
Cancer mortality, Kidney (rate per 100,000)	Centers for Disease Control and Prevention, National Center for Health Statistics.	2014-2015, 2015-2016
Cancer mortality, Lung (rate per 100,000)	Centers for Disease Control and Prevention, National Center for Health Statistics.	2014-2015, 2015-2016
Cancer mortality, Oro-pharyngeal (rate per 100,000)	Centers for Disease Control and Prevention, National Center for Health Statistics.	2014-2015, 2015-2016
Cancer mortality, Overall (rate per 100,000)	Centers for Disease Control and Prevention, National Center for Health Statistics.	2014-2015, 2015-2016
Cancer mortality, Prostate (rate per 100,000)	Centers for Disease Control and Prevention, National Center for Health Statistics.	2014-2015, 2015-2016
Cancer mortality, Thyroid (rate per 100,000)	Centers for Disease Control and Prevention, National Center for Health Statistics.	2014-2015, 2015-2016
Cancer mortality, Uterus (rate per 100,000)	Centers for Disease Control and Prevention, National Center for Health Statistics.	2014-2015, 2015-2016

Note: CHR 2018 was the most recent report, with most data current through 2016.

Appendix M. Cincinnati Children's: Community Health Needs Assessment Method

Community Surveys

Cincinnati Children's partnered with Interact for Health and the Institute for Policy Research (IPR) to conduct the Child Well Being Survey throughout Greater Cincinnati and Northern Kentucky region.

The telephone interviews were done by random-digit-dial, with phone numbers purchased through Survey Sampling. The calls were made to both landlines and cellular phones to ensure a diverse sampling. Screening questions then determined if there were children under age 18 living in the household and the caller randomly selected a member of the household over the age of 18 who has the most recent birthday to complete the survey. This process ensures that each child in a household has an equal chance of being selected.

The questions, covering a range of topics, gathered information about the child's health and education, as well as the caregiver's access to healthcare services and healthcare information. The questions were developed from national models and community input. For a full list of questions, see Appendix D.

The 2017 spring/summer survey, conducted June-July, interviewed 2,757 randomly selected caregivers. Data was compiled and analyzed to find key themes and priority health needs.

Key Informant Interviews

Key informant interviews were conducted with 29 individuals representing 23 organizations from across Cincinnati Children's eight-county primary service area. Organizations included social service agencies, government agencies, and health departments who serve medically underserved, low-income and minority populations. Key informants were selected because of their knowledge and professional experience working on major child health issues in the community and their valuable insight into current challenges and future opportunities. Interviews were conducted by phone, by a Cincinnati Children's employee, and via internet survey from February 2018 to May 2018. Key informant interviews included both closed-ended questions and open-ended questions to allow key informants to rate known child health needs and to allow for exploration of needs affecting the community. Questions addressed the general health of children in Greater Cincinnati, specific health conditions, as well as barriers, facilitators, and next steps in achieving improved child health.

Community Focus Groups

Cincinnati Children's partnered with The Health Collaborative, a 501c3 non-profit with the mission of improving health and healthcare in Greater Cincinnati, to conduct focus groups in each of our primary service areas and beyond during the Summer of 2018. The focus group sessions were conducted across 26 counties in Ohio, Kentucky and Indiana. The counties included: Adams, Auglaize, Brown, Butler, Champaign, Clark, Clermont, Clinton, Darke, Fayette, Greene, Hamilton, Highland, Miami, Montgomery, Preble, Shelby and Warren in Ohio; Boone, Campbell and Kenton in Kentucky; and Dearborn, Franklin, Ohio, Switzerland and Union in Indiana. The focus groups included participants representing government agencies, FQHCs, health departments, and other social service organizations who serve thousands of people throughout the counties. Participants were invited to learn about the health of their county and respond to discussion questions about the health of their county. Participants were asked for their opinion about health issues and what could be done to improve health challenges facing their community. Specifically for child health, participants were asked:

- 1. What would you say is the most important child health issue in your community?
- 2. What would you say is the most important thing that can be done to improve child health in your community?
- 3. What is the biggest barrier to child wellness in your community?

Secondary Data

Cincinnati Children's collected secondary local and national data from external source material to research child health needs and guide question development. Source material was collected from a wide range of sources outside the hospital, including:

- Centers for Disease Control Asthma Data, Statistics, and Surveillance; Injury Prevention and Control: Data and Statistics
- Cincinnati Health Department Community Health Assessment, 2017
- Cincinnati Public Schools Greater Cincinnati Community Kindergarten Readiness Report 2017-18
- Cradle Cincinnati Annual Report: Our Hope for the Future, 2017
- Data Resource Center for Child and Adolescent Health The National Survey of Children's Health 2016-17
- Every Child Succeeds 2016 Every Child Success Report Card
- Hamilton County Public Health Hamilton County Public Health Annual Report 2016;
 Child Fatality Review Annual Report 2015
- Interact for Health Child Well Being Survey, 2018
- National Children's Alliance Children's Advocacy Center Statistics 2016
- Ohio Department of Health Healthy Ohio
- Public Children Services Association of Ohio Factbook
- United States Census American Community Survey 2016 Populations Estimates

Data were also collected through Cincinnati Children's specialized internal programs addressing child and community health issues, including:

- Asthma Improvement Collaborative Asthma Admissions and Primary Care Data 2010-2017
- Behavioral Medicine and Clinical Psychology Outpatient Clinical Psychology Data 2010-2017
- Comprehensive Children's Injury Center *Injury Admission Rates 2010-2017*
- Division of Psychiatry Inpatient and Outpatient Psychiatric Admissions Data
- General Pediatrics Primary Care and Community Health Data
- James M. Anderson Center for Health Systems Excellence 2016 Population Estimates
- Mayerson Center for Safe and Healthy Children Local and Regional Child Physical and Sexual Abuse Data
- Perinatal Institute Preterm Birth Rate in Hamilton County and by Neighborhood 2010-2017

Appendix N. Cincinnati Children's: Community Survey Questions – 2017 Child Well Being Survey

- 1. What is the age of your child?
- 2. Is your child a boy or girl?
- 3. What is your child's weight?
- 4. What is your child's height?
- 5. In general, would you say your child's health is excellent, very good, good, fair, or poor? Excellent/Very Good/Good/Fair/Poor
- 6. How would you describe the condition of your child's teeth? Excellent/Very Good/Good/Fair/Poor
- 7. Has a doctor or other healthcare provider ever told you that your child has any of the following conditions?
 - a. Asthma Yes/No/Don't Know/NA
 - b. Diabetes Yes/No/Don't Know/NA
 - c. ADHD Yes/No/Don't Know/NA
 - d. Depression Yes/No/Don't Know/NA
 - e. Anxiety Yes/No/Don't Know/NA
- 8. How would you describe your child's weight? Overweight/Underweight/Just the Right Weight/Don't Know/Refused
- 9. Has a doctor or other healthcare professional ever expressed concern about your child's weight? Yes/No/Don't Know/NA
- 10. Is there a place that your child usually goes when he/she is sick or you need advice about his/her health? Yes/No/Don't Know/NA
- 11. When you are sick or need advice about your health which one of the following places do you usually go? Private doctor's office other than a public health clinic/ Community-based health center/ Community-based health center or public health clinic/clinic at a retail store/ Hospital outpatient department/ Hospital emergency room/ Urgent care center/ Some other kind of place/ No usual place/ Don't Know/ NA
- 12. During the past 12 months, did your child see a doctor, nurse or other health care professional for any kind of preventive care? Yes/No/Don't Know/NA
- 13. During the past 12 months, how many times did your child see a dentist for preventive dental care, such as check-ups or dental cleanings? 1/2/3/4/More than 4
- 14. During the past 12 months, has your child received any treatment or counseling from a mental health professional? Yes/No/Don't Know/NA
- 15. In general, how would you describe your child's mental or emotional health? Excellent/Very Good/Good/Fair/Poor
- 16. During the past 12 months, was there any time when your child needed health care but it was delayed or not received? Yes/No/Don't Know/NA
- 17. What type of care was delayed or not received? List and Code
- 18. What is the MAIN reason why care was delayed or not received for your child in the past 12 months? List and Code

- 19. Which one of the following best describes the type of health insurance you currently have for your child? Medicare/ Medicaid, CHIP/ Private Insurance/ Other/ No Insurance/ Other Combination/ Don't Know
- 20. During the past 12 months, was there any time when he/she was not covered by ANY insurance? Yes/No/Don't Know/NA
- 21. Do you currently have any child care arrangements for your child, such as care during the day while you work outside of the home or before or after school care? Yes/No/Don't Know/NA
- 22. Which one of the following categories best describes the primary child care arrangement you have for your child? Relative or Friend/ Family-Based, Outside of home/ Child Care Center/ Nursery, Pre-K/ Head Start or Early Head Start
- 23. Which of the following statements best describes how your child slept for most of last night? Alone/ With Adult in Same Bed
- 24. Which of the following best describes where your child slept for most of last night?

 Crib/ Bassinet/ Pack and Play/ Single or Double Bed/ Somewhere Else
- 25. What position did you place your child to sleep in the last time you put him/her down?

 Back/ Side/ Tummy/ Don't Know
- 26. During the past week, on how many days did your child exercise or participate in physical activity for at least 60 minutes? 1/2/3/4/5/6/7/None
- 27. During the past week, how many hours of sleep did this child get during an average day, including both nighttime sleep and naps? 1-8 hours/ 9-16 hours/ 17 or more hours/ Don't know
- 28. Do you allow people to smoke in your home? Yes/No/Don't Know/NA
- 29. To what degree would you agree with the statement, "Within the past 12 months we worried whether our food would run out before we got money to buy more." Often true/ Sometimes true/ Never true
- 30. To what degree would you agree with the statement, "It is easy to purchase healthy foods in my neighborhood such as whole grain foods, low fat options, and fruits and vegetables?" Strongly agree/ Agree/ Neither Agree nor Disagree/ Disagree/ Strongly Disagree/ Don't Know
- 31. What is the MAIN reason it is difficult for you to purchase healthy foods in your neighborhood? Cost too much/ No stores in my neighborhood/ Stores are too far away/ Limited availability of healthy stores or foods/ Neighborhood only has convenience or corner stores/ Other
- 32. How often do you feel your child is safe in your community or neighborhood? Never safe/ Sometimes safe/ Usually safe/ Always safe/ Don't know
- 33. How would you rate the condition of the houses/apartments in your neighborhood? Excellent/Very Good/Good/Fair/Poor
- 34. How would you rate the condition of the house/apartment where you live? Excellent/Very Good/Good/Fair/Poor
- 35. Has your child ever experienced...
 - A. A parent or guardian divorced or separated? Yes/No/Don't Know/NA
 - B. A parent or guardian died? Yes/No/Don't Know/NA
 - C. A parent or guardian served time in jail? Yes/No/Don't Know/NA

- 36. How many times in the past 24 months has your child...
 a. Moved to a new home? 0/1/2/3/4/5/6/7/Eight or More
 b. Changed schools? 0/1/2/3/4/5/6/7/Eight or More

Appendix O. List of Community		hoast Indiana		
		heast Indiana o, Switzerland Counties		
Resource Name	Description Description	Address	Phone Number	Website
resourse Hame	Community based coalition	2412 Picnic Woods Dr.	T Hono Hambol	TYODORO
Big Brothers Big Sisters	Mentoring for children United Way	Lawrenceburg, IN 47025	(812) 747-7281	www.bigsforkids.org
Children's Advocacy Center (CAC) of Southeastern Indiana	Family services Child abuse services Food pantry	12211 Rullman Drive, Dillsboro, IN 47018	(812) 432- 3200	http://cacsoutheast.org/
Dearborn County Clearinghouse, Aurora	Clothing Housing services	411 George St. Aurora IN 47001	(812) 926-1198	http://www.dearbornclearinghouse.com/home.html
Dearborn Community Center	Senior services Community education Recreation center Community outreach Fitness center	423 Walnut St. Lawrenceburg, IN 47025	(812) 532-3535	https://www.lawrenceburg- in.com/133/Lawrenceburg- Community-Center
Dearborn County Health Department	Health Department Health education Immunizations No cost child and adult vaccination programs, low cost TB tests, Insurance paid vaccination programs, free sharps containers, drug disposal/deactivation bags, Narcan, free portable crib with safe sleep education, free HIV/HEP C testing monthly, free lead testing for children, free condoms/STD/condom use/abstinence pamphlets, free kits for the injection drug user, free crack pipe condom kits for drug pipe users, private pay travel vaccines		(812) 537-8826	https://www.dearborncount y.org/department/index.ph p?structureid=23
Dearborn Community Mental Health Center	Comprehensive mental health services including: Inpatient, outpatient, home-based, school, and community-based programs	Various	(812) 537-1302	https://cmhcinc.org/
DeVille Pharmacy	Prescription vouchers and coupons	401 W. Eads Parkway Suite 270, Lawrenceburg, IN 47025	(812) 537-1798	https://www.devillepharma cies.com/
Every Child Succeeds	Home visits that help first-time parents create a nurturing and healthy environment	Various	(513) 636-2830	https://www.everychildsucc eeds.org/
First Steps, Southeast IN (Thrive Alliance is the lead agency)	Early intervention services to infants and young children with disability or who are developmentally vulnerable including: Assistive technology Audiological services Developmental therapy Family education, training, and counseling Health, medical, and nutritional services	411 George St. Aurora IN 47001	(812) 314-2982	http://www.firststepssouthe ast.org/
Hamline Chapel	Food pantry (year round) Free Wed. night meal (Winter only) Faith-based community Churches	102 W High St, Lawrenceburg, IN 47025	(812) 537-2170	http://www.umc.org/find-a- church/church/53920
Heart House Homeless Shelter	72-bed shelter Social services for life and coping skills	6815 US-50, Aurora, IN 47001	(812) 926-4890	http://www.indianaheartho use.org/
Highpoint Health	Healthcare provider Hospital Doctors Physician offices Primary care physician	600 Wilson Creek Rd, Lawrenceburg, IN 47025	(812) 537-1010	https://www.myhph.org/
Indiana Comprehensive Treatment Centers - Lawrenceburg Methadone Clinic	Offers Suboxone, Subutex, and Vivitrol	Various	(855) 661-3320	https://www.indianactc.co m/location/lawrenceburg/
Ireland Home Based Services	Services for children and families who have experienced abuse and neglect	Various	(877) 403-0380	http://ihbs.us/
IYI	Youth worker cafes and training Employee assistance programs Community education	603 East Washington Street, Suite 800 Indianapolis, Indiana 46204-2692	(317) 396-2700	https://www.iyi.org/iyi-near-me/youth-worker-cafes/
Lawrenceburg Library	Resource center Library Internet Community education	150 Mary Street Lawrenceburg, IN 47025	(812) 537-2775	https://www.lpld.lib.in.us/a bout-us

	1= .	I		I
Lawrenceburg Lions Club	Eye glasses program Speech & Hearing Programs Drug Awareness Programs	Various	(812) 584-6400	http://www.lawrenceburglio nsclub.org/
LifeTime Resource Names	Aging & disabled resource center Catch-a-Ride public transportation Community resource guides Family caregiver In-home case management Nutrition services Sentry services - guardianship Veteran's services	13091 Benedict Dr. Dillsboro, IN 47018	(800) 742-5001	https://www.lifetime- resources.org/catch-a- ride17#nogo
Medicaid Transportation	Transportation services Provides transportation for veterans	165 Mary St Lawrenceburg, IN 47025	(812) 537-8819	y.org/department/division. php?structureid=58
Ohio County Health Department	Free breastfeeding consultation Local health departments WIC	117 Sixth Street, Rising Sun, IN 47040	(812) 432-2551	https://ohiocountyhealthde pt.com/
One Community One Family	Community health center Mental health services Multi city parent cafes Parenting classes	Batesville Area Resource Center, 920 County Line Rd. Suite C, Batesville, IN 47006	(812) 932-1026	http://www.onecommunity onefamily.org/
Pregnancy Care Center	STD testing and free pregnancy tests Women's health services Clothing - for clients Parenting resources Counseling services STI testing	62 Doughty Rd Suite 5 Lawrenceburg, IN 47025	(812) 537.4357	https://pregnancylawrence burg.com/
Prosecutor office	Free drug test kits Substance abuse resource	165 Mary St Lawrenceburg, IN 47025	(812) 537-8884	https://www.dearborncount y.org/department/index.ph p?structureid=27
Rising Sun Medical Center	Primary care physician practice	230 6th Street, Rising Sun, IN 47040	(812) 438-2555	NA
Safe Passage	Educational programs on domestic violence Shelter for domestic abuse Support groups	Various	(877) 733-1990	https://www.safepassagein c.org/
Shady Nook Care Center	Short and Long Term Rehabilitation Memory Care Medicare/Medicaid certified facility Therapy services	36 Valley Dr, Lawrenceburg, IN 47025	(812) 537-0930	http://www.shadynookcare center.com/
SIEOC	Head Start Early childhood education Housing assistance Child care Housing services Employment assistance programs	PO Box 240, 110 Importing Street, Aurora, Indiana 47001	(812) 926-1585	https://www.sieoc.org/
Southeastern Indiana Economic Opportunity Corporation	Education for low-income individuals and families Helps people find and maintain meaningful employment Emergency assistance	Various	(812) 926-1585	https://www.sieoc.org/
Switzerland County Nurse Clinic, Vevay	Primary health care by nurse practitioner to poor and uninsured	1190 West Main Street, Ste 300, Vevay, IN 47043	(812) 427-4038	http://www.switzerland- county.com/nurse- managed-clinic/
Switzerland County YMCA	Health and fitness	1114 W. Main Street, Vevay, IN 47043	(812) 427-9622	http://www.switzymca.org/
wic	Nutrition Program for Women, Infants and Children Breastfeeding services Nutrition services	370 Bielby Road, Lawrenceburg, IN, 47025	(812) 537-4089	http://www.wicprograms.or g/li/dearborn_county_wic_ program_in_lawrencburg_ 47025
Youth Encouragement Services (YES) Home	Diabetes education Medical, dental, and counseling services Immunizations Home for abused and neglected children Free screenings	11636 County Farm Rd. Aurora IN 47001	(812) 926-0110	https://www.yeshome.org/
Resource Name	Description Fra	nklin County Address	Phone Number	Website
American Red Cross	Emergency support services	120 E 6th St, Connersville, IN	(765) 825-4913	http://www.redcross.org/
City of Batesville	Community services	47331 132 S. Main Street Batesville	(812) 933-6100	https://batesvilleindiana.us
Coalition for a Drug Free Batesville	Alcohol education and prevention course Rx Disposal FREE drug testing kits	132 S. Main Street Batesville	(812) 933-6100	https://drugfreebatesville.o
Community Mental Health Center	Inpatient, outpatient, home-based, school, and community-based mental	16 N. Park Avenue Batesville	(812) 537-1302	http://www.cmhcinc.org/Home.aspx

Franklin County Foundation	Connecting donors to community projects "Non-profit funding Schloarships"	527 Main St, Brookville, IN 47012	(765) 647-6810	http://www.franklincountyindiana.com/
Franklin County Public Library District	Library Internet access Community education	919 Main Street Brookville	(765) 647-4031	https://fclibraries.org/
Franklin County School Administration	Early childhood education Education	225 E 10th St, Brookville, IN 47012	(765) 647-4128	https://www.fccsc.k12.in.u s/administration/
George's Pharmacy	Prescription vouchers Immunizations	480 Main Street Brookville	(765) 647-6251	http://georgespharmacy.co m/
Gleaners Food Bank	Distribution center for food pantries and meals for children	3737 Waldemere Avenue, Indianapolis, IN 46241	(317) 925-0191	https://www.gleaners.org/? gclid=Cj0KCQiA2o_fBRC8 ARIsAIOyQ- nJjAi1UwXvAIIqWaha4v91 sJXi1G5yOcMJQvEbuXM UEEXzfAfG04aAmumEAL w_wcB
Habitat For Humanity	Affordable housing	1114 S F St, Richmond, IN 47374	(765) 962-5986	https://www.habitat.org/us/ richmond/good-news-hfh- inc
Lilly Scholars & 21st Century Scholars	Financial aid to promote collegiate	NA	NA	https://scholars.in.gov/
Margaret Mary Health	success Primary care health Health care center Doctors Hospital Specialist services	615 E. 7th Street Brookville	(765) 647-5126	https://www.mmhealth.org/
Pregnancy Help Center, Brookville	Pregnancy testing and information	212 Main Street, Brookville, IN 47012	(765) 647-2029	http://www.phcbrookville.com
Safe Passage	Educational programs on domestic violence Shelter for domestic abuse Support groups	Various	(877) 733-1990	https://www.safepassagein c.org/
Southeast Indiana Health Center	it: "Acute care (bacterial infections, respiratory, urinary and gastrointestinal conditions, rashes, simple injuries and wound care)" Chronic care and management (diabetes, hypertension, asthma, COPD) Health education and counseling Mental health (depression management and counseling) Primary and preventive care Women's health (PAP test, pregnancy testing)	374 Northside Drive, Batesville, IN	(812) 932-4515	http://www.seihc.org/
United Way of Franklin County	Coats for Kids Community services Community education United Way	527 Main Street, Brookvill, IN	(765) 647-2789	https://www.uwfcin.org/
Works of Mercy	Non-profit Short-term housing for those without shelter Hot meal nightly for the community free of charge Clothing Faith-based community Community services	273 Main St, Brookville, IN 47012	(765) 547-1400	http://www.worksofmercyc enter.com/
		ion County	Dhana Namhan	14/ 1- %
Resource Name	Description Mental health, addiction, and	Address	Phone Number	Website https://centerstone.org/loc
Centerstone	developmental disabilities services	Various	(800) 344-8802	ations/indiana
I	Food pantry	1		1
College Corner Junction	Free computer access and computer training courses Free health screening Meals for kids in the summer Parish nursing Resume writing classes Thrift store Head Start	107 Layman Street, Liberty, IN 47353	(765) 458-7471	https://www.uc.k12.in.us
College Corner Junction Community Action	Free computer access and computer training courses Free health screening Meals for kids in the summer Parish nursing Resume writing classes Thrift store		(765) 458-7471 (765) 458-6534	https://www.uc.k12.in.us http://www.caeci.org/

	To	1	1	1
	Connects families with other service			
	providers at the local level to ensure health, nutrition, and other services			
	Early learning for infant and toddlers			
Community Care In U.C., Inc. Head	Individualized child development and	302 Harrison Street Liberty,		https://www.in.gov/fssa/car
Start	parent education services	Indiana 47353	(765) 458-7491	efinder/2679.htm
				https://www.trihealth.com/
				hospitals-and-
	Screening services and patient	110 N. Poplar Street, Oxford,		practices/mccullough-hyde-
McCullough Hyde	transportation for medical services	OH 45056	(513) 523-2111	memorial-hospital/
	Basic medical care			
	Gynecology clinic on second Wednesdays of every month			http://www.oxfordfreeclinic.
Oxford Free Clinic - College Corner	Chronic disease management	Various	(513) 524-5426	org/
Chief Tree Clinic College Collici	Nutrition services	Variodo	(010) 021 0120	org,
	Family services			
	Health and wellness			
	Financial education			
Purdue Extension Services / Union	Community education	411 Patriot Boulevard, Liberty,		https://extension.purdue.e
County Health Department	Community services	IN 47353	(765) 458-5055	du/Union/subcategory/68
Reid Memorial Hospital, Richmond, IN	Nonprofit regional referral medical center	1100 Reid Parkway, Richmond,	(765) 083 3000	https://www.roidhoolth.org/
Reid Memorial Hospital, Richmond, IN	Senior services	IN 47374	(765) 983-3000	https://www.reidhealth.org/
	Hospice			
	Transportation services	615 W High St, Liberty, IN		
Union County Council on Aging	Memory care	47353	(765) 458-5500	https://coaunion.org/
	Family Practice Clinic Tuesday -			
	Friday			
	Food protection and sanitation			
	Free mammography screening			
Union County Hoolth Department	Immunizations	6 W South St - Ste 2 Liberty IN 47353	(765) 459 5303	http://www.uchd.com
Union County Health Department	Tobacco cessation program	ern Kentucky	(765) 458-5393	nttp://www.ucna.com
		-		
- N		bell, Kenton Counties	Dhara Niverban	14/1 %
Resource Name	Description Food pantry/food bank	Address	Phone Number	Website http://www.beconcerned.or
Be Concerned	Clothing	1100 Pike Street, Covington, KY	(859) 291-6789	g/
	- Crossining	7505 Budiantes Biles Flances		https://nkyhealth.org/locati
Boone County Health Center, Florence	Health care services	7505 Burlington Pike, Florence, KY 41042	(859) 462-7090	ons/boone-county-health-
		K1 41042		center/
	Oversees and monitors the distribution			
	of Payroll Tax funds that support	Boone County Administration Building 2nd floor, 2950		http://www.boonecountyky.
Boone County Human Services	mental health, intellectual disability	Washington Street, Burlington,	(859) 334-2116	org/departments/human_s
	and aging services provided by a	Kentucky 41005		ervices/
	broad range of community partners.	Tromachy 11000		
	Adolescent mental health treatment			
	Community organizing			
	Connections to resources			
Brighton Center	Connections to resources Crisis intervention for children	741 Central Avenue Newport,	(859) 491-8303	https://www.brightoncenter
Brighton Center	Connections to resources Crisis intervention for children Homeward Bound shelter	741 Central Avenue Newport, KY 41071	(859) 491-8303	https://www.brightoncenter
Brighton Center	Connections to resources Crisis intervention for children Homeward Bound shelter Independent Living Program		(859) 491-8303	
Brighton Center	Connections to resources Crisis intervention for children Homeward Bound shelter Independent Living Program Preliminary case management		(859) 491-8303	
Brighton Center	Connections to resources Crisis intervention for children Homeward Bound shelter Independent Living Program Preliminary case management Youth leadership development		(859) 491-8303	
Brighton Center	Connections to resources Crisis intervention for children Homeward Bound shelter Independent Living Program Preliminary case management Youth leadership development Activities for children affected by		(859) 491-8303	
Brighton Center	Connections to resources Crisis intervention for children Homeward Bound shelter Independent Living Program Preliminary case management Youth leadership development		(859) 491-8303	
	Connections to resources Crisis intervention for children Homeward Bound shelter Independent Living Program Preliminary case management Youth leadership development Activities for children affected by cancer	KY 41071		
Brighton Center Cancer Family Care	Connections to resources Crisis intervention for children Homeward Bound shelter Independent Living Program Preliminary case management Youth leadership development Activities for children affected by cancer Children's services Free wigs, massage therapy, and healing touch therapy		(859) 491-8303 Various	.com
	Connections to resources Crisis intervention for children Homeward Bound shelter Independent Living Program Preliminary case management Youth leadership development Activities for children affected by cancer Children's services Free wigs, massage therapy, and healing touch therapy Individual and family counseling	KY 41071		.com https://www.cancerfamilyc
	Connections to resources Crisis intervention for children Homeward Bound shelter Independent Living Program Preliminary case management Youth leadership development Activities for children affected by cancer Children's services Free wigs, massage therapy, and healing touch therapy Individual and family counseling Information about cancer-related	KY 41071		.com https://www.cancerfamilyc
	Connections to resources Crisis intervention for children Homeward Bound shelter Independent Living Program Preliminary case management Youth leadership development Activities for children affected by cancer Children's services Free wigs, massage therapy, and healing touch therapy Individual and family counseling Information about cancer-related illness and loss	KY 41071		.com https://www.cancerfamilyc
Cancer Family Care	Connections to resources Crisis intervention for children Homeward Bound shelter Independent Living Program Preliminary case management Youth leadership development Activities for children affected by cancer Children's services Free wigs, massage therapy, and healing touch therapy Individual and family counseling Information about cancer-related illness and loss Education	KY 41071 Various	Various	https://www.cancerfamilycare.org/
	Connections to resources Crisis intervention for children Homeward Bound shelter Independent Living Program Preliminary case management Youth leadership development Activities for children affected by cancer Children's services Free wigs, massage therapy, and healing touch therapy Individual and family counseling Information about cancer-related illness and loss Education Individual services	KY 41071		https://www.cancerfamilycare.org/
Cancer Family Care Cancer Support Community	Connections to resources Crisis intervention for children Homeward Bound shelter Independent Living Program Preliminary case management Youth leadership development Activities for children affected by cancer Children's services Free wigs, massage therapy, and healing touch therapy Individual and family counseling Information about cancer-related illness and loss Education	KY 41071 Various	Various Various	https://www.cancerfamilycare.org/ https://www.cancersupportcommunity.org/
Cancer Family Care	Connections to resources Crisis intervention for children Homeward Bound shelter Independent Living Program Preliminary case management Youth leadership development Activities for children affected by cancer Children's services Free wigs, massage therapy, and healing touch therapy Individual and family counseling Information about cancer-related illness and loss Education Individual services Support groups	Various Various	Various	https://www.cancerfamilycare.org/
Cancer Family Care Cancer Support Community CARE Mission	Connections to resources Crisis intervention for children Homeward Bound shelter Independent Living Program Preliminary case management Youth leadership development Activities for children affected by cancer Children's services Free wigs, massage therapy, and healing touch therapy Individual and family counseling Information about cancer-related illness and loss Education Individual services Support groups Food panty/food bank Clothing bank Court-appointed volunteer advocacy	Various Various 11093 Alexandria Pike, Alexandria, KY 41001	Various Various	https://www.cancerfamilycare.org/ https://www.cancersupportcommunity.org/
Cancer Family Care Cancer Support Community CARE Mission CASA for Kids of Kenton and Campbell	Connections to resources Crisis intervention for children Homeward Bound shelter Independent Living Program Preliminary case management Youth leadership development Activities for children affected by cancer Children's services Free wigs, massage therapy, and healing touch therapy Individual and family counseling Information about cancer-related illness and loss Education Individual services Support groups Food panty/food bank Clothing bank Court-appointed volunteer advocacy for abused and neglected children	Various Various 11093 Alexandria Pike, Alexandria, KY 41001 303 Court St #707, Covington,	Various Various (859) 635-4500	https://www.cancerfamilycare.org/ https://www.cancersupportcommunity.org/ http://www.caremission.net/
Cancer Family Care Cancer Support Community CARE Mission	Connections to resources Crisis intervention for children Homeward Bound shelter Independent Living Program Preliminary case management Youth leadership development Activities for children affected by cancer Children's services Free wigs, massage therapy, and healing touch therapy Individual and family counseling Information about cancer-related illness and loss Education Individual services Support groups Food panty/food bank Clothing bank Court-appointed volunteer advocacy for abused and neglected children Foster care assistance	Various Various 11093 Alexandria Pike, Alexandria, KY 41001	Various Various	https://www.cancerfamilycare.org/ https://www.cancersupportcommunity.org/
Cancer Family Care Cancer Support Community CARE Mission CASA for Kids of Kenton and Campbell	Connections to resources Crisis intervention for children Homeward Bound shelter Independent Living Program Preliminary case management Youth leadership development Activities for children affected by cancer Children's services Free wigs, massage therapy, and healing touch therapy Individual and family counseling Information about cancer-related illness and loss Education Individual services Support groups Food panty/food bank Clothing bank Court-appointed volunteer advocacy for abused and neglected children Foster care assistance Child advoacy	Various Various 11093 Alexandria Pike, Alexandria, KY 41001 303 Court St #707, Covington, KY 41011	Various Various (859) 635-4500	https://www.cancerfamilycare.org/ https://www.cancersupportcommunity.org/ http://www.caremission.net/
Cancer Family Care Cancer Support Community CARE Mission CASA for Kids of Kenton and Campbell	Connections to resources Crisis intervention for children Homeward Bound shelter Independent Living Program Preliminary case management Youth leadership development Activities for children affected by cancer Children's services Free wigs, massage therapy, and healing touch therapy Individual and family counseling Information about cancer-related illness and loss Education Individual services Support groups Food panty/food bank Clothing bank Court-appointed volunteer advocacy for abused and neglected children Foster care assistance	Various Various 11093 Alexandria Pike, Alexandria, KY 41001 303 Court St #707, Covington,	Various Various (859) 635-4500	https://www.cancerfamilycare.org/ https://www.cancersupportcommunity.org/ http://www.caremission.net/

		_		
Cincinnati Children's Hospital Medical Center	Integrated pediatric health care: inpatient and ambulatory care, level I trauma services, newborn, cardiac and pediatric intensive care, surgical, rehabilitation and mental health services, and research	3333 Burnet Avenue, Cincinnati, Ohio 45229	(513) 636-4200	https://www.cincinnatichild rens.org
Erlanger Lions	Glasses and vision services	5996 Belair Dr, Florence, KY	(859) 282-9969	https://www.erlangerlionsy
HealthPoint Family Care	Family health care Doctors Health center Behavioral and substance abuse Dental Homeless services Pediatrics Women's health	Various	(859) 655-6100	a.org/ http://www.healthpointfc.org/
Mentoring Plus	Support services for high risk youth	801 York Street, Newport, KY	(859) 982-5895	http://mentoringplus.org/
Northern Kentucky Community Action Commission	Provides office space to distribute meds Basic, temporary assistance to give families greater comfort, safety, dignity and security as they transition out of poverty Helping families gain the skills, abilities, knowledge and direction to become economically independent Affordable housing Family Services Senior Services Employment assistance	717 Madison Ave, Covington, KY 41011	(859) 581-6607	http://www.nkcac.org/
NorthKey Community Cares	Mental health services Substance use services Developmental disabilities services	Various	(859) 331-3292	http://www.northkey.org/
Northern Kentucky Health Department	Affordable Care Act resources Birth/death certificates HIV/AIDS case management Immunizations Oral health program WIC Farmers Market	8001 Veterans Memorial Drive, Florence, KY 41042	(859) 341-4264	https://nkyhealth.org/
Redwoods	Developmental disability services Speech, Physical, and Occupational Therapy Prescribed Pediatric Extended Care (PPEC) School Age Child Care Summer Program Early Intervention Adult Day Programs Vocational Day Training Employment Training Center	71 Orphanage Rd, Fort Mitchell, KY 41017	(859) 331-0880	https://www.redwoodnky.org/
Rose Garden Mission	Free medical and dental Pregnancy care center Primary care clinic Parenting classes Smoking cessation Food pantry Counseling	P.O. Box 122070 Covington, KY 41012-2070 2020 - 2040 Madison Avenue, Covington, KY	(859) 491-ROSE	http://www.exclusivesoftwa re.com/RoseGardenMissio n/RoseGarden/default.htm I
Ronald McDonald House of Greater Cincinnati	Housing and education services for families in Cincinnati for health care needs	341 Erkenbrecher Avenue, Cincinnati, OH 45249	(513) 636-7642	https://www.rmhcincinnati. org/
St. Vincent de Paul	Christmas Adopt-a-Family program Coat donation program Feed a Family holiday program Food for Thanksgiving or Christmas dinner HVAC aid to those in need	2655 Crescent Springs Road, Covington, KY 41017	(859) 341-3219	http://www.svdpnky.org/we bsite/
Salvation Army Newport Community Center	Adult rehabilitation Christmas assistance Combating human trafficking Elderly services Emergency assistance Emergency disaster services Housing and homeless services Sunday lunch program Worship opportunities Youth services; youth camps and recreation	340 W. Tenth Street, Newport, KY	(859) 431-1063	https://swo.salvationarmy. org/SouthwestOhio/newpo rt-ky

St. Elizabeth Healthcare	Hospital health care system including six facilities throughout Northern Kentucky and vast resources to serve the Greater Cincinnati area	Various	Various	http://www.stelizabeth.com /
Sun Behavioral Health	Mental Health services	820 Dolwick Drive, Erlanger, KY	(859) 429-5188	https://sunbehavioral.com/
Talbert House	Substance abuse services Network of services focusing on prevention, assessment, treatment, and reintegration: Adult and youth behavioral health Court and corrections Housing Substance abuse	Various	(513) 281-2273	https://www.talberthouse.org/
Transitions, Inc.	Chemical dependency programs available to Kentucky residents and to homeless individuals regardless of their ability to pay Employment and community service Individual and group counseling	1650 Russell Street, Covington, KY 41011	(859) 291-1043	https://www.transitionsky.org/
United Ministries	Faith-based community Community-based coalition Emergency assistance services	525 Graves Ave Erlanger, KY 41018	(859) 727-0300	umnky.org
United Way Success by Six	Non-profit organization Early childhood development United Way	P.O. Box 55 Burlington, KY 41005	(859) 534-5810	https://www.boonecountys uccessby6.org/
Welcome House of Northern Kentucky, Inc.	Service coordination Housing services Employment assistance Basic needs services Income and benefit services	205 E Pike St, Covington, KY 41011	(859) 431-8717	welcomehouseky.org/
Women's Crisis Center	Empowering survivors of domestic violence, rape, and child sexual abuse Services are provided to women, children, teens, older adults, immigrants, disabled individuals, male victims of partner abuse, rape, and sexual assault and victims of human trafficking	835 Madison Avenue Covington, KY 41011	(859) 491-3335	https://www.wccky.org/abo ut-us/contact/
		thwest Ohio		
- N		n, Highland Counties	Dhara North an	10/ 1 %
Resource Name Adams Brown Community Action Partnership (ABCAP)	Description Social services agency Early childhood services Senior services Housing services Employment assistance services	Address 406 W. Plum Street, Georgetown, OH 45121	Phone Number (937) 378-6041	Website http://abcap.net/
Adams Co. Health Dept.	Health department	923 Sunrise Ave, West Union, OH 45693	(937) 544-0235	https://adamscountyoh.go v/healthandhumanservices .html http://www.adamscountyo
Adams County Health & Wellness Coalition	Community health and wellness services Employment assistance	215 N. Cross Street, Suite 101, West Union, Ohio 45693	(937) 544-5151	hecd.com/Programs- Services/Health-and- Wellness-Coalition.aspx
Adams County Job & Family Services	Social servcies Child care Food assistance Medicaid	P.O. Box 386	(937) 544-2371	https://adamscountyoh.go v/Job-and-Family- Services.asp
Adams County Medical Foundation (ACMF)	Financial support Health-related services	230 Medical Center Drive Manchester Public Library, 401	(937) 386-3701	http://acmedicalfoundation .org/
Adams County Public Library	Library Critical access hospital Hospital Outpatient services	Pike Street, Manchester, OH 45144 230 Medical Center Dr,	(937) 549-3359	https://adamscolibrary.org/
Adams County Regional Medical Center	·	Seaman, OH 45679	(937) 386-3400	http://www.acrmc.com/
Adams County Senior Citizens Council	Transportation	Union, OH 45693 Adams County Government Annex Building: 251 North	(937) 544-3979	NA
Adams County Suicide Awareness & Prevention	Suicide prevention and crisis	Cross Street, West Union, OH		https://acsapstandwithus.o
Frevention	counseling, support groups	45693 2808 Reading Road Cincinnati,	(740) 345-1010	rg/

			1	,
	Comiss 40 sounding including Adoms			
	Serves 10 counties, including Adams, Brown, Highland, Pike, and Scioto:			
	" Advocates (ombudsman) for people			
	receiving home care, assisted living,			
	and nursing home care"			
	Chronic disease management			
	Helps with information and signing			
	up for Medicare			
	Home repair			
	In-home care	123 W. Main Street, West		
Area Agency on Aging District 7	Services for seniors	Union, OH 45693	(937) 544-0235	https://www.aaa7.org/
Brown County Board of Development	Developmental disabilities services	325 West State Street		http://browncbdd.org/index
Disabilities	Adult day services	Georgetown, OH 45121	(937) 378-4891	.php/contact-us
	Mental health services			
Brown County Board of Mental Health	Addiction recovery services	85 Banting Drive Georgetown,		
and Addiction Services	Crisis intervention	OH 45121	(937) 378-3504	http://www.bcmhas.org/
		325 W. State St., Building A,		
		Suite 2 - On the Brown County		l ,,
		Fairgrounds Georgetown, Ohio	()	http://www.brown.k12.oh.u
Brown County Education Service Center	Education	45121	(937) 378-6118	s/
		103 N. Main Street Georgetown		
Drawn County Health C Malling	Funding for nations with a series of	Ohio 45121		
Brown County Health & Wellness	Funding for patients who can't afford	PO Box 601, Georgetown, Ohio	(027) 279 4794	NA
Foundation	healthcare	45121	(937) 378-4784	NA
	Mental health prevention, education			
	and consultation			
	Mental health assessment, diagnosis			
	and treatment			
	Crisis Intervention			
	After Hours Crisis Line (211)			
	Mental health outpatient psychiatric			
	services			
	Substance abuse and addiction			
	prevention			
	Drug free workplace prevention			
	Jail Consultations for Brown County	75 Banting Drive, Georgetown,		
	Jail	OH 45121		
Brown County Mental Health and	Medically assisted addiction treatment			
Substance Abuse Council	Vocational Rehabilitation	OH 45154	(937) 444-6127	http://www.bcmhas.org/
Substance Abuse Council	Vocational Renabilitation	PO BOX 527; 613 S. High St.	(937) 444-0127	https://www.browncountyp
Brown County Public Library	Library	Mt. Orab, Ohio 45154	(937) 444-1414	ubliclibrary.org/
Drown County : abite Elbrary	Early childhood development	555 Cincinnati-Batavia Pk	(661) 111 1111	as nonstary to g
	Child services	Cincinnati, Ohio 45244		
	Family services	4629 Aicholtz Road, Cincinnati,		
Child Focus, Inc.	Mental health services	OH 45244	(513) 752-1555	http://www.child-focus.org/
,	Addiction recovery services			
	Substance abuse services			
	Mental health services			http://thecounselingcenter.
The Counseling Center	Crisis intervention	Various	(740) 354-6682	org/
	Substance abuse prevention			
	Community education			http://www.bcmhas.org/co
	Youth substance abuse prevention	85 Banting Drive Georgetown,		alition-for-a-drug-free-
Drug Free Brown County	programs	Ohio 45121	(937) 378-3504	brown-county/
	Small business development services			
	Duginggo dovelenness	1	1	https://adamscountyoh.go
	Business development			
	Grants	215 N Cross St, West Union,		v/EconomicCommunity-
Economic Development Office	Grants Housing rehabilitation	215 N Cross St, West Union, OH 45693	(937) 544-5151	v/EconomicCommunity- Development.asp
Economic Development Office	Grants Housing rehabilitation Family engagement		(937) 544-5151	
Economic Development Office	Grants Housing rehabilitation Family engagement Parent advocacy	OH 45693	(937) 544-5151	
	Grants Housing rehabilitation Family engagement Parent advocacy Health and developmental services for	OH 45693 775 Mt. Orab Pike Georgetown,		Development.asp
Economic Development Office Family and Children First Council	Grants Housing rehabilitation Family engagement Parent advocacy Health and developmental services for newborns and children	OH 45693 775 Mt. Orab Pike Georgetown, OH 45121	(937) 544-5151 (937) 515-8621	Development.asp http://www.fcf.ohio.gov/
Family and Children First Council	Grants Housing rehabilitation Family engagement Parent advocacy Health and developmental services for newborns and children Mental health services	OH 45693 775 Mt. Orab Pike Georgetown, OH 45121 313 Chillicothe Ave., Hillsboro,	(937) 515-8621	Development.asp http://www.fcf.ohio.gov/ https://www.familyrecovery
	Grants Housing rehabilitation Family engagement Parent advocacy Health and developmental services for newborns and children	OH 45693 775 Mt. Orab Pike Georgetown, OH 45121 313 Chillicothe Ave., Hillsboro, Ohio 45133		Development.asp http://www.fcf.ohio.gov/
Family and Children First Council Family Recovery Services	Grants Housing rehabilitation Family engagement Parent advocacy Health and developmental services for newborns and children Mental health services Addiction recovery services	OH 45693 775 Mt. Orab Pike Georgetown, OH 45121 313 Chillicothe Ave., Hillsboro, Ohio 45133 25654 State Rte 41, Peebles,	(937) 515-8621 (937) 393-4562	Development.asp http://www.fcf.ohio.gov/ https://www.familyrecovery services.org/
Family and Children First Council	Grants Housing rehabilitation Family engagement Parent advocacy Health and developmental services for newborns and children Mental health services Addiction recovery services Free back to school supplies	OH 45693 775 Mt. Orab Pike Georgetown, OH 45121 313 Chillicothe Ave., Hillsboro, Ohio 45133	(937) 515-8621	Development.asp http://www.fcf.ohio.gov/ https://www.familyrecovery
Family and Children First Council Family Recovery Services	Grants Housing rehabilitation Family engagement Parent advocacy Health and developmental services for newborns and children Mental health services Addiction recovery services Free back to school supplies Development disability services	OH 45693 775 Mt. Orab Pike Georgetown, OH 45121 313 Chillicothe Ave., Hillsboro, Ohio 45133 25654 State Rte 41, Peebles,	(937) 515-8621 (937) 393-4562	Development.asp http://www.fcf.ohio.gov/ https://www.familyrecovery services.org/
Family and Children First Council Family Recovery Services	Grants Housing rehabilitation Family engagement Parent advocacy Health and developmental services for newborns and children Mental health services Addiction recovery services Free back to school supplies Development disability services Counseling services	OH 45693 775 Mt. Orab Pike Georgetown, OH 45121 313 Chillicothe Ave., Hillsboro, Ohio 45133 25654 State Rte 41, Peebles,	(937) 515-8621 (937) 393-4562	Development.asp http://www.fcf.ohio.gov/ https://www.familyrecovery services.org/
Family and Children First Council Family Recovery Services	Grants Housing rehabilitation Family engagement Parent advocacy Health and developmental services for newborns and children Mental health services Addiction recovery services Free back to school supplies Development disability services Counseling services Enclave work	OH 45693 775 Mt. Orab Pike Georgetown, OH 45121 313 Chillicothe Ave., Hillsboro, Ohio 45133 25654 State Rte 41, Peebles,	(937) 515-8621 (937) 393-4562	Development.asp http://www.fcf.ohio.gov/ https://www.familyrecovery services.org/
Family and Children First Council Family Recovery Services	Grants Housing rehabilitation Family engagement Parent advocacy Health and developmental services for newborns and children Mental health services Addiction recovery services Free back to school supplies Development disability services Counseling services Enclave work Work in a sheltered setting	OH 45693 775 Mt. Orab Pike Georgetown, OH 45121 313 Chillicothe Ave., Hillsboro, Ohio 45133 25654 State Rte 41, Peebles,	(937) 515-8621 (937) 393-4562	Development.asp http://www.fcf.ohio.gov/ https://www.familyrecovery services.org/
Family and Children First Council Family Recovery Services	Grants Housing rehabilitation Family engagement Parent advocacy Health and developmental services for newborns and children Mental health services Addiction recovery services Free back to school supplies Development disability services Counseling services Enclave work Work in a sheltered setting Educationally based habitation	OH 45693 775 Mt. Orab Pike Georgetown, OH 45121 313 Chillicothe Ave., Hillsboro, Ohio 45133 25654 State Rte 41, Peebles,	(937) 515-8621 (937) 393-4562	Development.asp http://www.fcf.ohio.gov/ https://www.familyrecovery services.org/
Family and Children First Council Family Recovery Services	Grants Housing rehabilitation Family engagement Parent advocacy Health and developmental services for newborns and children Mental health services Addiction recovery services Free back to school supplies Development disability services Counseling services Enclave work Work in a sheltered setting Educationally based habitation activities	OH 45693 775 Mt. Orab Pike Georgetown, OH 45121 313 Chillicothe Ave., Hillsboro, Ohio 45133 25654 State Rte 41, Peebles,	(937) 515-8621 (937) 393-4562	Development.asp http://www.fcf.ohio.gov/ https://www.familyrecovery services.org/
Family and Children First Council Family Recovery Services	Grants Housing rehabilitation Family engagement Parent advocacy Health and developmental services for newborns and children Mental health services Addiction recovery services Free back to school supplies Development disability services Counseling services Enclave work Work in a sheltered setting Educationally based habitation activities Functional activities and daily living	OH 45693 775 Mt. Orab Pike Georgetown, OH 45121 313 Chillicothe Ave., Hillsboro, Ohio 45133 25654 State Rte 41, Peebles,	(937) 515-8621 (937) 393-4562	Development.asp http://www.fcf.ohio.gov/ https://www.familyrecovery services.org/
Family and Children First Council Family Recovery Services	Grants Housing rehabilitation Family engagement Parent advocacy Health and developmental services for newborns and children Mental health services Addiction recovery services Free back to school supplies Development disability services Counseling services Enclave work Work in a sheltered setting Educationally based habitation activities Functional activities and daily living skills	OH 45693 775 Mt. Orab Pike Georgetown, OH 45121 313 Chillicothe Ave., Hillsboro, Ohio 45133 25654 State Rte 41, Peebles,	(937) 515-8621 (937) 393-4562	Development.asp http://www.fcf.ohio.gov/ https://www.familyrecovery services.org/
Family and Children First Council Family Recovery Services	Grants Housing rehabilitation Family engagement Parent advocacy Health and developmental services for newborns and children Mental health services Addiction recovery services Free back to school supplies Development disability services Counseling services Enclave work Work in a sheltered setting Educationally based habitation activities Functional activities and daily living skills Transportation	OH 45693 775 Mt. Orab Pike Georgetown, OH 45121 313 Chillicothe Ave., Hillsboro, Ohio 45133 25654 State Rte 41, Peebles,	(937) 515-8621 (937) 393-4562	Development.asp http://www.fcf.ohio.gov/ https://www.familyrecovery services.org/
Family and Children First Council Family Recovery Services	Grants Housing rehabilitation Family engagement Parent advocacy Health and developmental services for newborns and children Mental health services Addiction recovery services Free back to school supplies Development disability services Counseling services Enclave work Work in a sheltered setting Educationally based habitation activities Functional activities and daily living skills Transportation Assistance with community	OH 45693 775 Mt. Orab Pike Georgetown, OH 45121 313 Chillicothe Ave., Hillsboro, Ohio 45133 25654 State Rte 41, Peebles, OH 45660	(937) 515-8621 (937) 393-4562	http://www.fcf.ohio.gov/ https://www.familyrecovery services.org/ https://www.graceky.org/
Family and Children First Council Family Recovery Services	Grants Housing rehabilitation Family engagement Parent advocacy Health and developmental services for newborns and children Mental health services Addiction recovery services Free back to school supplies Development disability services Counseling services Enclave work Work in a sheltered setting Educationally based habitation activities Functional activities and daily living skills Transportation	OH 45693 775 Mt. Orab Pike Georgetown, OH 45121 313 Chillicothe Ave., Hillsboro, Ohio 45133 25654 State Rte 41, Peebles,	(937) 515-8621 (937) 393-4562	Development.asp http://www.fcf.ohio.gov/ https://www.familyrecovery services.org/

	Community has like a section			
	Community healthy center Primary healthcare services	5400 DuPont Circle, SteA.		http://www.healthsourceof
HealthSource of Ohio	Mental health services	Milford, Ohio 45150	(513) 576-7700	ohio.org/
Highland County Community Action	Wertar realtr services	1487 North High Street, Suite	(818) 818 1188	Griic.org/
Agency	Child and family services	500 Hillsboro, OH 45133	(937) 393-3458	https://hccao.org/
Agonoy	Food pantry	000 1 11100010, 011 10100	(001) 000 0 100	mtpo://nocao.org/
	Benefit bank			
	SNAP Outreach			
	Crisis programs			
	Head Start			
	Women, Infant, Children services			
	Breastfeeding classes			
	Pregnancy testing			
	Housing assistance			
	Meals on Wheels			
	Transportation services			
	Senior meals			
Highland County Community Action	Senior services	1487 N High St Suite 500,		
Organization, Inc.	Emergency services	Hillsboro, OH 45133	(937) 393-3458	https://hccao.org/
	Senior activities			
	Senior meals	185 Muntz St, Hillsboro, OH		http://highlandseniors.com
Highland County Senior Center	Senior advocacy	45133	(937) 393-4745	/
	Residential programs			
	Therapy services			l
l <u>.</u>	Case management	2816 Bluegrass Dr, Highland	()	http://www.hollyhill-
Holly Hill Child & Family Solutions	Supervised visitation	Heights, KY 41076	(859) 442-8500	ky.org/page/contact-us
MEAC - Manchester Educational Activity		130 Wayne Frye Drive,	(007) 540 4777 0 :: 5	
Center	Fitness center	Manchester, Ohio 45144	(937) 549-4777 Option 7	https://meac.recdesk.com/
		505 N. Main St., Georgetown,		
		OH		
	Senior services	Sardinia Methodist Church, 105		http://www.abcap.net/Seni
	Meal delivery	S. Main St., Sardinia, OH		or-Services-in-Adams-
NAI NA/II-	Congregate sites for meals	St. Martin Hall, 20864 St. Rt.	(007) 070 0044 000	County-and-Brown-County-
Meals on Wheels	Nutrition services	251, Fayetteville, OH	(937) 378-6041 ext. 236	Ohio.htm
	Mental illness education and support services			
				http://www.pami.am/l.aa
	Community education			https://www.nami.org/Loca
	Advocacy Free helpline			NAMI/Details?state=OH&I
	1			
	Recovery education	OF Booting Dr. Coornetown Oll		ocal=80744d13-e309-
NAMI	Support groups	85 Banting Dr, Georgetown, OH 45121	(027) 279 2504	4e8e-818b- 1a177dd5be61
NAMI	Counseling	45121	(937) 378-3504	http://abcap.net/employme
				nt-services-for-Adams-
		19211 SR 136, Winchester, OH		County-and-Brown-County-
Ohio Means Jobs	Employment assistance	45697	(937) 695-0316	Ohio.htm
Offic Means 3003	Employment assistance	406 W. Plum St., Georgetown,	(937) 693-6516	https://jobseeker.ohiomea
Ohio Means Jobs Adams Brown	Employment assistance	OH 45121	(937) 378-6041 Ext. 261	nsjobs.monster.com/
Offic Wearis 6003 Adams Brown	Veteran services	011 43121	(307) 370 0041 Ext. 201	H3 003.H10H3ter.com/
	Employment assistance			
Ohio Means Jobs Highland County -	Job training	1575 N High St #31A, Hillsboro,		https://www.omjhighlandco
HCCAO	Youth programs	OH 45133	(937) 393-1933	unty.com/
	Treatment of the second of the	141 Lloyd Rd, West Union, OH	(001)	
Ohio Valley & Manchester Local Schools	School district	45693	(937) 544-5586	https://www.ovsd.us/
,			. ,	
	Birth/death statistics			
1	Drug-free community support program			
	HIV prevention and free, accessible			
	HIV resources in rural Ohio	605 Washington St,		http://portsmouthcityhealth
Portsmouth City Health Department	Public health nursing services	Portsmouth, OH 45662	(740) 353-5153	.org
	Food pantry			
	Emergency assistance			
	Food assistance	537 N East St, Hillsboro, OH		http://samaritanoutreachse
Samaritan Outreach Services	Non-profit	45133	(937) 393-2220	rvices.com/
	L			
	Assistance with school health			
	screenings			
	Casefinding and referral to the Bureau			
1	for Children with Medical Handicaps			
1	Flu and pneumonia shots			
	The state of the s			1
	Health education and information			
	Immunization clinic			
	Immunization clinic Other public health services (e.g., Vital			
	Immunization clinic Other public health services (e.g., Vital Statistics, inspections)			http://www.sciotocountydir
	Immunization clinic Other public health services (e.g., Vital Statistics, inspections) Referrals made to specialty clinics	602 7th St # 210, Portsmouth,		http://www.sciotocountydir ectory.net/scodc/index.htm
Scioto County Health Department	Immunization clinic Other public health services (e.g., Vital Statistics, inspections)	602 7th St # 210, Portsmouth, OH 45662	(740) 355-8358	
Scioto County Health Department SEMC - Southern Ohio Medical Center	Immunization clinic Other public health services (e.g., Vital Statistics, inspections) Referrals made to specialty clinics	602 7th St # 210, Portsmouth,	(740) 355-8358 (740) 356-5000	

	T			
	Community Support for Adults			
	Community Support for Children			
	Counseling			
	Primary Care			
	Crisis Intervention			
	Health Home			
	Supported Employment			
	Therapeutic Foster Care	400 Objectivet Bidge Board		h. 11 //
Chaumaa Familiu Haalth	Respite Care	192 Chestnut Ridge Road,	(007) 544 5504	http://www.shawneemhc.o
Shawnee Family Health	Psychiatric Services	West Union, OH 45693	(937) 544-5581	rg/
	Mental health services			
	Substance abuse services	102 Chastaut Bidge Bood		http://
Chaumaa Mantal Haalth	Primary care	192 Chestnut Ridge Road,	(027) 544 5594	http://www.shawneemhc.o
Shawnee Mental Health Southern Ohio Health - Seaman (Adams	Employment assistance services	West Union, OH 45693 218 Stern Dr. Seaman, OH	(937) 544-5581	http://www.healthsourceof
	Critical access hospital FQHC	, , -	(027) 286 1270	ohio.org/
County FQHC)	Comprehensive services related to	45679	(937) 386-1379	onio.org/
Southern Ohio Medical Center	primary health care	Various	(740) 356 5000	https://www.somc.org/
Southern Onio Medical Center	primary nealth care	various	(740) 356-5000	http://www.talberthouse.or
				g/
	Mental health services			9/ http://www.bcmhas.org/pro
Talbert House: Brown Co. Recovery		75 Banting Dr. Georgetown,		vider-agencies/talbert-
Services	Addiction recovery services Crisis intervention	Ohio 45121	(027) 279 4914	house/
United Way of Greater Cincinnati-	Crisis intervention	2085 James Saul Sr. Dr.	(937) 378-4811	nouse/
	Linited May		(512) 702 7100	http://www.uuma.amm/
Eastern Area	United Way	Batavia, Ohio 45103	(513) 762-7100	http://www.uwgc.org/
Women Helping Women	Sovual accoult provention confices	482 Rice Dr, West Union, OH	(512) 201 5610	https://www.womenhelping
Women Helping Women	Sexual assault prevention services	45693	(513) 381-5610	women.org/
	Recreational programs and confices	201 Diamond Drive, Hillsboro,		http://www.cincinnatiymca. org/locations/highland-
Highland County Family VMCA	Recreational programs and services	OH 45133	(027) 040 0022	
Highland County Family YMCA	for all ages		(937) 840-9622	county-ymca
D N		tler County	DI N. I	Day 1 %
Resource Name	Description	Address	Phone Number	Website
	Verified Level III trauma center and			
	primary stroke center:			
	Surgery			
	Obstetrics			
	Maternal - Child Health Center for			
	self-pay and indigent	0 14 11 10 1 10 1		,, ,, ,,
A	Advanced cancer care	One Medical Center Drive,	(540) 074 0444	https://www.atriummedcen
Atrium Medical Center	Women's Center	Middletown OH	(513) 974-2111	ter.org/
	Operated by the YMCA:			h.u.,
	Fitness programs			https://www.hamilton-
Deales T. Weekington Community	Homework help	44.40.0 5		city.org/737/Booker-T-
Booker T. Washington Community	Nutrition programs	1140 S Front St, Hamilton, OH	(540) 705 0454	Washington-Community-
Center	Public computer access	45011	(513) 785-2451	Center
Butler Behavioral Health Services	Mantal haalth assides	1490 University Boulevard Hamilton OH	(513) 881-7189	https://www.bbhs.org/
Butler County Coalition / Mental Health	Mental health services	namilion on	(313) 001-7109	HILDS://WWW.DDHS.OIQ/
	A delicition resources consisses			
	Addiction recovery services	F062 Roymal Drive Fairfield OH	(F12) 960 0240	http://www.homboro.org/
and Addiction Recovery Services	Addicition recovery services Mental health services	5963 Boymel Drive, Fairfield OH	(513) 860-9240	http://www.bcmhars.org/
	Mental health services	5963 Boymel Drive, Fairfield OH	(513) 860-9240	http://www.bcmhars.org/
and Addiction Recovery Services	Mental health services Educational and service resource for	5963 Boymel Drive, Fairfield OH	(513) 860-9240	http://www.bcmhars.org/
and Addiction Recovery Services Butler County Educational Service	Mental health services Educational and service resource for schools, government agencies,			
and Addiction Recovery Services Butler County Educational Service Center	Mental health services Educational and service resource for schools, government agencies, families, children, and the community	400 N. Erie Blvd, Ste A	(513) 860-9240 (513) 887-3710	https://www.bcesc.org/
and Addiction Recovery Services Butler County Educational Service Center Butler County Families and Children	Mental health services Educational and service resource for schools, government agencies, families, children, and the community Family services	400 N. Erie Blvd, Ste A 400 N. Fair Avenue Hamilton	(513) 887-3710	https://www.bcesc.org/ https://www.butlerfcfc.org/i
and Addiction Recovery Services Butler County Educational Service Center	Mental health services Educational and service resource for schools, government agencies, families, children, and the community	400 N. Erie Blvd, Ste A		https://www.bcesc.org/ https://www.butlerfcfc.org/index.aspx
and Addiction Recovery Services Butler County Educational Service Center Butler County Families and Children	Mental health services Educational and service resource for schools, government agencies, families, children, and the community Family services	400 N. Erie Blvd, Ste A 400 N. Fair Avenue Hamilton OH	(513) 887-3710	https://www.bcesc.org/ https://www.butlerfcfc.org/index.aspx https://www.hamilton-
and Addiction Recovery Services Butler County Educational Service Center Butler County Families and Children First Council	Mental health services Educational and service resource for schools, government agencies, families, children, and the community Family services Child services	400 N. Erie Blvd, Ste A 400 N. Fair Avenue Hamilton OH 345 High Street, Suite 330	(513) 887-3710 (513) 887-3710	https://www.bcesc.org/ https://www.butlerfcfc.org/index.aspx https://www.hamilton- city.org/240/Health-
and Addiction Recovery Services Butler County Educational Service Center Butler County Families and Children	Mental health services Educational and service resource for schools, government agencies, families, children, and the community Family services	400 N. Erie Blvd, Ste A 400 N. Fair Avenue Hamilton OH	(513) 887-3710	https://www.bcesc.org/ https://www.butlerfcfc.org/i ndex.aspx https://www.hamilton- city.org/240/Health- Department
and Addiction Recovery Services Butler County Educational Service Center Butler County Families and Children First Council Butler County Health Department	Mental health services Educational and service resource for schools, government agencies, families, children, and the community Family services Child services Health department	400 N. Erie Blvd, Ste A 400 N. Fair Avenue Hamilton OH 345 High Street, Suite 330 Hamilton OH	(513) 887-3710 (513) 887-3710 (513) 785-7000	https://www.bcesc.org/ https://www.butlerfcfc.org/i ndex.aspx https://www.hamilton- city.org/240/Health- Department http://www.wicprograms.or
and Addiction Recovery Services Butler County Educational Service Center Butler County Families and Children First Council	Mental health services Educational and service resource for schools, government agencies, families, children, and the community Family services Child services Health department WIC Program	400 N. Erie Blvd, Ste A 400 N. Fair Avenue Hamilton OH 345 High Street, Suite 330	(513) 887-3710 (513) 887-3710	https://www.bcesc.org/ https://www.butlerfcfc.org/i ndex.aspx https://www.hamilton- city.org/240/Health- Department
and Addiction Recovery Services Butler County Educational Service Center Butler County Families and Children First Council Butler County Health Department	Mental health services Educational and service resource for schools, government agencies, families, children, and the community Family services Child services Health department WIC Program Central educational and service	400 N. Erie Blvd, Ste A 400 N. Fair Avenue Hamilton OH 345 High Street, Suite 330 Hamilton OH	(513) 887-3710 (513) 887-3710 (513) 785-7000	https://www.bcesc.org/ https://www.butlerfcfc.org/i ndex.aspx https://www.hamilton- city.org/240/Health- Department http://www.wicprograms.or
and Addiction Recovery Services Butler County Educational Service Center Butler County Families and Children First Council Butler County Health Department	Mental health services Educational and service resource for schools, government agencies, families, children, and the community Family services Child services Health department WIC Program Central educational and service resource	400 N. Erie Blvd, Ste A 400 N. Fair Avenue Hamilton OH 345 High Street, Suite 330 Hamilton OH	(513) 887-3710 (513) 887-3710 (513) 785-7000	https://www.bcesc.org/ https://www.butlerfcfc.org/i ndex.aspx https://www.hamilton- city.org/240/Health- Department http://www.wicprograms.or
and Addiction Recovery Services Butler County Educational Service Center Butler County Families and Children First Council Butler County Health Department	Mental health services Educational and service resource for schools, government agencies, families, children, and the community Family services Child services Health department WIC Program Central educational and service resource Family services for children ages	400 N. Erie Blvd, Ste A 400 N. Fair Avenue Hamilton OH 345 High Street, Suite 330 Hamilton OH	(513) 887-3710 (513) 887-3710 (513) 785-7000	https://www.bcesc.org/ https://www.butlerfcfc.org/i ndex.aspx https://www.hamilton- city.org/240/Health- Department http://www.wicprograms.or
and Addiction Recovery Services Butler County Educational Service Center Butler County Families and Children First Council Butler County Health Department	Mental health services Educational and service resource for schools, government agencies, families, children, and the community Family services Child services Health department WIC Program Central educational and service resource Family services for children ages prenatal through high school	400 N. Erie Blvd, Ste A 400 N. Fair Avenue Hamilton OH 345 High Street, Suite 330 Hamilton OH	(513) 887-3710 (513) 887-3710 (513) 785-7000	https://www.bcesc.org/ https://www.butlerfcfc.org/i ndex.aspx https://www.hamilton- city.org/240/Health- Department http://www.wicprograms.or
and Addiction Recovery Services Butler County Educational Service Center Butler County Families and Children First Council Butler County Health Department	Mental health services Educational and service resource for schools, government agencies, families, children, and the community Family services Child services Health department WIC Program Central educational and service resource Family services for children ages prenatal through high school Head Start	400 N. Erie Blvd, Ste A 400 N. Fair Avenue Hamilton OH 345 High Street, Suite 330 Hamilton OH 210 S. Second Street	(513) 887-3710 (513) 887-3710 (513) 785-7000	https://www.bcesc.org/ https://www.butlerfcfc.org/i ndex.aspx https://www.hamilton- city.org/240/Health- Department http://www.wicprograms.or
and Addiction Recovery Services Butler County Educational Service Center Butler County Families and Children First Council Butler County Health Department Butler County WIC	Mental health services Educational and service resource for schools, government agencies, families, children, and the community Family services Child services Health department WIC Program Central educational and service resource Family services for children ages prenatal through high school Head Start Early childhood programs	400 N. Erie Blvd, Ste A 400 N. Fair Avenue Hamilton OH 345 High Street, Suite 330 Hamilton OH 210 S. Second Street	(513) 887-3710 (513) 887-3710 (513) 785-7000 (513) 896-7022	https://www.bcesc.org/ https://www.butlerfcfc.org/i ndex.aspx https://www.hamilton- city.org/240/Health- Department http://www.wicprograms.or g/ci/oh-hamilton
and Addiction Recovery Services Butler County Educational Service Center Butler County Families and Children First Council Butler County Health Department	Mental health services Educational and service resource for schools, government agencies, families, children, and the community Family services Child services Health department WIC Program Central educational and service resource Family services for children ages prenatal through high school Head Start Early childhood programs Family and Children First Council	400 N. Erie Blvd, Ste A 400 N. Fair Avenue Hamilton OH 345 High Street, Suite 330 Hamilton OH 210 S. Second Street	(513) 887-3710 (513) 887-3710 (513) 785-7000	https://www.bcesc.org/ https://www.butlerfcfc.org/i ndex.aspx https://www.hamilton- city.org/240/Health- Department http://www.wicprograms.or
and Addiction Recovery Services Butler County Educational Service Center Butler County Families and Children First Council Butler County Health Department Butler County WIC	Mental health services Educational and service resource for schools, government agencies, families, children, and the community Family services Child services Health department WIC Program Central educational and service resource Family services for children ages prenatal through high school Head Start Early childhood programs Family and Children First Council Family services	400 N. Erie Blvd, Ste A 400 N. Fair Avenue Hamilton OH 345 High Street, Suite 330 Hamilton OH 210 S. Second Street	(513) 887-3710 (513) 887-3710 (513) 785-7000 (513) 896-7022	https://www.bcesc.org/ https://www.butlerfcfc.org/i ndex.aspx https://www.hamilton- city.org/240/Health- Department http://www.wicprograms.or g/ci/oh-hamilton
and Addiction Recovery Services Butler County Educational Service Center Butler County Families and Children First Council Butler County Health Department Butler County WIC	Mental health services Educational and service resource for schools, government agencies, families, children, and the community Family services Child services Health department WIC Program Central educational and service resource Family services for children ages prenatal through high school Head Start Early childhood programs Family and Children First Council Family services Mental health services	400 N. Erie Blvd, Ste A 400 N. Fair Avenue Hamilton OH 345 High Street, Suite 330 Hamilton OH 210 S. Second Street 400 N Erie Blvd A, Hamilton, OH 45011	(513) 887-3710 (513) 887-3710 (513) 785-7000 (513) 896-7022	https://www.bcesc.org/ https://www.butlerfcfc.org/i ndex.aspx https://www.hamilton- city.org/240/Health- Department http://www.wicprograms.or g/ci/oh-hamilton
and Addiction Recovery Services Butler County Educational Service Center Butler County Families and Children First Council Butler County Health Department Butler County WIC Butler County Education Service Center	Mental health services Educational and service resource for schools, government agencies, families, children, and the community Family services Child services Health department WIC Program Central educational and service resource Family services for children ages prenatal through high school Head Start Early childhood programs Family and Children First Council Family services Mental health services Refugee resettlement services	400 N. Erie Blvd, Ste A 400 N. Fair Avenue Hamilton OH 345 High Street, Suite 330 Hamilton OH 210 S. Second Street 400 N Erie Blvd A, Hamilton, OH 45011 7162 Reading Road, Cincinnati,	(513) 887-3710 (513) 887-3710 (513) 785-7000 (513) 896-7022 (513) 887-3710	https://www.bcesc.org/ https://www.butlerfcfc.org/i ndex.aspx https://www.hamilton- city.org/240/Health- Department http://www.wicprograms.or g/ci/oh-hamilton
and Addiction Recovery Services Butler County Educational Service Center Butler County Families and Children First Council Butler County Health Department Butler County WIC	Mental health services Educational and service resource for schools, government agencies, families, children, and the community Family services Child services Health department WIC Program Central educational and service resource Family services for children ages prenatal through high school Head Start Early childhood programs Family and Children First Council Family services Mental health services	400 N. Erie Blvd, Ste A 400 N. Fair Avenue Hamilton OH 345 High Street, Suite 330 Hamilton OH 210 S. Second Street 400 N Erie Blvd A, Hamilton, OH 45011	(513) 887-3710 (513) 887-3710 (513) 785-7000 (513) 896-7022	https://www.bcesc.org/ https://www.butlerfcfc.org/i ndex.aspx https://www.hamilton- city.org/240/Health- Department http://www.wicprograms.or g/ci/oh-hamilton https://www.bcesc.org/
and Addiction Recovery Services Butler County Educational Service Center Butler County Families and Children First Council Butler County Health Department Butler County WIC Butler County Education Service Center	Mental health services Educational and service resource for schools, government agencies, families, children, and the community Family services Child services Health department WIC Program Central educational and service resource Family services for children ages prenatal through high school Head Start Early childhood programs Family and Children First Council Family services Mental health services Refugee resettlement services	400 N. Erie Blvd, Ste A 400 N. Fair Avenue Hamilton OH 345 High Street, Suite 330 Hamilton OH 210 S. Second Street 400 N Erie Blvd A, Hamilton, OH 45011 7162 Reading Road, Cincinnati, OH 45202	(513) 887-3710 (513) 887-3710 (513) 785-7000 (513) 896-7022 (513) 887-3710	https://www.bcesc.org/ https://www.butlerfcfc.org/i ndex.aspx https://www.hamilton- city.org/240/Health- Department http://www.wicprograms.or g/ci/oh-hamilton https://www.bcesc.org/
and Addiction Recovery Services Butler County Educational Service Center Butler County Families and Children First Council Butler County Health Department Butler County WIC Butler County Education Service Center Catholic Charities of Southwest Ohio	Mental health services Educational and service resource for schools, government agencies, families, children, and the community Family services Child services Health department WIC Program Central educational and service resource Family services for children ages prenatal through high school Head Start Early childhood programs Family and Children First Council Family services Mental health services Refugee resettlement services Senior services	400 N. Erie Blvd, Ste A 400 N. Fair Avenue Hamilton OH 345 High Street, Suite 330 Hamilton OH 210 S. Second Street 400 N Erie Blvd A, Hamilton, OH 45011 7162 Reading Road, Cincinnati, OH 45202 345 High Street, Suite 330	(513) 887-3710 (513) 887-3710 (513) 785-7000 (513) 896-7022 (513) 887-3710	https://www.bcesc.org/ https://www.butlerfcfc.org/i ndex.aspx https://www.hamilton- citv.org/240/Health- Department http://www.wicprograms.or g/ci/oh-hamilton https://www.bcesc.org/ https://ccswoh.org/ https://www.hamilton- city.org/240/Health-
and Addiction Recovery Services Butler County Educational Service Center Butler County Families and Children First Council Butler County Health Department Butler County WIC Butler County WIC	Mental health services Educational and service resource for schools, government agencies, families, children, and the community Family services Child services Health department WIC Program Central educational and service resource Family services for children ages prenatal through high school Head Start Early childhood programs Family and Children First Council Family services Mental health services Refugee resettlement services	400 N. Erie Blvd, Ste A 400 N. Fair Avenue Hamilton OH 345 High Street, Suite 330 Hamilton OH 210 S. Second Street 400 N Erie Blvd A, Hamilton, OH 45011 7162 Reading Road, Cincinnati, OH 45202	(513) 887-3710 (513) 887-3710 (513) 785-7000 (513) 896-7022 (513) 887-3710	https://www.bcesc.org/ https://www.butlerfcfc.org/i ndex.aspx https://www.hamilton- city.org/240/Health- Department http://www.wicprograms.or g/ci/oh-hamilton https://www.bcesc.org/
and Addiction Recovery Services Butler County Educational Service Center Butler County Families and Children First Council Butler County Health Department Butler County WIC Butler County Education Service Center Catholic Charities of Southwest Ohio City of Hamilton Health Department	Mental health services Educational and service resource for schools, government agencies, families, children, and the community Family services Child services Health department WIC Program Central educational and service resource Family services for children ages prenatal through high school Head Start Early childhood programs Family and Children First Council Family services Mental health services Refugee resettlement services Senior services Health department	400 N. Erie Blvd, Ste A 400 N. Fair Avenue Hamilton OH 345 High Street, Suite 330 Hamilton OH 210 S. Second Street 400 N Erie Blvd A, Hamilton, OH 45011 7162 Reading Road, Cincinnati, OH 45202 345 High Street, Suite 330 Hamilton OH	(513) 887-3710 (513) 887-3710 (513) 785-7000 (513) 896-7022 (513) 887-3710	https://www.bcesc.org/ https://www.butlerfcfc.org/i ndex.aspx https://www.hamilton- city.org/240/Health- Department http://www.wicprograms.or g/ci/oh-hamilton https://www.bcesc.org/ https://ccswoh.org/ https://www.hamilton- city.org/240/Health- Department
and Addiction Recovery Services Butler County Educational Service Center Butler County Families and Children First Council Butler County Health Department Butler County WIC Butler County Education Service Center Catholic Charities of Southwest Ohio City of Hamilton Health Department Coalition for a Healthy, Safe and Drug-	Mental health services Educational and service resource for schools, government agencies, families, children, and the community Family services Child services Health department WIC Program Central educational and service resource Family services for children ages prenatal through high school Head Start Early childhood programs Family and Children First Council Family services Mental health services Refugee resettlement services Senior services Health department Community-based coalition	400 N. Erie Blvd, Ste A 400 N. Fair Avenue Hamilton OH 345 High Street, Suite 330 Hamilton OH 210 S. Second Street 400 N Erie Blvd A, Hamilton, OH 45011 7162 Reading Road, Cincinnati, OH 45202 345 High Street, Suite 330 Hamilton OH 2935 Hamilton-Mason, Hamilton	(513) 887-3710 (513) 887-3710 (513) 785-7000 (513) 896-7022 (513) 887-3710 (513) 241-7745 (513) 785-7000	https://www.bcesc.org/ https://www.butlerfcfc.org/i ndex.aspx https://www.hamilton- city.org/240/Health- Department http://www.wicprograms.or g/ci/oh-hamilton https://www.bcesc.org/ https://ccswoh.org/ https://www.hamilton- city.org/240/Health- Department http://www.communitydeve
and Addiction Recovery Services Butler County Educational Service Center Butler County Families and Children First Council Butler County Health Department Butler County WIC Butler County Education Service Center Catholic Charities of Southwest Ohio City of Hamilton Health Department	Mental health services Educational and service resource for schools, government agencies, families, children, and the community Family services Child services Health department WIC Program Central educational and service resource Family services for children ages prenatal through high school Head Start Early childhood programs Family and Children First Council Family services Mental health services Refugee resettlement services Senior services Health department	400 N. Erie Blvd, Ste A 400 N. Fair Avenue Hamilton OH 345 High Street, Suite 330 Hamilton OH 210 S. Second Street 400 N Erie Blvd A, Hamilton, OH 45011 7162 Reading Road, Cincinnati, OH 45202 345 High Street, Suite 330 Hamilton OH	(513) 887-3710 (513) 887-3710 (513) 785-7000 (513) 896-7022 (513) 887-3710	https://www.bcesc.org/ https://www.butlerfcfc.org/index.aspx https://www.hamilton- city.org/240/Health- Department http://www.wicprograms.or g/ci/oh-hamilton https://www.bcesc.org/ https://ccswoh.org/ https://www.hamilton- city.org/240/Health- Department
and Addiction Recovery Services Butler County Educational Service Center Butler County Families and Children First Council Butler County Health Department Butler County WIC Butler County Education Service Center Catholic Charities of Southwest Ohio City of Hamilton Health Department Coalition for a Healthy, Safe and Drug-	Mental health services Educational and service resource for schools, government agencies, families, children, and the community Family services Child services Health department WIC Program Central educational and service resource Family services for children ages prenatal through high school Head Start Early childhood programs Family and Children First Council Family services Mental health services Refugee resettlement services Senior services Health department Community-based coalition	400 N. Erie Blvd, Ste A 400 N. Fair Avenue Hamilton OH 345 High Street, Suite 330 Hamilton OH 210 S. Second Street 400 N Erie Blvd A, Hamilton, OH 45011 7162 Reading Road, Cincinnati, OH 45202 345 High Street, Suite 330 Hamilton OH 2935 Hamilton-Mason, Hamilton	(513) 887-3710 (513) 887-3710 (513) 785-7000 (513) 896-7022 (513) 887-3710 (513) 241-7745 (513) 785-7000	https://www.bcesc.org/ https://www.butlerfcfc.org/i ndex.aspx https://www.hamilton- citv.org/240/Health- Department http://www.wicprograms.or g/ci/oh-hamilton https://www.bcesc.org/ https://ccswoh.org/ https://www.hamilton- city.org/240/Health- Department http://www.communitydeve lopmentprofessionals.com/
and Addiction Recovery Services Butler County Educational Service Center Butler County Families and Children First Council Butler County Health Department Butler County WIC Butler County Education Service Center Catholic Charities of Southwest Ohio City of Hamilton Health Department Coalition for a Healthy, Safe and Drug-	Mental health services Educational and service resource for schools, government agencies, families, children, and the community Family services Child services Health department WIC Program Central educational and service resource Family services for children ages prenatal through high school Head Start Early childhood programs Family and Children First Council Family services Mental health services Refugee resettlement services Senior services Health department Community-based coalition	400 N. Erie Blvd, Ste A 400 N. Fair Avenue Hamilton OH 345 High Street, Suite 330 Hamilton OH 210 S. Second Street 400 N Erie Blvd A, Hamilton, OH 45011 7162 Reading Road, Cincinnati, OH 45202 345 High Street, Suite 330 Hamilton OH 2935 Hamilton-Mason, Hamilton	(513) 887-3710 (513) 887-3710 (513) 785-7000 (513) 896-7022 (513) 887-3710 (513) 241-7745 (513) 785-7000	https://www.bcesc.org/ https://www.butlerfcfc.org/i ndex.aspx https://www.hamilton- city.org/240/Health- Department http://www.wicprograms.or g/ci/oh-hamilton https://www.bcesc.org/ https://ccswoh.org/ https://www.hamilton- city.org/240/Health- Department http://www.communitydeve

	_ _			
	Non-profit pharmacy in Hamilton			
	Reduced markup on prescriptions			
	Works with physicians to find the right			
	medication based on health and			https://www.community-
Community First Pharmacy	budget	Various	(513) 645-5447	first.org/pharmacy
	Addiction recovery services			
	Mental health services			
	Senior services			L
	Wellness services			https://www.community-
Community First Solutions	Child care services	230 Ludlow, Hamilton OH	(513) 785-4750	first.org/
	Faith-based community			https://www.firstbaptistha
First Baptist Church	Church	1501 Pyramid Hill Blvd	(513) 868-1412	milton.org/
l <u>_</u> . <u>_</u>	Faith-based community			
Hamilton West Baptist Church	Church	1050 NW Washington Blvd	(513) 868-2680	http://hwbaptist.org/
	Free and confidential outreach			
	program for African-American			
	pregnant women in Butler County			,, , , , , ,
	Program operated by the Butler			https://www.frnohio.org/res
	County Health Department			ources/listing/butler-county
l	Provides prenatal care and nutritional	301 S. Third Street, Hamilton,	(health-department-high-
High Hopes	information	OH	(513) 887-5249	hopes-program
	Federally Qualified Health Center; part			
The Health and Organistics Lives In	of HealthCare Connection	4404 01-#		h tto - // h lth
The Healthcare Connection Lincoln	Takes referrals for Butler County	1401 Steffan Avenue,	(540) 554 4400	https://www.healthcare-
Heights Health Center	residents	Cincinnati, OH 45215	(513) 554-4100	connection.org/
	Serving Hispanic population:			
	Academic, community, and spiritual enrichment programs			
	After-school program for children			
	Homework help Translation, referrals, and training			https://hamilton-living-
Living Waters Ministry	classes	510 S. 8th Street	(513) 904 0903	water-ministry.org/
Living Waters Wilhistry	Classes	510 S. otti Sileet	(513) 894-9892	https://www.trihealth.com/
				hospitals-and-
		110 W. Poplar Street, Oxford,		practices/mccullough-hyde
McCullough-Hyde Hospital	Hospital	OH	(513) 523-2111	memorial-hospital/
Wiccullough-Hyde Hospital	Tiospital	011	(513) 523-2111	https://www.mercy.com/loc
				ations/specialty-
				locations/gynecology-
				obgyn-womens-
	Prenatal care for low-income women at	3000 Mack Road, Suite 110		health/mercy-health-
Mercy Health - Fairfield OB Clinic	Mercy Health - Fairfield Hospital	Fairfield OH	(513) 603-8897	fairfield-ob-clinic
Werey Fleath Familia OB Clime	Wicrey Fleatti Familia Fleapitai	One Donham Plaza, Middletown	(313) 003 0031	https://www.cityofmiddleto
Middletown City Health Department	Health department	OH	(513) 425-1818	wn.org/271/Health
Wilderstown City Floakin Dopartinont	Faith-based community	011	(010) 120 1010	http://www.pilgrimmissiona
Pilgrim Baptist Church	Church	711 S. 4th Street	(513) 868-8046	ry.org/
I lighti Baptist Gharen	Non-profit, safety-net healthcare	210 S. Second Street Hamilton	(313) 000 0040	https://www.myprimaryheal
Primary Health Solutions	provider	OH	(513) 454-1111	thsolutions.org/
Timary ricatin Colutions	Faith-based community	6101 Princeton Glendale Road,	(010) 404 1111	trisolutions.org/
Princeton Pike Church of God	Church	Hamilton, OH 45011	(513) 867-1995	http://www.ppcog.com/
Threeton Tike Grafen of God	Housing assistance	Tidiniikon, Off 40011	(313) 307 1333	http://www.ppccg.com/
	Employment assistance			
SELE	Community and self empowerment	1790 S. Frie Highway, Ste A-C.	(513) 868-9300	http://selfhelps.org/
0.2.2.1	Community and con empowerment	1700 C. Elle Highway, Gle 71 C	(010) 000 0000	nttp://dointoipo.org/
	Faith-based community			
	General community services (clothing,			http://www.servecitychose
SERVE City	food pantry, housing assistance)	622 East Avenue	(513) 737-9701	n.org/
	Individual counseling, group therapy,			
	family sessions, lectures, and			
	discussion groups			
	Residential, intensive outpatient,			
	outpatient, and Discharge Recovery			
	Planning			
	Substance abuse treatment for			
	women, men, adolescents and their			http://sojournerrecovery.co
Sojourner Recovery Services	families	515 Dayton Street	(513) 868-7654	m/
COLUMN TO CONTRACT OF VICES	Developmental disability services	5.5 Bayton Gridet	(5.5) 555 1557	1
Transitional Living	Mental health services	2052 Hamilton Princeton Rd	(513) 863-6383	http://tliving.org/home/
- Thing	Women and children's services		-,	
	Domestic violence services			
	Legal assistancex			http://www.ywcahamilton.c
YWCA Hamilton	Economic stability services	244 Dayton Street Hamilton OH	(513) 856-9800	om/
1 TT O/T HUMINION	Economic stability services	L Dayton oneet Hamilton Off	10.07.000.0000	OTTI

Activation for College of Part Services Cleamont County Media Health and Seconery Services Services and mutation of Services Cleamont County Media Health and Seconery Services Services and mutation of Services Services and mutation of Services Phylogenic Activity Services and mutation of Services Phylogenic Activity Services and mutation of Services All Lie Park Services Services All Lie Park Services Services All Lie Park Services Services and Services All Lie Services Services and Services All Lie Services Servi		Cler	mont County		
Carroor Family Care Children's services Fines ways, missages therapy, and here ways are selected from the here ways and care exellected from the here ways and care exellected from the here ways and care ways and care ways and care ways and the here ways a	Resource Name		Address	Phone Number	Website
Information about cincere-related alters and bost of several process of the proce		cancer Children's services Free wigs, massage therapy, and healing touch therapy			
Child Focus Inc. Child Focus Inc. Child Focus					https://www.cancerfamilyc
Metal health Footes care Planet traine Plane	Cancer Family Care		Various	Various	are.org/
Clement County Community Services Complaint investigations Heptattic Can and If vitering Inspections Clement County Public Health Clement County Mental Health and Services Complaint investigations Heptattic Can and If vitering Inspections Clement County Public Health Clement County Mental Health and Services Complaint investigations Heptattic Can and If vitering Inspections Community development Clement County Mental Health and Services Community development Community d		Mental health			https://www.child
Dischelic (nicholic Emergency HEAP) Holicit is assessment Health (Partial Partial Pacific (Pacific (Pacific (Pacific))) Holicit (Pacific) (Pacific	Child Focus Inc.		Various	(513) 752-1555	
Birth and death cortilicates Bureau for Children with Medical Handicaps Compilation invasitations Mammograms and Pap tests Women, Intansi, and Children WILD Mammograms and Pap tests Women, Intansi, and Children WILD Mammograms and Pap tests Women, Intansi, and Children WILD Mammograms and Pap tests Women, Intansi, and Children WILD Mammograms and Pap tests Women, Intansi, and Children WILD Mammograms and Pap tests Women, Intansi, and Children WILD Mammograms and Pap tests Women, Intansi, and Children WILD Mammograms and Pap tests Women, Intansi, and Children WILD Mammograms and Pap tests Women, Intansi, and Children WILD Mammograms and Pap tests Women, Intansi, and Children WILD Mammograms and Pap tests Women, Intansi, and Children WILD Mammograms and Pap tests Women, Intansi, and Children WILD Mammograms and Pap tests Women, Intansi, and Children WILD Mammograms and Pap tests Women, Intansi, and Children WILD Mammograms and Pap tests Women, Intansi, and Children WILD Mammograms and Pap tests Women, Intansi, and Children WILD Mammograms and Pap tests Women Attached Wild And Comprehensive mental health and testions Services for adults and adolescents suffering from substance abuse with testing from substance abuse with testing from substance abuse Prevention, Internation Intended the Mammogram of testing from substance abuse Prevention, Internation Intended the Mammogram of testing from substance abuse Prevention, Internation Intended the Mammogram of testing from substance abuse Prevention, Internation Intended the Mammogram of testing from substance abuse Prevention, Internation Intended the Mammogram of testing from substance abuse care Promoting Health Services Pharmacy OBC9m services Pharmacy OBC9m services Pharmacy OBC9m services Content Recovery Carlot Women and Services Adult behavioral health services Carlot care and critical active from the Services Carlot Carlot Carlot Carlot Women and Services Carlot Carlot Carlot Women and Services Carlot Carlot Carlot Women and Services Carlot Carlot Carlot Women a		Diabetic clinic Emergency HEAP Health assessment Homeless shelter Pediatric medical & dental			
Bureau for Children with Medical Handicaps Complaint investigations (14 Handicaps Complaint investigations Hepatitis C and HIV resting Inspections Mammograms and Pap tests Mormunizations (14 Mormunity Mormu	Clermont County Community Services	Youth services		(513) 732-2277	http://www.cccsi.org/
Planning, funding, and evaluation of comprehensive mental health and recovery services of comprehensive mental health and recovery services (Community (development Family) and consumer education and information of control (provided to the provided information of the provided info		Bureau for Children with Medical Handicaps Complaint investigations Hepatitis C and HIV testing Inspections Immunizations	2275 Bauer Road #300,		
Clemont County Mental Health and recovery services Batavia, OH 45103 S28-7283 http://www.cmhrb.com/ recovery services Batavia, OH 45103 S28-7283 http://www.cmhrb.com/ family and consumer education and information SNAP education	Clermont County Public Health		Batavia, OH 45103	(513) 732-7499	https://ccphohio.org/
Community development Family and consumer education and information Information Information Information SNAP education Introducing Physical Activity Nutrition education Services in family medicine, internal medicine, and pediatrics, including: Behavioral health Dentity OB/Gyn services Pharmacy OB/Gyn services Pharmacy OB/Gyn services Substance abuse care 24-hour emergency care and critical care Adult behavioral health services Cancer care / oncology Cardiology Diabetes care and education Wound Care Center Women's Center education Wound C	Clermont County Mental Health and Recovery Board	comprehensive mental health and		(513) 528-7283	http://www.ccmhrb.com/
suffering from substance abuse Mental illness services Mental illness services Prevention, intervention, and treatment services Promoting Healthy Behaviors Introducing Physical Activity Promoting Healthy Behaviors Introducing Physical Activity Nutrition education Services in family medicine, internal medicine, and pediatrics, including: Behavioral health Dentistry OB/Gyn services Pharmacy OB/Gyn services Pharmacy OB/Gyn services Cincinnati Behavioral Health Services Cancer care / oncology Cardiology Diabetes care and education Wound Care Center Women's Ce	Clermont County Ohio State University Extension	Family and consumer education and information Food and nutrition education		(513) 732-7070	https://clermont.osu.edu/home
Promoting Healthy Behaviors Introducing Physical Activity Muttition education Wount in education (CAN) Reducing youth smoking Services in family medicine, internal medicine, and pediatrics, including: Behavioral health Dentistry OB/Gyn services Pharmacy Care management Family support Mental health Services LifePoint Solutions, division of Greater Cincinnati Behavioral Health Services Care care Adult behavioral health services Care care (and ducation Wound Care Center Women's Center Rehabilitation and therapy Primary and specialty care Lung specialties and pulmonary services Mercy Health - Clermont Hospital Mercy Health - Clermont Hospital Mercy Health - Clermont Food Pantry District Way Of Greater Cincinnati Eastern Area Promoting Healthy Behaviors Health Services (213) 732-8200 https://www.gcbhs.com/ Mercy Health - Clermont Hospital Promoting Healthy Behaviors (213) 732-8200 https://www.mercy.com/locations/hospitals/clincinnati/mercy-health-clermont-hospital Mercy Health - Clermont Hospital Prod Pantry Community resources Emergency financial assistance Flags and grave markers Assists veterans or dependents in filing for VA benefits Transportation to local VA Medicial Technology 127 Floration (213) 732-8200 https://clermontcountyvete	Clarmont Recovery Contar	suffering from substance abuse Mental illness services Prevention, intervention, and		(E42) 725 9400	health-services-clermont-
Coalition for Activity and Nutrition (CAN) Reducing youth smoking Services in family medicine, intermal medicine, and pediatrics, including: Behavioral health Dentistry OB/Gyn services Pharmacy Various Various Various Various Care management Family support Mental health Services Cancer care / oncology Cardiology Diabetes care and education Wound Care Center Women's Center Rehabilitation and therapy Primary and specialtry care Lung specialists and pulmonary services New Richmond Food Pantry Food Pantry Offices Flags and grave markers Assists veterans or dependents in filing for VA benefits Transportation to local VA Medical Reducting yeoth services (513) 732-7499 https://ccphohio.org/can/ http://healthsourceofohio.org/can/ http://healthsourceofohio.org/can/ http://healthsourceofohio.org/can/ http://www.gcbhs.com/ Various Various Various Various Various Various Various https://www.gcbhs.com/ https://www.gcbhs.com/ https://www.mercy.com/ocations/shospitals/cincinatia/ mercy-health-clermont-hospital https://www.mercy.com/locations/shospitals/cincinatia/ mercy-health-clermont-hospital https://www.uwgc.org/ https://www.uwgc.org/ http://www.uwgc.org/ http://www.uwgc.org/ http://www.uwgc.org/	Clermont Recovery Center	Promoting Healthy Behaviors Introducing Physical Activity		(313) 733-6100	recovery-certier/0403790-1
Services in family medicine, internal medicine, and pediatrics, including: Behavioral health Dentistry OB/Gyn services Pharmacy Various Natips://healthsourceofobio.org/ rg/ Care management Family support Mental health Services 24-hour emergency care and critical care Adult behavioral health services Cancer care / oncology Cardiology Diabetes care and education Wound Care Center Women's Center Rehabilitation and therapy Primary and specialty care Lung specialists and pulmonary services Various Various Natips://www.gcbhs.com/ https://www.gcbhs.com/ https://www.mercy.com/loc ations/hospitals/cincinati/ mercy-health-clermont- hospital New Richmond Food Pantry OH 45103 Community resources Emergency financial assistance Flags and grave markers Assist veterans or dependents in filing for VA benefits Transportation to local VA Medical To South Riverside Drive, https://clermontcountyvete	Coalition for Activity and Nutrition (CAN)			(513) 732-7499	https://ccphohio.org/can/
Care management Family support Mental health Substance abuse care Adult behavioral Health Services Cancer care / oncology Cardiology Diabetes care and education Wound Care Center Rehabilitation and therapy Primary and speciality care Lung specialists and pulmonary services Ung		Services in family medicine, internal medicine, and pediatrics, including: Behavioral health Dentistry OB/Gyn services			http://healthsourceofohio.o
Cincinnati Behavioral Health Services 24-hour emergency care and critical care Adult behavioral health services Cancer care / oncology Cardiology Diabetes care and education Wound Care Center Women's Center Rehabilitation and therapy Primary and specialty care Lung specialists and pulmonary services Mercy Health - Clermont Hospital New Richmond Food Pantry New Richmond Food Pantry Primary Assists veterans or dependents in filing for VA benefits Transportation to local VA Medical Authorizer and critical care Adult behavioral health services Cancer care / oncology Cardiology Diabetes care and education Wound Care Center Women's Center Wom		Care management Family support	7466	vanous	
24-hour emergency care and critical care Adult behavioral health services Cancer care / oncology Cardiology Diabetes care and education Wound Care Center Women's Center Rehabilitation and therapy Primary and specialty care Lung specialists and pulmonary services OH 45103 (513) 732-8200 https://www.mercy.com/loc ations/hospitals/cincinnati/ mercy-health-clermont- hospital New Richmond Food Pantry United Way Of Greater Cincinnati Eastern Area Zemergency financial assistance Flags and grave markers Assists veterans or dependents in filing for VA benefits Transportation to local VA Medical Zet-hour emergency care and critical care Adult behavioral health services Cancer care / oncology Cardiology Diabetes care and education Whospital Drive, Batavia, OH 45103 (513) 732-8200 https://www.uwgc.org/ newrichmond.org http://www.uwgc.org/ https://clermontcountyvete	· ·		Various	Various	https://www.achhs.com/
Mercy Health - Clermont Hospital services OH 45103 (513) 732-8200 hospital New Richmond Food Pantry Food Pantry DH 45157 (513) 553-3800 newrichmond.org	Omounian Denaviolar realiti Services	24-hour emergency care and critical care Adult behavioral health services Cancer care / oncology Cardiology Diabetes care and education Wound Care Center Women's Center Rehabilitation and therapy Primary and specialty care		VEROUS	https://www.mercy.com/loc ations/hospitals/cincinnati/
New Richmond Food Pantry Food Pantry Food Pantry Food Pantry Ditted Way Of Greater Cincinnati Eastern Area Community resources Emergency financial assistance Flags and grave markers Assists veterans or dependents in filing for VA benefits Transportation to local VA Medical Tool Willow St, New Richmond, (513) 553-3800 newrichmond.org (513) 553-3800 http://www.uwgc.org/ (513) 536-3000 http://www.uwgc.org/	Mercy Health - Clermont Hospital			(513) 732-8200	
Eastern Area Community resources Emergency financial assistance Flags and grave markers Assists veterans or dependents in filing for VA benefits Transportation to local VA Medical 76 South Riverside Drive, (513) 536-3000 http://www.uwgc.org/	New Richmond Food Pantry		102 Willow St, New Richmond, OH 45157		
Emergency financial assistance Flags and grave markers Assists veterans or dependents in filing for VA benefits Transportation to local VA Medical 76 South Riverside Drive, https://clermontcountyvete	•	Community resources		(513) 536 3000	http://www
	Lastelli Altea	Emergency financial assistance Flags and grave markers Assists veterans or dependents in filling for VA benefits		<u>((a) a) aaa-auuu</u>	
VELETALS DELVILE FORMULESCOT 1. FURTHER 1. DATAMA CHE 45.013 1. 151.31/37-755 1. Trong com/	Veterans' Service Commission	Transportation to local VA Medical Center	76 South Riverside Drive, Batavia, OH 45103	(513) 732-7363	https://clermontcountyvete rans.com/

	Da	rke County		
Resource Name	Description	Address	Phone Number	Website
	Substance abuse resource Community-based coalition			
	Community education			
	Health education	209 East Fourth St., Greenville,		
Coalition For A Healthy Darke County	Senior services	OH 45331	(937) 548-2102	coalitiondarkecounty.com
Resource Name	Description Harr	nilton County Address	Phone Number	Website
resource rearre	Boschphon	7591 Tylers Place Blvd, West	T Hono Humbon	VVODORO
		Chester, OH 45069		
		4325 Red Bank Rd., Cincinnati, OH 45227		
	PT, OT, Speech Therapy	2039 Anderson Ferry Rd.,	(513) 271-2419	http://www.abcpediatricthe
ABC Pediatric Therapy Speech	Developmental therapy	Cincinnati, OH 45238	(513) 922-5437	rapy.com/
	Assessment			
	Family, group, and individual counseling			
	Intervention, prevention, and			
l	treatment services	2828 Vernon Place, Cincinnati,		https://addictionservicesco
Addiction Services Council	Specialized services for Latinos Access/linkage to care	OH 45219	(513) 281-7880	uncil.org/about-us/
	Resource list			
	Community education	2808 Reading Rd, Cincinnati,		
American Cancer Society	Caregiver resources	OH 45206	(513) 618-5585	https://www.cancer.org/
				https://www.lung.org/local- content/ content-
	Smoking cessation			items/about-us/local-
l	Advocacy	4050 Executive Park Dr #402,	(=,,), =======	associations-office/Ohio-
American Lung Society	Community education	Cincinnati, OH 45241	(513) 985-3990	Cincinnati.html
	Disaster response Education			
American Red Cross	Emergency service	Various	Various	https://www.redcross.org
		7050 5: 141 5 1 4 1		,
Anderson Township	Government services Senior Center	7850 Five Mile Road, Anderson Township, Ohio 45230	(513) 688-8400	https://www.andersontown ship.org/
Anderson rewising	Homeless Shelter	Township, One 40200	(010) 000 0400	311p.01g/
	Mental health services			
	Housing assistance			
	Emergency shelter Nonprofit organization	1836 Fairmount Avenue,		http://bethanyhouseservic
Bethany House/Homeless Coalition	United Way	Cincinnati, OH 45214	(513) 921-1131	es.org/
				https://www.trihealth.com/
	General medical/surgical acute care	10500 Montgomery Road,		hospitals-and- practices/bethesda-north-
Bethesda North, TriHealth	hospital	Cincinnati, OH 45242	(513) 865-1111	hospital/
	Utilities assistance		(
	Head Start			
	Family Support - Utilities, Taxes, Emergency Services			
	Food panty	1740 Langdon Farm Road,		
CAA - Community Action Agency	Small business assistance	Cincinnati, Ohio 45237	(513) 569-1840	http://www.cincy-caa.org/
	Activities for children affected by cancer			
	Children's services			
	Free wigs, massage therapy, and			
	healing touch therapy			
	Individual and family counseling Information about cancer-related			https://www.cancerfamilyc
Cancer Family Care	illness and loss	Various	Various	are.org/
•	Cancer treatment services for low	4129 Georgia Avenue		http://www.cancerjusticene
Cancer Justice Network	income individuals	Cincinnati, OH 45223	(513) 919-2538	twork.org/
1	Family services Mental health services			
	Refugee resettlement services	7162 Reading Road, Cincinnati,		
Catholic Charities of Southwest Ohio	Senior services	OH 45202	(513) 241-7745	https://ccswoh.org/
1	Advocacy Education			
	Community outreach to combat			
1	obesity and promote wellness	3120 Burnet Avenue, Suite 201		https://closingthehealthga
1		Cincinnati, OH 45229	(513) 585-9874	p.org/
Center for Closing the Health Gap	Annual Health Expo event	Ciriciiiiati, OTT 43229		
Center for Closing the Health Gap	Free screenings in community	Circiniati, OTT 43229		
Center for Closing the Health Gap		Cincillian, OTT 43223		
Center for Closing the Health Gap	Free screenings in community Nutrition resource Community-based coalition Health education	3120 Burnet Avenue, Suite 201		https://closingthehealthga
	Free screenings in community Nutrition resource Community-based coalition		(513) 585-9874	https://closingthehealthga p.org/
Center for Closing the Health Gap	Free screenings in community Nutrition resource Community-based coalition Health education	3120 Burnet Avenue, Suite 201	(513) 585-9874	
Center for Closing the Health Gap	Free screenings in community Nutrition resource Community-based coalition Health education Community education	3120 Burnet Avenue, Suite 201 Cincinnati, OH 45229	(513) 585-9874 (513) 585-2000	

		T	T	
	Employment services for people with			
	low vision or blindness, including:			
	Access technology services			
	Counseling			
	Information services	2045 Gilbert Avenue, Cincinnati,		
Cincinnati Association for the Blind	Social services	OH 45202	(513) 221-8558	https://cincyblind.org
	Trans clinic			
	Youth nutrition Nutrition education			
	Pediatrics			https://www.cincinnatichild
	Doctors	3333 Burnet Avenue,		rens.org/patients/visit/direc
Children's Hospital	Hospital	Cincinnati, Ohio 45229-3026	(513) 636-4200	tions/locations/fairfield
·	Ex-offenders/Fresh Start	·		
	Head Start/HEAP utility assistance			
	Housing support			
	Supportive services			
Oir-sir-still-stil	Tax preparation assistance	4740 Landan Fama Baad		
Cincinnati-Hamilton County Community	Workforce development	1740 Langdon Farm Road,	(543) 500 4840	http://www.sin.ou.on.on
Action Agency	Youth construction training	Cincinnati, Ohio 45237	(513) 569-1840	http://www.cincy-caa.org
	Center for Reproductive Health &			
	Wellness			
	Braxton F. Cann Memorial Medical			
	Center			
	Crest Smile Shoppe			
	Elm Street Health Center			
	Millvale at Hopple Street Health Center			
	Northside Health Center	3101 Burnet Avenue,		https://www.cincinnati-
Cincinnati Health Department	Price Hill Health Center	Cincinnati, OH 45219	(513) 357-7200	oh.gov/health/
	Financial assistance to control lead			
Cincinnati Health Department -	hazards	3101 Burnet Avenue,	(542) 257 7200	https://www.cincinnati-
Childhood lead prevention	Paint chip testing Union and labor justice	Cincinnati, OH 45219 215 East 14th Street,	(513) 357-7200	oh.gov/health/
Cincinnati Interfaith Workers	Workers' rights	Cincinnati, OH 45202	(513) 621-5991	http://www.cworkers.org/
Cincinnati Metropolitan Housing	Provides affordable rental housing for	1627 Western Avenue,	(313) 621-3991	Tittp://www.cworkers.org/
Authority (CMHA)	low income people and vouchers	Cincinnati, OH	(513) 721-4580	https://cintimha.com
,	Recreation center	,		.,
	Community education			
	Fitness center	805 Central Ave #800,		https://www.cincinnati-
Cincinnati Recreational Center	Senior services	Cincinnati, OH 45202	(513) 352-4000	oh.gov/recreation/
	Employment assistance			
	Financial counseling	700 W 1 00 1 51 0		
Oir ring of Warden	Educational services	708 Walnut Street, Floor 2	(540) 744 0075	hada a dhain air a adin a ala a and
Cincinnati Works	Transportation services Youth Services	Cincinnati, OH 45202	(513) 744.9675	https://cincinnatiworks.org/
	Mentoring			
	College and career assistance			
	School-community partnerships			
	Community-based coalition	301 Oak Street, Cincinnati OH		
Cincinnati Youth Collaborative	Employment assistance	45219	(513) 363-5200	https://www.cycyouth.org/
City of Cincinnati Citizen's Complaint				https://cagismaps.hamilto
Line	Access to public services		(513) 591-6000	n-oh.org/csr/cincinnati
				https://www.cincinnati-
				oh.gov/health/city-of-
				cincinnati-primary-care/
				https://www.cincinnati-
				oh.gov/health/cincinnati-
	Multiple locations for:		For a list of all health	health-department-
City of Cincinnati Primary Care Health	Community-based health centers		centers, call	divisions1/school-
Centers	School-based health centers		(513) 357-7320	adolescent-health/
	Job training programs			
	Employment assistance			
	Housing services			
	Education assistance			
	Car help	000 B-11 0: 0: : : : : : : : : : : : : : : : :		
Cital int	Child care	800 Bank St, Cincinnati, OH	(540) 257 2000	latte or //oits disclared
CityLink	Legal rights	45214	(513) 357-2000	https://citylinkcenter.org/
	Advocacy Caregiver support			
	Programs and services for older adults			
	and people with disabilities			
	Wellness programming, information	175 TriCounty Parkway,		https://www.help4seniors.o
Council on Aging	and resource center	Cincinnati, OH	(513) 721-4580	rg
	Mother and newborn wellness	·		
	Smoking cessation			
	Substance abuse prevention			
	Pregnancy support services			
	Pregnancy resources			"
One die Oin sin e di	Grief support	3333 Burnet Ave, MLC 7009	(540) 000 4000	https://www.cradlecincinna
Cradle Cincinnati	Prenatal care	Cincinnati, OH 45229	(513) 803-4822	ti.org/

				,
	On this control of the control of th			
	Coalition of community organizations			
	to prevent chronic diseases in 6			
	Cincinnati neighborhoods: English			
	Woods, Evanston, North Fairmount,			,,
	South Fairmount, Spring Grove			https://www.cincinnati-
	Village, and Winton Hills by focusing			oh.gov/health/cincinnati-
	on policy, systems, and environmental			health-department-
	changes in the areas of Active Living,	Department		divisions1/environmental-
	Healthy Eating, and Tobacco Free	3101 Burnet Avenue		health/health-promotion-
Creating Healthy Communities Coalition	housing and parks.	Cincinnati, OH 45229	(513) 357-7439	worksite-wellness/
	Federally Qualified Health Center		OTR: (513) 381-2247	h.u
0	offering primary care for all agesat		West: (513) 922-4271	http://www.crossroadhc.or
Crossroad Health Center	multiple locations		Harrison: (513) 367-5888	<u>g/</u>
	Alcohol and drug assessment and			
	treatment			
	Bilingual staff			
	Licensed daycare			
	Medication assisted treatment			
	programs			
	Mental health counseling and	311 Martin Luther King Drive		http://www.thecrossroadsc
Crossroads Center	treatment	East Cincinnati, OH 45219	(513) 475-5313	enter.com/
	Parent advocacy			
	Prenatal care	Cincinnati Children's Hospital		
	Community resources	Medical Center, 3333 Burnet		
	Family care	Avenue, MLC 3005, Cincinnati,		https://www.everychildsucc
Every Child Succeeds	Postpartum services	OH 45229-3039	(513) 636-2830	eeds.org/
	1	7162 Reading Road, Cincinnati,		
Family Nurturing Center	Child abuse treatment services	OH 45202	(513) 381-1555	http://familynurture.org
	Faith-based community		(0.10) 001 1000	l l
	Community education			
	Churches			
	Free health screenings			http://www.familyhealthday
First Ladies Family Health	Immunizations	Various	(513) 352-3250	.org/
not zaaroo i armiy i roami	Senior housing	Tanoas	(0.0) 002 0200	1.5. q.
First Suburbs Consortium of Southwest	Substance abuse prevention	138 E. Court St, Cincinnati,		http://www.firstsuburbsswo
Ohio	Advocacy	Ohio 45202	(513) 946-4459	hio.org/home/
	Food distribution		(6.10) 6.10	
	Clothing assistance			
	Financial assistance			
Freestore Foodbank (emergency food	Cincinnati Cooks! and Kids Café	112 E Liberty St, Cincinnati, OH		https://freestorefoodbank.o
and services provider)	Social services	45202	(513) 482-4500	ra/
	Free primary & specialty care		(0.10)	
	Dental services			
	Doctors			
	Counseling			https://www.trihealth.com/
	Mammograms			hospitals-and-
	Nutrition education	3727 St Lawrence Ave,		practices/good-samaritan-
Good Samaritan Free Clinic	Diabetes prevention & education	Cincinnati, OH 45205	(513) 246-6888	free-health-center/
	·	,		
	Disease prevention			
	Health promotion and education			
	Birth/death certificates			
	Nursing			
	Emergency preparedness and			
	response			
Hamilton County Public Health	Epidemiology and assessment	250 William Howard Taft,		https://www.hamiltoncount
Department	Permitting, licensing and inspections	Cincinnati, OH 45219	(513) 946-7800	yhealth.org
	Weekly free classes			i e
	Weekly free classes Community center			
		106 North Second Street		https://www.hamiltonparks
Hamilton County Parks	Community center	106 North Second Street Hamilton, OH 45011	(513) 785-7055	https://www.hamiltonparks .net/
Hamilton County Parks	Community center Fitness center		(513) 785-7055	1
Hamilton County Parks	Community center Fitness center Parks and park district		(513) 785-7055	1
Hamilton County Parks	Community center Fitness center Parks and park district Food pantry		(513) 785-7055	
Hamilton County Parks	Community center Fitness center Parks and park district Food pantry Clothing		(513) 785-7055	1
Hamilton County Parks	Community center Fitness center Parks and park district Food pantry Clothing Health clinic		(513) 785-7055	1
Hamilton County Parks	Community center Fitness center Parks and park district Food pantry Clothing Health clinic Emergency financial assistance		<u>(513)</u> 785-7055	1
Hamilton County Parks Healing Center	Community center Fitness center Parks and park district Food pantry Clothing Health clinic Emergency financial assistance Financial programs	Hamilton, OH 45011	(513) 785-7055 (513) 346-4080	.net/
•	Community center Fitness center Parks and park district Food pantry Clothing Health clinic Emergency financial assistance Financial programs Employment assistance services	Hamilton, OH 45011 11345 Century Cir W,		.net/ https://www.healingcenterc
•	Community center Fitness center Parks and park district Food pantry Clothing Health clinic Emergency financial assistance Financial programs Employment assistance services	Hamilton, OH 45011 11345 Century Cir W,		.net/ https://www.healingcenterc
•	Community center Fitness center Parks and park district Food pantry Clothing Health clinic Emergency financial assistance Financial programs Employment assistance services GED	Hamilton, OH 45011 11345 Century Cir W,		.net/ https://www.healingcenterc
•	Community center Fitness center Parks and park district Food pantry Clothing Health clinic Emergency financial assistance Financial programs Employment assistance services GED Operates three primary care centers:	Hamilton, OH 45011 11345 Century Cir W,		.net/ https://www.healingcenterc
•	Community center Fitness center Parks and park district Food pantry Clothing Health clinic Emergency financial assistance Financial programs Employment assistance services GED Operates three primary care centers: Lincoln Heights Health Center Mt. Healthy Family Practice	Hamilton, OH 45011 11345 Century Cir W,		.net/ https://www.healingcenterc
•	Community center Fitness center Parks and park district Food pantry Clothing Health clinic Emergency financial assistance Financial programs Employment assistance services GED Operates three primary care centers: Lincoln Heights Health Center Mt. Healthy Family Practice Forest Park Health Center	Hamilton, OH 45011 11345 Century Cir W,		.net/ https://www.healingcenterc
•	Community center Fitness center Parks and park district Food pantry Clothing Health clinic Emergency financial assistance Financial programs Employment assistance services GED Operates three primary care centers: Lincoln Heights Health Center Mt. Healthy Family Practice Forest Park Health Center (pediatrics)	Hamilton, OH 45011 11345 Century Cir W,		https://www.healingcentercincinnati.org/
•	Community center Fitness center Parks and park district Food pantry Clothing Health clinic Emergency financial assistance Financial programs Employment assistance services GED Operates three primary care centers: Lincoln Heights Health Center Mt. Healthy Family Practice Forest Park Health Center	Hamilton, OH 45011 11345 Century Cir W,		.net/ https://www.healingcenterc
Healing Center	Community center Fitness center Parks and park district Food pantry Clothing Health clinic Emergency financial assistance Financial programs Employment assistance services GED Operates three primary care centers: Lincoln Heights Health Center Mt. Healthy Family Practice Forest Park Health Center (pediatrics) Provides primary care for four	Hamilton, OH 45011 11345 Century Cir W, Cincinnati, OH 45246	(513) 346-4080	.net/ https://www.healingcentercincinnati.org/

		0 51 0 4 55		
Higher Education Montoring Initiative	Post-secondary education programs	Commons Edge South, 55 West Daniels Street, Cincinnati,		https://www.uc.edu/cechp
Higher Education Mentoring Initiative (HEMI)	for foster youth	OH 45221	(513) 556-3670	ass/hemi.html
(1121411)	Non-profit	011 10221	(010) 000 0010	acc/norm.mam
	Community services			
	Community	3805 Edwards Road Cincinnati		https://www.interactforheal
Interact for Change	Health and wellness	OH 45209	513) 458-6680	th.org/
	Advocacy, access, grassroots			
	Reducing tobacco use			
	Addressing the opioid epidemic			
	Ensuring children have access to health care through school-based			
	health centers.			
	Substance abuse resource	3805 Edwards Road, Suite 500,		https://www.interactforheal
Interact For Health	Community education	Cincinnati, OH 45209-1948	(513) 458-6600	th.org/
interact For Ficality	Child and adult protection	Ontoninali, OTT 40203 1340	(010) 400 0000	un.org/
	Child care			
	Child support enforcement			
	Workforce development			
	Emergency financial assistance			
	Food assistance	222 East Central Parkway		
Job and Family Services	Medical assistance	Cincinnati, Oh 45202	(513) 946-1000	https://www.hcjfs.org/
	Health care services - clinic (minimal			
	primary care/urgent care)			
	Primary care			1 // P
Kanana Oliaina	Doctors	Mariana	Madaya	https://www.thelittleclinic.c
Kroger Clinics	Store offering vaccinations Developmental disabilities services	Various	Various	om/
	Housing assistance			
	Supported employment	3603 Victory Parkway		
LADD	Community connections	Cincinnati, OH 45229	(513) 861-5233	http://www.laddinc.org/
	LGBTQ Housing	ontoninati, or i tozzo	(0.0) 001 0200	map i// www.inacam.ro.ro.rg/
	Housing services			https://www.lys.org/service
Lighthouse Youth Services	Homelessness support	401 E. McMillan, Cincinnati, OH	(800) 474-4129	s/homeless-and-runaway-
Safe & Supported	Mental health services	45206		youth/safe-and-supported/
	Application assistance for medical and			
	disability benefits			
	Assessment, support and connections			
	for those in need of mental health			
	services			
Mantal I lastit Assess Daint division of	Housing assessments	244 Albert Cabin May		http://www.magntollh.agith.ag
Mental Health Access Point, division of Central Clinic	Mental health assessments Transitional case management	311 Albert Sabin Way, Cincinnati, OH 45229	(513) 558-8888	http://www.mentalhealthac cesspoint.org
Central Clinic	Parks and park districts	Circiniali, OH 45229	(313) 330-0000	cesspoint.org
	Paddleboats, bikes, fishing, trails,			https://www.greatparks.org
	walking, kids activities	9001 Mt. Hope Road, Crosby		/parks/miami-whitewater-
Miami Whitewater Park	Fitness	Township, OH 45030	(513) 367-9632	forest
	Health care services	,, -	(
	Primary care			
	i ililialy cale			https://www.cincinnati-
	Community health center	3917 Spring Grove Ave,		https://www.cincinnati- oh.gov/health/city-of-
Northside Health Center	Community health center Doctors	3917 Spring Grove Ave, Cincinnati, OH 45223	(513) 357-7600	
Northside Health Center	Community health center Doctors Blood pressure screening		(513) 357-7600	oh.gov/health/city-of-
Northside Health Center	Community health center Doctors Blood pressure screening Bureau for Children with Medical		(513) 357-7600	oh.gov/health/city-of-
Northside Health Center	Community health center Doctors Blood pressure screening Bureau for Children with Medical Handicaps		(513) 357-7600	oh.gov/health/city-of-
Northside Health Center	Community health center Doctors Blood pressure screening Bureau for Children with Medical Handicaps Car seat checks		(513) 357-7600	oh.gov/health/city-of-
Northside Health Center	Community health center Doctors Blood pressure screening Bureau for Children with Medical Handicaps Car seat checks Health education		(513) 357-7600	oh.gov/health/city-of-
Northside Health Center	Community health center Doctors Blood pressure screening Bureau for Children with Medical Handicaps Car seat checks Health education Help Me Grow		(513) 357-7600	oh.gov/health/city-of-
Northside Health Center	Community health center Doctors Blood pressure screening Bureau for Children with Medical Handicaps Car seat checks Health education Help Me Grow Home health visits		(513) 357-7600	oh.gov/health/city-of-
Northside Health Center	Community health center Doctors Blood pressure screening Bureau for Children with Medical Handicaps Car seat checks Health education Help Me Grow Home health visits Immunizations		(513) 357-7600	oh.gov/health/city-of-
Northside Health Center	Community health center Doctors Blood pressure screening Bureau for Children with Medical Handicaps Car seat checks Health education Help Me Grow Home health visits Immunizations Nursing services for youth, elderly,	Cincinnati, OH 45223	(513) 357-7600	oh.qov/health/city-of- cincinnati-primary-care/
	Community health center Doctors Blood pressure screening Bureau for Children with Medical Handicaps Car seat checks Health education Help Me Grow Home health visits Immunizations Nursing services for youth, elderly, and pregnant women	Cincinnati, OH 45223 2059 Sherman Ave, Cincinnati,		oh.qov/health/city-of- cincinnati-primary-care/
Northside Health Center Norwood Health Department	Community health center Doctors Blood pressure screening Bureau for Children with Medical Handicaps Car seat checks Health education Help Me Grow Home health visits Immunizations Nursing services for youth, elderly,	Cincinnati, OH 45223	(513) 357-7600 (513) 458-4600	oh.qov/health/city-of- cincinnati-primary-care/
	Community health center Doctors Blood pressure screening Bureau for Children with Medical Handicaps Car seat checks Health education Help Me Grow Home health visits Immunizations Nursing services for youth, elderly, and pregnant women	Cincinnati, OH 45223 2059 Sherman Ave, Cincinnati, OH 45212		oh.qov/health/city-of- cincinnati-primary-care/
Norwood Health Department	Community health center Doctors Blood pressure screening Bureau for Children with Medical Handicaps Car seat checks Health education Help Me Grow Home health visits Immunizations Nursing services for youth, elderly, and pregnant women Tuberculosis testing	Cincinnati, OH 45223 2059 Sherman Ave, Cincinnati, OH 45212 1810 Courtland Ave, Cincinnati,	(513) 458-4600	oh.qov/health/city-of- cincinnati-primary-care/ http://www.norwoodhealth.org
Norwood Health Department	Community health center Doctors Blood pressure screening Bureau for Children with Medical Handicaps Car seat checks Health education Help Me Grow Home health visits Immunizations Nursing services for youth, elderly, and pregnant women Tuberculosis testing Senior center Food panty Food bank	Cincinnati, OH 45223 2059 Sherman Ave, Cincinnati, OH 45212 1810 Courtland Ave, Cincinnati, OH 45212 Ohio Association of Foodbanks,	(513) 458-4600	oh.gov/health/city-of- cincinnati-primary-care/ http://www.norwoodhealth.org NA
Norwood Health Department Norwood Senior Center	Community health center Doctors Blood pressure screening Bureau for Children with Medical Handicaps Car seat checks Health education Help Me Grow Home health visits Immunizations Nursing services for youth, elderly, and pregnant women Tuberculosis testing Senior center Food panty Food bank Resource list	Cincinnati, OH 45223 2059 Sherman Ave, Cincinnati, OH 45212 1810 Courtland Ave, Cincinnati, OH 45212 Ohio Association of Foodbanks, 101 East Town St. Ste. 540,	(513) 458-4600 (513) 458-4635	oh.qov/health/city-of-cincinnati-primary-care/ http://www.norwoodhealth.org NA http://www.ohiobenefits.or
Norwood Health Department	Community health center Doctors Blood pressure screening Bureau for Children with Medical Handicaps Car seat checks Health education Help Me Grow Home health visits Immunizations Nursing services for youth, elderly, and pregnant women Tuberculosis testing Senior center Food panty Food bank Resource list Services assitance	Cincinnati, OH 45223 2059 Sherman Ave, Cincinnati, OH 45212 1810 Courtland Ave, Cincinnati, OH 45212 Ohio Association of Foodbanks,	(513) 458-4600	oh.gov/health/city-of- cincinnati-primary-care/ http://www.norwoodhealth.org NA
Norwood Health Department Norwood Senior Center	Community health center Doctors Blood pressure screening Bureau for Children with Medical Handicaps Car seat checks Health education Help Me Grow Home health visits Immunizations Nursing services for youth, elderly, and pregnant women Tuberculosis testing Senior center Food panty Food bank Resource list Services assitance Home repairs for low-income, elderly,	Cincinnati, OH 45223 2059 Sherman Ave, Cincinnati, OH 45212 1810 Courtland Ave, Cincinnati, OH 45212 Ohio Association of Foodbanks, 101 East Town St. Ste. 540,	(513) 458-4600 (513) 458-4635	oh.qov/health/city-of-cincinnati-primary-care/ http://www.norwoodhealth.org NA http://www.ohiobenefits.or
Norwood Health Department Norwood Senior Center	Community health center Doctors Blood pressure screening Bureau for Children with Medical Handicaps Car seat checks Health education Help Me Grow Home health visits Immunizations Nursing services for youth, elderly, and pregnant women Tuberculosis testing Senior center Food panty Food bank Resource list Services assistance Home repairs for low-income, elderly, and disabled homeowners	Cincinnati, OH 45223 2059 Sherman Ave, Cincinnati, OH 45212 1810 Courtland Ave, Cincinnati, OH 45212 Ohio Association of Foodbanks, 101 East Town St. Ste. 540,	(513) 458-4600 (513) 458-4635	oh.qov/health/city-of-cincinnati-primary-care/ http://www.norwoodhealth.org NA http://www.ohiobenefits.or
Norwood Health Department Norwood Senior Center	Community health center Doctors Blood pressure screening Bureau for Children with Medical Handicaps Car seat checks Health education Help Me Grow Home health visits Immunizations Nursing services for youth, elderly, and pregnant women Tuberculosis testing Senior center Food panty Food bank Resource list Services assitance Home repairs for low-income, elderly, and disabled homeowners Home maintenance	Cincinnati, OH 45223 2059 Sherman Ave, Cincinnati, OH 45212 1810 Courtland Ave, Cincinnati, OH 45212 Ohio Association of Foodbanks, 101 East Town St. Ste. 540,	(513) 458-4600 (513) 458-4635	oh.qov/health/city-of-cincinnati-primary-care/ http://www.norwoodhealth.org NA http://www.ohiobenefits.or
Norwood Health Department Norwood Senior Center	Community health center Doctors Blood pressure screening Bureau for Children with Medical Handicaps Car seat checks Health education Help Me Grow Home health visits Immunizations Nursing services for youth, elderly, and pregnant women Tuberculosis testing Senior center Food panty Food bank Resource list Services assitance Home repairs for low-income, elderly, and disabled homeowners Home maintenance Mobility modification	Cincinnati, OH 45223 2059 Sherman Ave, Cincinnati, OH 45212 1810 Courtland Ave, Cincinnati, OH 45212 Ohio Association of Foodbanks, 101 East Town St. Ste. 540, Columbus, Ohio 43215	(513) 458-4600 (513) 458-4635	oh.qov/health/city-of-cincinnati-primary-care/ http://www.norwoodhealth.org NA http://www.ohiobenefits.or
Norwood Health Department Norwood Senior Center Ohio Benefit Bank	Community health center Doctors Blood pressure screening Bureau for Children with Medical Handicaps Car seat checks Health education Help Me Grow Home health visits Immunizations Nursing services for youth, elderly, and pregnant women Tuberculosis testing Senior center Food panty Food bank Resource list Services assitance Home repairs for low-income, elderly, and disabled homeowners Home maintenance Mobility modification Weatherization	Cincinnati, OH 45223 2059 Sherman Ave, Cincinnati, OH 45212 1810 Courtland Ave, Cincinnati, OH 45212 Ohio Association of Foodbanks, 101 East Town St. Ste. 540, Columbus, Ohio 43215 4612 Paddock Road, Cincinnati,	(513) 458-4600 (513) 458-4635 (800) 648-1176	oh.qov/health/city-of-cincinnati-primary-care/ http://www.norwoodhealth.org NA http://www.ohiobenefits.org/
Norwood Health Department Norwood Senior Center	Community health center Doctors Blood pressure screening Bureau for Children with Medical Handicaps Car seat checks Health education Help Me Grow Home health visits Immunizations Nursing services for youth, elderly, and pregnant women Tuberculosis testing Senior center Food panty Food bank Resource list Services assitance Home repairs for low-income, elderly, and disabled homeowners Home maintenance Mobility modification Weatherization Work/Life quality and flexibility	Cincinnati, OH 45223 2059 Sherman Ave, Cincinnati, OH 45212 1810 Courtland Ave, Cincinnati, OH 45212 Ohio Association of Foodbanks, 101 East Town St. Ste. 540, Columbus, Ohio 43215	(513) 458-4600 (513) 458-4635	oh.qov/health/city-of-cincinnati-primary-care/ http://www.norwoodhealth.org NA http://www.ohiobenefits.or
Norwood Health Department Norwood Senior Center Ohio Benefit Bank	Community health center Doctors Blood pressure screening Bureau for Children with Medical Handicaps Car seat checks Health education Help Me Grow Home health visits Immunizations Nursing services for youth, elderly, and pregnant women Tuberculosis testing Senior center Food panty Food bank Resource list Services assistance Home repairs for low-income, elderly, and disabled homeowners Home maintenance Mobility modification Weatherization Work/Life quality and flexibility STI testing	Cincinnati, OH 45223 2059 Sherman Ave, Cincinnati, OH 45212 1810 Courtland Ave, Cincinnati, OH 45212 Ohio Association of Foodbanks, 101 East Town St. Ste. 540, Columbus, Ohio 43215 4612 Paddock Road, Cincinnati,	(513) 458-4600 (513) 458-4635 (800) 648-1176	oh.qov/health/city-of-cincinnati-primary-care/ http://www.norwoodhealth.org NA http://www.ohiobenefits.org/
Norwood Health Department Norwood Senior Center Ohio Benefit Bank	Community health center Doctors Blood pressure screening Bureau for Children with Medical Handicaps Car seat checks Health education Help Me Grow Home health visits Immunizations Nursing services for youth, elderly, and pregnant women Tuberculosis testing Senior center Food panty Food bank Resource list Services assitance Home repairs for low-income, elderly, and disabled homeowners Home maintenance Mobility modification Weatherization Work/Life quality and flexibility STI testing Pregnancy Testing	Cincinnati, OH 45223 2059 Sherman Ave, Cincinnati, OH 45212 1810 Courtland Ave, Cincinnati, OH 45212 Ohio Association of Foodbanks, 101 East Town St. Ste. 540, Columbus, Ohio 43215 4612 Paddock Road, Cincinnati, OH 45229	(513) 458-4600 (513) 458-4635 (800) 648-1176	oh.gov/health/city-of- cincinnati-primary-care/ http://www.norwoodhealth. org NA http://www.ohiobenefits.or g/ www.pwchomerepairs.org
Norwood Health Department Norwood Senior Center Ohio Benefit Bank	Community health center Doctors Blood pressure screening Bureau for Children with Medical Handicaps Car seat checks Health education Help Me Grow Home health visits Immunizations Nursing services for youth, elderly, and pregnant women Tuberculosis testing Senior center Food panty Food bank Resource list Services assistance Home repairs for low-income, elderly, and disabled homeowners Home maintenance Mobility modification Weatherization Work/Life quality and flexibility STI testing	Cincinnati, OH 45223 2059 Sherman Ave, Cincinnati, OH 45212 1810 Courtland Ave, Cincinnati, OH 45212 Ohio Association of Foodbanks, 101 East Town St. Ste. 540, Columbus, Ohio 43215 4612 Paddock Road, Cincinnati,	(513) 458-4600 (513) 458-4635 (800) 648-1176	oh.qov/health/city-of-cincinnati-primary-care/ http://www.norwoodhealth.org NA http://www.ohiobenefits.org/

	Т			
	Cub stones abuse prevention continue			
	Substance abuse prevention services			
	Substance abuse prevention	2220 Victory Borlovov, Suito		http://www.provention
PreventionFIRST! Coalition	Community-based coalition Community education	2330 Victory Parkway, Suite 703, Cincinnati, Ohio 45206	(513) 751-8000	http://www.prevention- first.org/
FreventionFix31: Coalition	LGBTQ:	703, Ciriciiniati, Onio 43200	(313) 731-0000	llist.org/
	Educational services			
	virtual presence			
	financial	P.O. Box 14901, Cincinnati, OH		http://www.proudscholars.
Proud Scholars	social support	45205	NA	org/
r rodd Coriolaic	oddiai dapport	10200	107	<u>5.g/</u>
	Roman Catholic church tending to the	115 West Seymour Avenue,		http://www.sancarloscincin
St. Charles Borromeo Church	needs of the Hispanic community	Cincinnati, OH 45216	(513) 277-0391	nati.org
	Hospital health care system including			
	six facilities throughout Northern			
	Kentucky and vast resources to serve			http://www.stelizabeth.com
St. Elizabeth Healthcare	the Greater Cincinnati area	Various	Various	/
	Pharmacy			
	General Support (Person to Person)			
	Health and Dental Services			
	Clothing			,
	Food pantry	1125 Bank Street, Cincinnati,	/	https://www.svdpcincinnati
St. Vincent de Paul	Re-entry program	OH 45214	(513) 562-8841	.org/
	Early childhood and youth			
	development			
	Bienestar Hispanic Health Access			
	program and services Health and Wellness programming			
	that reaches out to older adults, Appalachians, African-Americans, and			
	Latino immigrants	617 Steiner Avenue, Cincinnati,		https://www.santamaria-
Santa Maria Community Services	Workforce development	OH 45204	(513) 557-2700	cincy.org
Santa Mana Community Services	Program of Catholic Charities of SW	011 43204	(313) 337-2700	Ciricy.org
	Ohio			
	Primary provider of social, educational,			
	language, employment, and health	Mid-Pointe Tower, 7162		
	care services to Hispanic/Latino	Reading Road, Suite 600,		https://ccswoh.org/service
Su Casa Hispanic Center	community	Cincinnati, Ohio 45237	(513) 241-7745	s/sucasa/
	Network of services focusing on	,		
	prevention, assessment, treatment,			
	and reintegration:			
	Adult and youth behavioral health			
	Court and corrections			
	Housing	2600 Victory Parkway,		https://www.talberthouse.o
Talbert House	Substance abuse	Cincinnati, OH 45206	(513) 281-2273	rg/
		PO BOX 46197 The		
	Support services for survivors of	K.A.S.S.I.E. Project Cincinnati,		
The K.A.S.S.I.E. Project	Support services for survivors of sexual & domestic violence abuse	K.A.S.S.I.E. Project Cincinnati, Ohio 45246	(513) 400-5896	www.thekassieproject.org
The K.A.S.S.I.E. Project	sexual & domestic violence abuse	Ohio 45246	(513) 400-5896	https://uchealth.com/unive
	sexual & domestic violence abuse General adult medical/surgical acute	Ohio 45246 234 Goodman Street,		https://uchealth.com/unive rsity-of-cincinnati-medical-
The K.A.S.S.I.E. Project UC Hospital	sexual & domestic violence abuse General adult medical/surgical acute care hospital and teaching facility	Ohio 45246	(513) 400-5896 (513) 584-1000	https://uchealth.com/unive
	sexual & domestic violence abuse General adult medical/surgical acute care hospital and teaching facility Alcohol and drug addiction	Ohio 45246 234 Goodman Street, Cincinnati, OH 45219		https://uchealth.com/unive rsity-of-cincinnati-medical- center/
UC Hospital	sexual & domestic violence abuse General adult medical/surgical acute care hospital and teaching facility Alcohol and drug addiction prevention services for children and	Ohio 45246 234 Goodman Street, Cincinnati, OH 45219 3021 Vernon Place, Cincinnati,	(513) 584-1000	https://uchealth.com/unive rsity-of-cincinnati-medical- center/ http://www.cincyumadaop.
	sexual & domestic violence abuse General adult medical/surgical acute care hospital and teaching facility Alcohol and drug addiction prevention services for children and adults	Ohio 45246 234 Goodman Street, Cincinnati, OH 45219		https://uchealth.com/unive rsity-of-cincinnati-medical- center/
UC Hospital	sexual & domestic violence abuse General adult medical/surgical acute care hospital and teaching facility Alcohol and drug addiction prevention services for children and adults African-American business	Ohio 45246 234 Goodman Street, Cincinnati, OH 45219 3021 Vernon Place, Cincinnati,	(513) 584-1000	https://uchealth.com/unive rsity-of-cincinnati-medical- center/ http://www.cincyumadaop.
UC Hospital	sexual & domestic violence abuse General adult medical/surgical acute care hospital and teaching facility Alcohol and drug addiction prevention services for children and adults African-American business development	Ohio 45246 234 Goodman Street, Cincinnati, OH 45219 3021 Vernon Place, Cincinnati,	(513) 584-1000	https://uchealth.com/unive rsity-of-cincinnati-medical- center/ http://www.cincyumadaop.
UC Hospital UMADAOP	sexual & domestic violence abuse General adult medical/surgical acute care hospital and teaching facility Alcohol and drug addiction prevention services for children and adults African-American business development Leadership program	Ohio 45246 234 Goodman Street, Cincinnati, OH 45219 3021 Vernon Place, Cincinnati, OH 45219	(513) 584-1000	https://uchealth.com/unive rsity-of-cincinnati-medical- center/ http://www.cincyumadaop.
UC Hospital UMADAOP Urban League of Greater Southwestern	sexual & domestic violence abuse General adult medical/surgical acute care hospital and teaching facility Alcohol and drug addiction prevention services for children and adults African-American business development Leadership program Sickle Cell Awareness Group	Ohio 45246 234 Goodman Street, Cincinnati, OH 45219 3021 Vernon Place, Cincinnati, OH 45219 3458 Reading Road, Cincinnati,	(513) 584-1000 (513) 541-7099	https://uchealth.com/unive rsity-of-cincinnati-medical- center/ http://www.cincyumadaop. org
UC Hospital UMADAOP	sexual & domestic violence abuse General adult medical/surgical acute care hospital and teaching facility Alcohol and drug addiction prevention services for children and adults African-American business development Leadership program Sickle Cell Awareness Group Workforce development	Ohio 45246 234 Goodman Street, Cincinnati, OH 45219 3021 Vernon Place, Cincinnati, OH 45219	(513) 584-1000	https://uchealth.com/unive rsity-of-cincinnati-medical- center/ http://www.cincyumadaop.
UC Hospital UMADAOP Urban League of Greater Southwestern	sexual & domestic violence abuse General adult medical/surgical acute care hospital and teaching facility Alcohol and drug addiction prevention services for children and adults African-American business development Leadership program Sickle Cell Awareness Group Workforce development LGBTQ support groups	Ohio 45246 234 Goodman Street, Cincinnati, OH 45219 3021 Vernon Place, Cincinnati, OH 45219 3458 Reading Road, Cincinnati, OH 45229	(513) 584-1000 (513) 541-7099	https://uchealth.com/unive rsity-of-cincinnati-medical- center/ http://www.cincyumadaop. org
UC Hospital UMADAOP Urban League of Greater Southwestern Ohio	sexual & domestic violence abuse General adult medical/surgical acute care hospital and teaching facility Alcohol and drug addiction prevention services for children and adults African-American business development Leadership program Sickle Cell Awareness Group Workforce development LGBTQ support groups cultural programs	Ohio 45246 234 Goodman Street, Cincinnati, OH 45219 3021 Vernon Place, Cincinnati, OH 45219 3458 Reading Road, Cincinnati, OH 45229 N 2600 Clifton Ave, Cincinnati	(513) 584-1000 (513) 541-7099 (513) 281-9955	https://uchealth.com/unive rsity-of-cincinnati-medical- center/ http://www.cincyumadaop. org http://www.ulgso.org
UC Hospital UMADAOP Urban League of Greater Southwestern	sexual & domestic violence abuse General adult medical/surgical acute care hospital and teaching facility Alcohol and drug addiction prevention services for children and adults African-American business development Leadership program Sickle Cell Awareness Group Workforce development LGBTQ support groups cultural programs Transgender resources	Ohio 45246 234 Goodman Street, Cincinnati, OH 45219 3021 Vernon Place, Cincinnati, OH 45219 3458 Reading Road, Cincinnati, OH 45229	(513) 584-1000 (513) 541-7099	https://uchealth.com/unive rsity-of-cincinnati-medical- center/ http://www.cincyumadaop. org
UC Hospital UMADAOP Urban League of Greater Southwestern Ohio	sexual & domestic violence abuse General adult medical/surgical acute care hospital and teaching facility Alcohol and drug addiction prevention services for children and adults African-American business development Leadership program Sickle Cell Awareness Group Workforce development LGBTQ support groups cultural programs Transgender resources The Healing Center offers:	Ohio 45246 234 Goodman Street, Cincinnati, OH 45219 3021 Vernon Place, Cincinnati, OH 45219 3458 Reading Road, Cincinnati, OH 45229 N 2600 Clifton Ave, Cincinnati	(513) 584-1000 (513) 541-7099 (513) 281-9955	https://uchealth.com/unive rsity-of-cincinnati-medical- center/ http://www.cincyumadaop. org http://www.ulgso.org
UC Hospital UMADAOP Urban League of Greater Southwestern Ohio	sexual & domestic violence abuse General adult medical/surgical acute care hospital and teaching facility Alcohol and drug addiction prevention services for children and adults African-American business development Leadership program Sickle Cell Awareness Group Workforce development LGBTQ support groups cultural programs Transgender resources The Healing Center offers: Annual health fair	Ohio 45246 234 Goodman Street, Cincinnati, OH 45219 3021 Vernon Place, Cincinnati, OH 45219 3458 Reading Road, Cincinnati, OH 45229 N 2600 Clifton Ave, Cincinnati	(513) 584-1000 (513) 541-7099 (513) 281-9955	https://uchealth.com/unive rsity-of-cincinnati-medical- center/ http://www.cincyumadaop. org http://www.ulgso.org
UC Hospital UMADAOP Urban League of Greater Southwestern Ohio	sexual & domestic violence abuse General adult medical/surgical acute care hospital and teaching facility Alcohol and drug addiction prevention services for children and adults African-American business development Leadership program Sickle Cell Awareness Group Workforce development LGBTQ support groups cultural programs Transgender resources The Healing Center offers: Annual health fair Auto repair clinic	Ohio 45246 234 Goodman Street, Cincinnati, OH 45219 3021 Vernon Place, Cincinnati, OH 45219 3458 Reading Road, Cincinnati, OH 45229 N 2600 Clifton Ave, Cincinnati	(513) 584-1000 (513) 541-7099 (513) 281-9955	https://uchealth.com/unive rsity-of-cincinnati-medical- center/ http://www.cincyumadaop. org http://www.ulgso.org
UC Hospital UMADAOP Urban League of Greater Southwestern Ohio	sexual & domestic violence abuse General adult medical/surgical acute care hospital and teaching facility Alcohol and drug addiction prevention services for children and adults African-American business development Leadership program Sickle Cell Awareness Group Workforce development LGBTQ support groups cultural programs Transgender resources The Healing Center offers: Annual health fair Auto repair clinic Financial counseling	Ohio 45246 234 Goodman Street, Cincinnati, OH 45219 3021 Vernon Place, Cincinnati, OH 45219 3458 Reading Road, Cincinnati, OH 45229 N 2600 Clifton Ave, Cincinnati	(513) 584-1000 (513) 541-7099 (513) 281-9955	https://uchealth.com/unive rsity-of-cincinnati-medical- center/ http://www.cincyumadaop. org http://www.ulgso.org
UC Hospital UMADAOP Urban League of Greater Southwestern Ohio	sexual & domestic violence abuse General adult medical/surgical acute care hospital and teaching facility Alcohol and drug addiction prevention services for children and adults African-American business development Leadership program Sickle Cell Awareness Group Workforce development LGBTQ support groups cultural programs Transgender resources The Healing Center offers: Annual health fair Auto repair clinic	Ohio 45246 234 Goodman Street, Cincinnati, OH 45219 3021 Vernon Place, Cincinnati, OH 45219 3458 Reading Road, Cincinnati, OH 45229 N 2600 Clifton Ave, Cincinnati	(513) 584-1000 (513) 541-7099 (513) 281-9955	https://uchealth.com/unive rsity-of-cincinnati-medical- center/ http://www.cincyumadaop. org http://www.ulgso.org
UC Hospital UMADAOP Urban League of Greater Southwestern Ohio	sexual & domestic violence abuse General adult medical/surgical acute care hospital and teaching facility Alcohol and drug addiction prevention services for children and adults African-American business development Leadership program Sickle Cell Awareness Group Workforce development LGBTQ support groups cultural programs Transgender resources The Healing Center offers: Annual health fair Auto repair clinic Financial counseling GED help	Ohio 45246 234 Goodman Street, Cincinnati, OH 45219 3021 Vernon Place, Cincinnati, OH 45219 3458 Reading Road, Cincinnati, OH 45229 N 2600 Clifton Ave, Cincinnati	(513) 584-1000 (513) 541-7099 (513) 281-9955	https://uchealth.com/unive rsity-of-cincinnati-medical- center/ http://www.cincyumadaop. org http://www.ulgso.org
UC Hospital UMADAOP Urban League of Greater Southwestern Ohio	sexual & domestic violence abuse General adult medical/surgical acute care hospital and teaching facility Alcohol and drug addiction prevention services for children and adults African-American business development Leadership program Sickle Cell Awareness Group Workforce development LGBTQ support groups cultural programs Transgender resources The Healing Center offers: Annual health fair Auto repair clinic Financial counseling GED help Health care screenings	Ohio 45246 234 Goodman Street, Cincinnati, OH 45219 3021 Vernon Place, Cincinnati, OH 45219 3458 Reading Road, Cincinnati, OH 45229 N 2600 Clifton Ave, Cincinnati	(513) 584-1000 (513) 541-7099 (513) 281-9955	https://uchealth.com/unive rsity-of-cincinnati-medical- center/ http://www.cincyumadaop. org http://www.ulgso.org
UC Hospital UMADAOP Urban League of Greater Southwestern Ohio	sexual & domestic violence abuse General adult medical/surgical acute care hospital and teaching facility Alcohol and drug addiction prevention services for children and adults African-American business development Leadership program Sickle Cell Awareness Group Workforce development LGBTQ support groups cultural programs Transgender resources The Healing Center offers: Annual health fair Auto repair clinic Financial counseling GED help Health care screenings Job coaching	Ohio 45246 234 Goodman Street, Cincinnati, OH 45219 3021 Vernon Place, Cincinnati, OH 45219 3458 Reading Road, Cincinnati, OH 45229 N 2600 Clifton Ave, Cincinnati	(513) 584-1000 (513) 541-7099 (513) 281-9955	https://uchealth.com/unive rsity-of-cincinnati-medical- center/ http://www.cincyumadaop. org http://www.ulgso.org
UC Hospital UMADAOP Urban League of Greater Southwestern Ohio	sexual & domestic violence abuse General adult medical/surgical acute care hospital and teaching facility Alcohol and drug addiction prevention services for children and adults African-American business development Leadership program Sickle Cell Awareness Group Workforce development LGBTQ support groups cultural programs Transgender resources The Healing Center offers: Annual health fair Auto repair clinic Financial counseling GED help Health care screenings Job coaching Support groups	Ohio 45246 234 Goodman Street, Cincinnati, OH 45219 3021 Vernon Place, Cincinnati, OH 45219 3458 Reading Road, Cincinnati, OH 45229 N 2600 Clifton Ave, Cincinnati	(513) 584-1000 (513) 541-7099 (513) 281-9955	https://uchealth.com/university-of-cincinnati-medical-center/ http://www.cincyumadaop.org http://www.ulgso.org https://www.uc.edu/campus-life/lgbtq.html
UC Hospital UMADAOP Urban League of Greater Southwestern Ohio University of Cincinnati LGBTQ Center	General adult medical/surgical acute care hospital and teaching facility Alcohol and drug addiction prevention services for children and adults African-American business development Leadership program Sickle Cell Awareness Group Workforce development LGBTQ support groups cultural programs Transgender resources The Healing Center offers: Annual health fair Auto repair clinic Financial counseling GED help Health care screenings Job coaching Support groups Tax preparation	Ohio 45246 234 Goodman Street, Cincinnati, OH 45219 3021 Vernon Place, Cincinnati, OH 45219 3458 Reading Road, Cincinnati, OH 45229 N 2600 Clifton Ave, Cincinnati OH 45221	(513) 584-1000 (513) 541-7099 (513) 281-9955 (513) 556-0000	https://uchealth.com/university-of-cincinnati-medical-center/ http://www.cincyumadaop.org http://www.ulgso.org https://www.uc.edu/campus-life/lgbtq.html
UC Hospital UMADAOP Urban League of Greater Southwestern Ohio University of Cincinnati LGBTQ Center	General adult medical/surgical acute care hospital and teaching facility Alcohol and drug addiction prevention services for children and adults African-American business development Leadership program Sickle Cell Awareness Group Workforce development LGBTQ support groups cultural programs Transgender resources The Healing Center offers: Annual health fair Auto repair clinic Financial counseling GED help Health care screenings Job coaching Support groups Tax preparation Veterans' services	Ohio 45246 234 Goodman Street, Cincinnati, OH 45219 3021 Vernon Place, Cincinnati, OH 45219 3458 Reading Road, Cincinnati, OH 45229 N 2600 Clifton Ave, Cincinnati OH 45221	(513) 584-1000 (513) 541-7099 (513) 281-9955 (513) 556-0000	https://uchealth.com/university-of-cincinnati-medical-center/ http://www.cincyumadaop.org http://www.ulgso.org https://www.uc.edu/campus-life/lgbtq.html
UC Hospital UMADAOP Urban League of Greater Southwestern Ohio University of Cincinnati LGBTQ Center	Sexual & domestic violence abuse General adult medical/surgical acute care hospital and teaching facility Alcohol and drug addiction prevention services for children and adults African-American business development Leadership program Sickle Cell Awareness Group Workforce development LGBTQ support groups cultural programs Transgender resources The Healing Center offers: Annual health fair Auto repair clinic Financial counseling GED help Health care screenings Job coaching Support groups Tax preparation Veterans' services Federally Qualified Health Center	Ohio 45246 234 Goodman Street, Cincinnati, OH 45219 3021 Vernon Place, Cincinnati, OH 45219 3458 Reading Road, Cincinnati, OH 45229 N 2600 Clifton Ave, Cincinnati OH 45221	(513) 584-1000 (513) 541-7099 (513) 281-9955 (513) 556-0000	https://uchealth.com/university-of-cincinnati-medical-center/ http://www.cincyumadaop.org http://www.ulgso.org https://www.uc.edu/campus-life/lgbtq.html
UC Hospital UMADAOP Urban League of Greater Southwestern Ohio University of Cincinnati LGBTQ Center	sexual & domestic violence abuse General adult medical/surgical acute care hospital and teaching facility Alcohol and drug addiction prevention services for children and adults African-American business development Leadership program Sickle Cell Awareness Group Workforce development LGBTQ support groups cultural programs Transgender resources The Healing Center offers: Annual health fair Auto repair clinic Financial counseling GED help Health care screenings Job coaching Support groups Tax preparation Veterans' services Federally Qualified Health Center offering:	Ohio 45246 234 Goodman Street, Cincinnati, OH 45219 3021 Vernon Place, Cincinnati, OH 45219 3458 Reading Road, Cincinnati, OH 45229 N 2600 Clifton Ave, Cincinnati OH 45221	(513) 584-1000 (513) 541-7099 (513) 281-9955 (513) 556-0000	https://uchealth.com/university-of-cincinnati-medical-center/ http://www.cincyumadaop.org http://www.ulgso.org https://www.uc.edu/campus-life/lgbtq.html
UC Hospital UMADAOP Urban League of Greater Southwestern Ohio University of Cincinnati LGBTQ Center	General adult medical/surgical acute care hospital and teaching facility Alcohol and drug addiction prevention services for children and adults African-American business development Leadership program Sickle Cell Awareness Group Workforce development LGBTQ support groups cultural programs Transgender resources The Healing Center offers: Annual health fair Auto repair clinic Financial counseling GED help Health care screenings Job coaching Support groups Tax preparation Veterans' services Federally Qualified Health Center offering: Family health care (including	Ohio 45246 234 Goodman Street, Cincinnati, OH 45219 3021 Vernon Place, Cincinnati, OH 45219 3458 Reading Road, Cincinnati, OH 45229 N 2600 Clifton Ave, Cincinnati OH 45221	(513) 584-1000 (513) 541-7099 (513) 281-9955 (513) 556-0000	https://uchealth.com/university-of-cincinnati-medical-center/ http://www.cincyumadaop.org http://www.ulgso.org https://www.uc.edu/campus-life/lgbtq.html

	Gender-based violence prevention			
	Support groups			
	Crisis hotline			
	Court and hospital accompaniment			
	Therapy	215 E. 9th St., 7th FI,		https://www.womenhelping
Women Helping Women	Community Education	Cincinnati, OH 45202	(513) 381-5610	women.org
	YMCA		(0.10) 001 0010	
	Diabetes Prevention			
	Community center			
	Fitness center			
	Community health center			
	Senior center			
	Community education			
	Childcare			
	Nutrition resource	1105 Elm Street, Cincinnati, OH		http://www.cincinnatiymca.
YMCA	Recreation center	45202	(513) 362.9622	org/
	Domestic violence prevention			
	Women empowerment	244 Dayton St, Hamilton, OH		http://www.ywcahamilton.c
YWCA Hamilton	Racial justice	45011	(513) 856-9800	om/
TV O/T Hammon		ami County	(0.0) 000 0000	<u> </u>
Resource Name	Description	Address	Phone Number	Website
11000dioc Haillo	Docomption	1314 Barnhart Rd, Troy, OH	Thomas Hambon	**************************************
American Red Cross	Emergency support services	45373	(937) 332-1414	redcross.org
American Red Closs	Emergency support services	45575	(937) 332-1414	https://piquaoh.org/city-
		004 W W - 1 0; 5; 0;		
		201 W Water St, Piqua, OH		departments/health-
City of Piqua Health Department	Health department	45356	(937) 778-2060	department/
	ransitional Housing with Supportive			
	Services			
	Cooperative Apartments			
	Subsidy for Independent Apartments			
	Subsidy for Supervised Adult Care			http://darke.oh.networkofc
	Facilities			are.org/mh/services/agenc
	Loans and Emergency funds for the			y.aspx?pid=CommunityHo
On any on the University of Donday Minari	0 ,	4400 W Other-1 Outle- 4004		
Community Housing of Darke, Miami,	purpose of housing placement or	1100 Wayne Street Suite 4001,	/\ ·	<u>usingofDarkeMiamiShelby</u>
and Shelby Co.,Inc, Continumn of Care	homelessness prevention.	Troy, OH 45373	(937) 332-0021	Counties_628_2_0
	Early childhood			
	Youth development	201 Robert M Davis Pkwy,		http://councilonruralservice
Council on Rural Services	Head Start	Piqua, OH 45356	(937) 778-5220	s.org/
	Emergency shelter assistance for			
	domestic violence			
	Homeless shelter			
	Domestic violence services			
	United Way			
		AC E Examplia Ct. Trav. Old		https://fameilyah.vaaahaltaua
	Emergency Shelter	16 E Franklin St, Troy, OH	/	https://familyabusesheltero
Family Abuse Shelter	Housing assistance	45373	(937) 339-6761	fmiamicounty.org/
	Faith-based community	421 Broadway, Piqua, OH		https://www.fusionucc.org/
Fusion Community Learning Center	Social services center	45356	(937) 916-3252	<u>home</u>
	Student support	305 W Staunton Rd, Troy, OH		http://thefuturebeginstoday
Future Begins Today	Mentor	45373	(937) 332-0467	.org/
	Health care services		·	
	Primary care (free clinic)			
	Doctors			
	Pharmacy			
	Prescription assisstance			
	Help with Medicaid/Medicare	1300 N Countty Rd 25A, Troy,		https://www.healthpartners
Health Partners Free Clinic	Pediatrics		(937) 332-0894	clinic.org/
riediui Fartileis Fiee Cliffic	Healthy Pregnancies	OH 45373	(331) 332-0034	Cili lic.OIg/
	Baby and Child Health			
	Breastfeeding			
	Nutrition			
	Immunizations			
	Child Growth and Development			
	Discipline			
	Toilet Training	Bureau of Maternal, Child and		
	Child Safety	Family Health Ohio Department		
	Household Safety	of Health 246 N. High Street,		
	Local Resources	6th Floor		http://www.helpmegrow.oh
Halp Ma Crow			(900) 755 4760	
Help Me Grow	Women's Health Services	Columbus, OH 43215	(800) 755-4769	io.gov/
	After school programs			
	Recreation Center			
	Fitness programs			
Lincoln Community Center	Fitness center	110 Ash Street Troy, OH 45373	(937) 335-2715	http://www.lcctroy.com/
· · · · · · · · · · · · · · · · · · ·	· · · · · · · · · · · · · · · · · · ·			

			T	1
	Mental health services			
	Addiction services			
	Recovery/Rehab			
	Nonprofit organization			
	Substance use prevention & services			
	Community education			
	Support groups			
	Counseling services			
	Employment assistance	1021 N Market St, Troy, OH		
Miami County Recovery Council	Referrals	45373	(937) 335-3873	http://www.mcrcinc.org/
	YMCA			
	Community center			
	Fitness center			
	Community health center			
	Senior center			
	Community education			
	Childcare			
	Nutrition resource	3060 S Co Rd 25A, Troy, OH		
Miami County YMCA - Robinson Branch	Recreation center	45373	(937) 773-9622	miamicountyymca.net
, , , , , , , , , , , , , , , , , , ,	Social Service Agency			
	Clothing			
	Home goods and furniture			
	Food pantry			
	Low-income medical assistance			
	Transportation assistance			
	Community education			
	Re-entry program	7695 S Co Rd 25A, Tipp City,		http://www.newpathserves.
New Path	Faith-based community	OH 45371	(937) 669-1213	org/
110111 (1111	i dai basea community	011 4007 1	(007) 000 1210	<u>org/</u>
	Cooking, food safety, gardening class			
	Parenting classes			
	SNAP Education	201 W. Main St. Troy, OH		https://miami.osu.edu/hom
OSU Extension Miami County	Community education	45373	(937) 440-3945	
OSO Extension Miami County	Social Service Agency	45575	(937) 440-3945	<u>e</u>
	Faith-based community			
	Financial education & counseling	440 M Franklin Ot Tree Old		h
Desta see in Hear	Crisis relief services	116 W Franklin St, Troy, OH	(007) 005 0440	http://www.partnersinhopei
Partners in Hope	Community education	45373	(937) 335-0448	nc.org/
	Crisis assistance	E21 W Ash Ct Diagram Ct		
Biana Carana i Ni i	Employment assistance	531 W Ash St, Piqua, OH	(007) 770 0050	h tto . //o an
Piqua Compassion Network	Faith-based community	45356	(937) 778-8856	http://pcncares.org/
D 1: (O)	Literacy	105 W Market St, Troy, OH	(007) 550 0404	https://www.readingforcha
Reading for Change	Early childhood education	45373	(937) 552-2484	nge.com/
	Developmental disabilities services			
	Occupational and physical therapy			
	Job training			
	Employment assistance			
	Residential care	1625 Troy-Sidney Rd, Troy, OH		
Riverside Developmental Disabilities	Case management	45373	(937) 440-3000	http://www.riversidedd.org
	Mental health services			
	Addiction services			
	Recovery/Rehab			
	Crisis intervention services			
	Substance use prevention & services	3130 N. County Rd. 25A Troy,		
Samaritan Behavioral Health	Community education	Ohio 45373	(937) 440-7121	http://sbhihelp.org/
	Before and After School Programs			
	Fitness Center	11 N. Market Street Troy, OH		
The Troy Rec	Early Childhood Education	45373	(937) 339-1923	http://www.troyrec.com/
	Mental health services			
	Substance use services			
	Addiction services	1100 Wayne St, Troy, OH		
TriCounty board of recovery & wellness	Crisis intervention services	45373	(800) 351-7347	https://www.tcbmds.org/
	Classes & Workshops			
	Library			
	Internet			
	memer	1		
	Community education	419 W. Main St. Troy, Ohio		https://www.tmcpl.org/
Troy-Miami County Library		419 W. Main St. Troy, Ohio 45373	(937) 339-0502	HILDS.//WWW.IHICDI.OIQ/
Troy-Miami County Library	Community education	3,	(937) 339-0502	https://www.tincpi.org/
Troy-Miami County Library	Community education Early Childhood Education	3,	(937) 339-0502	https://www.tincpi.org/
Troy-Miami County Library	Community education Early Childhood Education Education & financial help Financial assistance	3,	(937) 339-0502	nttps://www.tincpi.org/
Troy-Miami County Library	Community education Early Childhood Education Education & financial help Financial assistance Counseling services	45373	(937) 339-0502	
	Community education Early Childhood Education Education & financial help Financial assistance Counseling services Resource list	45373 510 W. Water Street Suite 140		http://www.co.miami.oh.us
Troy-Miami County Library Veteran's Affairs	Community education Early Childhood Education Education & financial help Financial assistance Counseling services	45373	(937) 339-0502 (937) 440-8126	
	Community education Early Childhood Education Education & financial help Financial assistance Counseling services Resource list Veteran's services	45373 510 W. Water Street Suite 140 Troy, OH 45373		http://www.co.miami.oh.us
	Community education Early Childhood Education Education & financial help Financial assistance Counseling services Resource list Veteran's services Nutrition education	45373 510 W. Water Street Suite 140 Troy, OH 45373 Hobart Center for County		http://www.co.miami.oh.us
	Community education Early Childhood Education Education & financial help Financial assistance Counseling services Resource list Veteran's services Nutrition education Breastfeeding education and support	45373 510 W. Water Street Suite 140 Troy, OH 45373 Hobart Center for County Government Building 510 W		http://www.co.miami.oh.us /index.aspx?NID=562
	Community education Early Childhood Education Education & financial help Financial assistance Counseling services Resource list Veteran's services Nutrition education	45373 510 W. Water Street Suite 140 Troy, OH 45373 Hobart Center for County		http://www.co.miami.oh.us

	I	T	T	1
	YMCA			
	Diabetes Prevention			
	Community center			
	Fitness center			
	Community health center			
	Senior center			
	Community education			
	Childcare	0000 0 0 D 1054 T 011		,,
VAACA Too	Nutrition resource	3060 S Co Rd 25A, Troy, OH	(007) 440 0000	http://www.miamicountyym
YMCA Troy	Recreation center	omery County	(937) 440-9622	ca.net/
Resource Name	Description	Address	Phone Number	Website
				https://www.aplaceformom
	Free information on extended care,			.com/home-
A Place for Mom	nursing home options based on need	Various	(866) 223-3192	care/ohio/dayton
	PT, OT, Speech Therapy	3817 Colonel Glenn Hwy		http://www.abcpediatricthe
ABC Pediatric Therapy Speech	Developmental therapy	Beavercreek, OH 45431	(937) 427-9200	rapy.com/
	PT, OT, Speech Therapy	3449 Newmark Drive		http://www.abcpediatricthe
ABC Pediatric Therapy Speech	Developmental therapy	Miamisburg, OH 45342	(937) 281-1286	rapy.com/
	PT, OT, Speech Therapy	3722 Towne Blvd. Franklin, OH		http://www.abcpediatricthe
ABC Pediatric Therapy Speech	Developmental therapy	45005	(513) 755-6600	rapy.com/
	Mental health services			
	Addiction services			
	Substance use prevention & services			
	Crisis intervention services	409 E Monument Ave #102,		http://www.mentalhealthse
ADAMHS	Counseling	Dayton, OH 45402	(937) 443-0416	rvicesdayton.com/
	provide community leadership in			
	planning, developing, and supporting			
	high quality, innovative, and	409 E. Monument Avenue,		
DAMHS Mental Health First Aid	accountable mental health and	Suite 102 Dayton, OH 45402-		
Training	addiction services and strategies	1226	937) 443-0416	http://www.mcadamhs.org/
	Church	3805 Kings Hwy, Dayton, OH		http://www.allnationsbiblef
All Nations Bible Fellowship	Food bank	45406	(937) 279-1933	ellowship.org/
		40 W 2nd St #400, Dayton, OH	(800) 258-7277	https://info4seniors.org/co
Area Agency on Aging	Senior services	45402		ntact/
		310 W Monument Ave, Dayton,		http://www.artemiscenter.o
Artemis Center	Domestic violence resource agency	OH 45402	(937) 461-5091	rg
	Inpatient medical care for drug-			
	exposed newborns			
	Substance abuse services			
	Support for mothers			
	Education services to improve family	3601 S Dixie Dr, Kettering, OH		
Brigids Path	outcomes.	45439	(937) 350-1785	https://brigidspath.org/
	The HRC enforces civil rights; provides			
	business and technical assistance to			
	minority-owned, woman-owned and			
	small disadvantaged businesses; and			
	administers community relations			
	initiatives that promote and maintain			
	peace, goodwill and harmony; assists			
	in reducing inter-group tensions, and			
	ensures equality of treatment and			
	opportunity to all who live, work, play,			
	and gather in the City of Dayton.			
CIRV @ Dayton Human Relations	social services/wraparound services	371 W 2nd St #100 Dayton, OH		
Council	for juveniles, ex-prison	45402	(937) 333-1403	http://daytonhrc.org/
	Primary health services			
	Dental			
Community Health Centers of Greater	Mental health services	1323 W Third St, Dayton, OH		http://www.communityheal
Dayton				thdavton.org/
	Sliding scale fee	45402	(937) 586-9733	tridaytornorg
	Sliding scale fee Free AADE-accredited education	45402	(937) 586-9733	tindaytomorq _i
	Sliding scale fee Friee AADE-accredited education classes, wellness series and cooking	45402	(937) 586-9733	and a year of the second secon
	Sliding scale fee Friee AADE-accredited education classes, wellness series and cooking classes	45402	(937) 586-9733	
	Sliding scale fee Friee AADE-accredited education classes, wellness series and cooking classes Emergency diabetics supply		(937) 586-9733	
	Sliding scale fee Friee AADE-accredited education classes, wellness series and cooking classes Emergency diabetics supply assistance	2555 S Dixie Dr #112, Dayton,		https://www.diabetesdayto
Dayton Diabetes	Sliding scale fee Frfee AADE-accredited education classes, wellness series and cooking classes Emergency diabetics supply assistance Camp for children with diabetes		(937) 586-9733 (937) 220-6611	
Dayton Diabetes	Sliding scale fee Frfee AADE-accredited education classes, wellness series and cooking classes Emergency diabetics supply assistance Camp for children with diabetes Substance abuse services	2555 S Dixie Dr #112, Dayton,		https://www.diabetesdayto
Dayton Diabetes	Sliding scale fee Frfee AADE-accredited education classes, wellness series and cooking classes Emergency diabetics supply assistance Camp for children with diabetes Substance abuse services Recovery services	2555 S Dixie Dr #112, Dayton, OH 45409		https://www.diabetesdayto n.org/
	Sliding scale fee Frfee AADE-accredited education classes, wellness series and cooking classes Emergency diabetics supply assistance Camp for children with diabetes Substance abuse services Recovery services Community resource center holds NA	2555 S Dixie Dr #112, Dayton, OH 45409 1124 Germantown St, Dayton,	(937) 220-6611	https://www.diabetesdayto n.org/ http://daytonfellowshipclub
Dayton Diabetes Dayton Fellowship Club	Sliding scale fee Frfee AADE-accredited education classes, wellness series and cooking classes Emergency diabetics supply assistance Camp for children with diabetes Substance abuse services Recovery services Community resource center holds NA meetings	2555 S Dixie Dr #112, Dayton, OH 45409		https://www.diabetesdayto n.org/
	Sliding scale fee Frfee AADE-accredited education classes, wellness series and cooking classes Emergency diabetics supply assistance Camp for children with diabetes Substance abuse services Recovery services Community resource center holds NA meetings Parenting classes	2555 S Dixie Dr #112, Dayton, OH 45409 1124 Germantown St, Dayton,	(937) 220-6611	https://www.diabetesdayto n.org/ http://daytonfellowshipclub
	Sliding scale fee Frfee AADE-accredited education classes, wellness series and cooking classes Emergency diabetics supply assistance Camp for children with diabetes Substance abuse services Recovery services Community resource center holds NA meetings Parenting classes Family resources	2555 S Dixie Dr #112, Dayton, OH 45409 1124 Germantown St, Dayton, OH 45417	(937) 220-6611	https://www.diabetesdayto n.org/ http://daytonfellowshipclub
	Sliding scale fee Frfee AADE-accredited education classes, wellness series and cooking classes Emergency diabetics supply assistance Camp for children with diabetes Substance abuse services Recovery services Community resource center holds NA meetings Parenting classes	2555 S Dixie Dr #112, Dayton, OH 45409 1124 Germantown St, Dayton,	(937) 220-6611	https://www.diabetesdayto n.org/ http://daytonfellowshipclub

			T	1
	Mental health			
	Primary care			
	Medicaid			
	Residential treatment Day treatment			
	Behavioral health care	600 Wayne Avenue, Dayton,		
Eastway	Employment assistance	Ohio 45410	(937) 396-2535	http://www.eastway.org/
Zaottia	Substance abuse services	00 101.10	(66.7 666 2666	nttp://www.odotnay.org/
	Mental health services			https://psychology.wright.e
	Low-cost psychotherapy, PTSD,	9 Edwin C Moses Blvd, Dayton,		du/ellis-human-
Ellis Institute	mental health	OH 45402	(937) 775-4300	development-institute
	LGBT (primarily gay male)	15 W. 4th St., Suite 200 Dayton		http://equitashealth.com/lo
Equitas Health	specialization health and pharmacy	OH 45402	(937) 461-2437	cations/dayton/
	Weekly meetings in various Ohio			
	counties			
	One-on-one phone support Substance use prevention & support			
	services	425 North Findlay St, Dayton,		http://www.foafamilies.org/
FOA	Community education	OH 45404	(937) 307-5479	meetings
I OA	Community education	011 43404	(937) 307-3479	https://stvincentdayton.org
		1921 S. Gettysburg Avenue		/where-to-go/gateway-
Gateway Shelter for Men	Homeless clinic	Dayton, OH 45417	(937) 222-7350	shelters/
	Health services	,		
	Eye clinic			
	Dental services			
	Clothing			[
	Food pantry/food bank	627 E 1st St, Dayton, OH	(007) 004 0000	http://goodneighborhouse.
Good Neighbor House	Education programs	45402	(937) 224-3003	org/
Haalila Danadaaaa	Hardthadan autoraut	Reibold Bldg 117 S Main St	(007) 005 5700	h.u///
Health Department	Health department	Dayton, OH 45422 359 Forest Ave #202, Dayton,	(937) 225-5700	https://www.phdmc.org/
Holy Family Prenatal Care	Prenatal care & classes	OH 45405	(937) 228-4492	https://holyfamilyprenatalcare.org/
Holy Family Frenatal Care	Prenatal care & classes	OH 45405	(937) 226-4492	are.org/
	Homeless shelter			
	Case management			
	Employment assistance services			
	Food access, youth services, training	33 W. 1st St., Suite 100,		
Homefull	house for formerly incarcerated	Dayton, OH 45402	(937) 293-1945	http://www.homefull.org/
	Hospice care			
	Hospital care			https://www.hospiceofdayt
	Free grief counseling	324 Wilmington Avenue Dayton,		on.org/caregiver-
Hospice of Dayton Pathway of Hope	Caregiver support	Ohio 45420	(937) 256-4490	support/grief-support/
	00011 0 1			
Kattarian I laakk Naturadi	GROW - Get recovery options workers		(055) 520 7542	http://kattariaahaalth.aua
Kettering Health Network	Mental Health Utility assistance	Various	(855) 536-7543	http://ketteringhealth.org
	Emergency services			
	Computer training			
	Legal assistance			
Miami Valley Community Action	Clothing bank	719 S. Main Street Dayton, OH		
Partnership	Homeless crisis response program	45402	(937) 341-5000	https://miamivalleycap.org/
	Workforce development			
	Youth services			
	Employment assisstance	907 West Fifth Street Dayton,		
Miami Valley Urban League	Job readiness	OH 45402	(937) 226-1513	http://www.ulgso.org/
				http://gesmv.org/communi
		COO C Main Of Dantage Old	(007) 500 0404	ty-programs/job-
Miomi Valley Works	Employment aggistance convices	660 S Main St, Dayton, OH	(937) 528-6484	readiness/miami-valley-
Miami Valley Works	Employment assistance services Employment assistance services	45402	(937) 528-6410	works/
	Mental health services			
	Addiction support services			
	Developmental disability services			
	Senior services	660 S Main St, Dayton, OH		
Montgomery Goodwill Easter Seals	Children and youth services	45402	(937) 461-4800	http://gesmv.org/
	Christmas gift programs			
	Job training			
	Food pantry			
	Employment assistance			
	Fitness center			
	Nutrition education			
	Education opportunities			
	GED preparation	425 N. Findley Street Day to		
Montgomony Life Enrichment Contra	Faith-based community	425 N. Findlay Street I Dayton,	(027) 252 5700	https://www.do.do.do.do.
Montgomery Life Enrichment Center	Nonprofit organization Safe activities and health education	OH 45404	(937) 252-5700	https://www.daytonlec.org/
	Senior citizen center			
	Senior cuizen center Senior services	4200 Dryden Road Moraine, OH		http://ci.moraine.oh.us/clu
Moraine Senior Center	Nutrition services	45439	(937) 535-1000	b-55/
		1 0	1,, 000 .000	

	True -		1	
	Housing			
	Senior housing Low-income housing			http://mvho.net/programs-
	Veteran services	007 West Fifth Street Douten		policies/housing-
MVHO/Homeful	Homeless transition assistance	907 West Fifth Street Dayton, Ohio 45402	(937) 263-4449	programs/
WV110/110melai	Mental health courses	01110 43402	(931) 203-4449	programs/
	Support groups			
	Community education			
	Mental illness support services			
	Veteran's services			
	Family services	409 E Monument Ave #102,		
NAMI	Youth services	Dayton, OH 45402	(937) 299-3667	https://www.nami-mc.org/
		732 Beckman Street Dayton,		http://www.novabehavioral
Nova House	Dual DX and AOD Residential	Ohio 45410	(937) 253-1680	health.org/
	Inpatient mental healthcare services			
	Respiratory services			
	Rehabilitation			
	Long term care			
	Respite stays			
	Senior housing			
Pinnacle Pointe Nursing Rehabilitation	Senior services	3421 Pinnacle Rd. Moraine,		http://www.pinnacle-
Services	Skilled nursing facilities	OH 45439	(937) 268-3488	pointe.net/
December of December /40	High-quality healthy preschools &	1000 N. Keowee St. Dayton,	(007) 000 0000	http://www.4cforchildren.or
Preschool Promise/4C	childcare	Ohio 45404	(937) 220-9660	<u>g/</u>
	Substance abuse services	200 Daruma Pkwy, Dayton, OH		http://www.projectourojec
Project CURE Inc	Recovery services Methadone clinic for opiod addiction	45439	(937) 262-3500	https://www.odh.ohio.gov/
i Toject CONE IIIC	ivietradorie ciiriic for opiod addiction	70703	(331) 202-3300	
		246 N. High St., Columbus,		health/vipp/drug/ProjectD
Project Dawn	Nalaxone training and distribution	Ohio 43215	(614) 466-2144	AWN.aspx
i Toject Dawii	ivalazone training and distribution	Onio 432 13	(014) 400-2144	https://www.mvhfoundatio
	Prenatal care for substance using	31 Wyoming St. Dayton, Ohio		n.org/programs-
Promise to Hope	pregnant women	45409	(937) 208-4093	events/promise-to-hope/
Tromise to Trope	Addiction services	10 100	1000	evento/promise to mopo/
	Community outreach			
	Public health department			
	Smoking cessation			
	WIC			
	Diabetes prevention & education	117 S Main St Dayton, OH		
Public Health	Community education	45422	(937) 225-5700	https://www.phdmc.org/
	Older LGBT adults, education, training			https://rainboweldercare.w
Rainbow Elder Care	and referrals and social activities	Various	(513) 722-5760	ordpress.com/
	Primary care			
	Doctors			
	Pharmacy			
	Low-income medical care			
	Free clinic			
	Free clinic Pediatrics	25 E. Foraker St. Dayton, OH		http://www.daytonreachout
Reach Out Clinics	Pediatrics Health clinic	45409	(937) 258-2000	.org/
Reach Out of Montgomery	Pediatrics Health clinic Pharmaceutical assistance for low	45409 25 E. Foraker St. Dayton, OH	,	.org/ http://www.daytonreachout
	Pediatrics Health clinic Pharmaceutical assistance for low income individuals	45409	(937) 258-2000 (937) 258-2000	.org/
Reach Out of Montgomery	Pediatrics Health clinic Pharmaceutical assistance for low income individuals Assistance for those with criminal	45409 25 E. Foraker St. Dayton, OH	,	.org/ http://www.daytonreachout
Reach Out of Montgomery	Pediatrics Health clinic Pharmaceutical assistance for low income individuals Assistance for those with criminal records:	45409 25 E. Foraker St. Dayton, OH	,	.org/ http://www.daytonreachout
Reach Out of Montgomery	Pediatrics Health clinic Pharmaceutical assistance for low income individuals Assistance for those with criminal records: Education	45409 25 E. Foraker St. Dayton, OH	,	.org/ http://www.daytonreachout
Reach Out of Montgomery	Pediatrics Health clinic Pharmaceutical assistance for low income individuals Assistance for those with criminal records: Education Family services	45409 25 E. Foraker St. Dayton, OH	,	.org/ http://www.daytonreachout
Reach Out of Montgomery	Pediatrics Health clinic Pharmaceutical assistance for low income individuals Assistance for those with criminal records: Education Family services Health services	45409 25 E. Foraker St. Dayton, OH	,	.org/ http://www.daytonreachout
Reach Out of Montgomery	Pediatrics Health clinic Pharmaceutical assistance for low income individuals Assistance for those with criminal records: Education Family services Health services Substance abuse servcies	45409 25 E. Foraker St. Dayton, OH	,	.org/ http://www.daytonreachout
Reach Out of Montgomery	Pediatrics Health clinic Pharmaceutical assistance for low income individuals Assistance for those with criminal records: Education Family services Health services Substance abuse servcies Recovery services	45409 25 E. Foraker St. Dayton, OH	,	.org/ http://www.daytonreachout
Reach Out of Montgomery	Pediatrics Health clinic Pharmaceutical assistance for low income individuals Assistance for those with criminal records: Education Family services Health services Substance abuse servcies Recovery services Job training	45409 25 E. Foraker St. Dayton, OH 45409	,	.org/ http://www.daytonreachout .org/
Reach Out of Montgomery County/Bettman Charitable Pharmacy	Pediatrics Health clinic Pharmaceutical assistance for low income individuals Assistance for those with criminal records: Education Family services Health services Substance abuse servcies Recovery services Job training Mentorship	45409 25 E. Foraker St. Dayton, OH 45409 770 West Broad Street	(937) 258-2000	.org/ http://www.daytonreachout .org/ https://drc.ohio.gov/reentry:
Reach Out of Montgomery	Pediatrics Health clinic Pharmaceutical assistance for low income individuals Assistance for those with criminal records: Education Family services Health services Substance abuse servcies Recovery services Job training Mentorship Housing	45409 25 E. Foraker St. Dayton, OH 45409 770 West Broad Street Columbus, OH 43222	,	http://www.daytonreachout.org/
Reach Out of Montgomery County/Bettman Charitable Pharmacy Reentry Collaborative	Pediatrics Health clinic Pharmaceutical assistance for low income individuals Assistance for those with criminal records: Education Family services Health services Substance abuse servcies Recovery services Job training Mentorship Housing Fitness, Education, Job Training,	45409 25 E. Foraker St. Dayton, OH 45409 770 West Broad Street Columbus, OH 43222 1000 N. Keowee Street Dayton,	(937) 258-2000 (614) 387-0588	http://www.daytonreachout .org/ https://drc.ohio.gov/reentry.coalition https://kroc.salvationarmy.
Reach Out of Montgomery County/Bettman Charitable Pharmacy	Pediatrics Health clinic Pharmaceutical assistance for low income individuals Assistance for those with criminal records: Education Family services Health services Substance abuse servcies Recovery services Job training Mentorship Housing Fitness, Education, Job Training, Seniors	45409 25 E. Foraker St. Dayton, OH 45409 770 West Broad Street Columbus, OH 43222	(937) 258-2000	http://www.daytonreachout .org/ https://drc.ohio.gov/reentry.coalition https://kroc.salvationarmy.org/
Reach Out of Montgomery County/Bettman Charitable Pharmacy Reentry Collaborative	Pediatrics Health clinic Pharmaceutical assistance for low income individuals Assistance for those with criminal records: Education Family services Health services Substance abuse servcies Recovery services Job training Mentorship Housing Fitness, Education, Job Training, Seniors Employment assistance services	45409 25 E. Foraker St. Dayton, OH 45409 770 West Broad Street Columbus, OH 43222 1000 N. Keowee Street Dayton, OH 45404	(937) 258-2000 (614) 387-0588	http://www.daytonreachout.org/ https://drc.ohio.gov/reentry.coalition https://kroc.salvationarmy.org/ http://www.sinclair.edu/ser
Reach Out of Montgomery County/Bettman Charitable Pharmacy Reentry Collaborative Salvation Army	Pediatrics Health clinic Pharmaceutical assistance for low income individuals Assistance for those with criminal records: Education Family services Health services Substance abuse servcies Recovery services Job training Mentorship Housing Fitness, Education, Job Training, Seniors Employment assistance services Resume assistance	45409 25 E. Foraker St. Dayton, OH 45409 770 West Broad Street Columbus, OH 43222 1000 N. Keowee Street Dayton, OH 45404 444 West Third Street Dayton,	(937) 258-2000 (614) 387-0588 (937) 528-5200	http://www.daytonreachout.org/ https://drc.ohio.gov/reentry.coalition https://kroc.salvationarmy.org/ http://www.sinclair.edu/services/basics/academic-
Reach Out of Montgomery County/Bettman Charitable Pharmacy Reentry Collaborative	Pediatrics Health clinic Pharmaceutical assistance for low income individuals Assistance for those with criminal records: Education Family services Health services Substance abuse servcies Recovery services Job training Mentorship Housing Fitness, Education, Job Training, Seniors Employment assistance services Resume assistance Job search assistance	45409 25 E. Foraker St. Dayton, OH 45409 770 West Broad Street Columbus, OH 43222 1000 N. Keowee Street Dayton, OH 45404	(937) 258-2000 (614) 387-0588	http://www.daytonreachout.org/ https://drc.ohio.gov/reentry.coalition https://kroc.salvationarmy.org/ http://www.sinclair.edu/ser
Reach Out of Montgomery County/Bettman Charitable Pharmacy Reentry Collaborative Salvation Army	Pediatrics Health clinic Pharmaceutical assistance for low income individuals Assistance for those with criminal records: Education Family services Health services Substance abuse servcies Recovery services Job training Mentorship Housing Fitness, Education, Job Training, Seniors Employment assistance services Resume assistance Behavioral health & wellness	45409 25 E. Foraker St. Dayton, OH 45409 770 West Broad Street Columbus, OH 43222 1000 N. Keowee Street Dayton, OH 45404 444 West Third Street Dayton,	(937) 258-2000 (614) 387-0588 (937) 528-5200	http://www.daytonreachout.org/ https://drc.ohio.gov/reentry.coalition https://kroc.salvationarmy.org/ http://www.sinclair.edu/services/basics/academic-
Reach Out of Montgomery County/Bettman Charitable Pharmacy Reentry Collaborative Salvation Army	Pediatrics Health clinic Pharmaceutical assistance for low income individuals Assistance for those with criminal records: Education Family services Health services Substance abuse servcies Recovery services Job training Mentorship Housing Fitness, Education, Job Training, Seniors Employment assistance services Resume assistance Job search assistance Behavioral health & wellness Adult day programs	45409 25 E. Foraker St. Dayton, OH 45409 770 West Broad Street Columbus, OH 43222 1000 N. Keowee Street Dayton, OH 45404 444 West Third Street Dayton, Ohio 45402	(937) 258-2000 (614) 387-0588 (937) 528-5200	http://www.daytonreachout .org/ https://drc.ohio.gov/reentry- coalition https://kroc.salvationarmy. org/ http://www.sinclair.edu/ser vices/basics/academic- advising/career-advising/
Reach Out of Montgomery County/Bettman Charitable Pharmacy Reentry Collaborative Salvation Army Sinclair Community College	Pediatrics Health clinic Pharmaceutical assistance for low income individuals Assistance for those with criminal records: Education Family services Health services Substance abuse servcies Recovery services Job training Mentorship Housing Fitness, Education, Job Training, Seniors Employment assistance services Resume assistance Job search assistance Behavioral health & wellness Adult day programs Residential services	45409 25 E. Foraker St. Dayton, OH 45409 770 West Broad Street Columbus, OH 43222 1000 N. Keowee Street Dayton, OH 45404 444 West Third Street Dayton, Ohio 45402 1616 West Main St. Louisville,	(937) 258-2000 (614) 387-0588 (937) 528-5200 (937) 512-3700	https://drc.ohio.gov/reentry.coalition https://kroc.salvationarmy.org/ http://www.sinclair.edu/services/basics/academicadvising/career-advising/
Reach Out of Montgomery County/Bettman Charitable Pharmacy Reentry Collaborative Salvation Army	Pediatrics Health clinic Pharmaceutical assistance for low income individuals Assistance for those with criminal records: Education Family services Health services Substance abuse servcies Recovery services Job training Mentorship Housing Fitness, Education, Job Training, Seniors Employment assistance services Resume assistance Job search assistance Behavioral health & wellness Adult day programs Residential services Developmental disability services	45409 25 E. Foraker St. Dayton, OH 45409 770 West Broad Street Columbus, OH 43222 1000 N. Keowee Street Dayton, OH 45404 444 West Third Street Dayton, Ohio 45402	(937) 258-2000 (614) 387-0588 (937) 528-5200	http://www.daytonreachout .org/ https://drc.ohio.gov/reentry- coalition https://kroc.salvationarmy. org/ http://www.sinclair.edu/ser vices/basics/academic- advising/career-advising/
Reach Out of Montgomery County/Bettman Charitable Pharmacy Reentry Collaborative Salvation Army Sinclair Community College	Pediatrics Health clinic Pharmaceutical assistance for low income individuals Assistance for those with criminal records: Education Family services Health services Substance abuse servcies Recovery services Job training Mentorship Housing Fitness, Education, Job Training, Seniors Employment assistance services Resume assistance Job search assistance Behavioral health & wellness Adult day programs Residential services Developmental disability services Mental health services	45409 25 E. Foraker St. Dayton, OH 45409 770 West Broad Street Columbus, OH 43222 1000 N. Keowee Street Dayton, OH 45404 444 West Third Street Dayton, Ohio 45402 1616 West Main St. Louisville,	(937) 258-2000 (614) 387-0588 (937) 528-5200 (937) 512-3700	https://drc.ohio.gov/reentry.coalition https://kroc.salvationarmy.org/ http://www.sinclair.edu/services/basics/academicadvising/career-advising/
Reach Out of Montgomery County/Bettman Charitable Pharmacy Reentry Collaborative Salvation Army Sinclair Community College	Pediatrics Health clinic Pharmaceutical assistance for low income individuals Assistance for those with criminal records: Education Family services Health services Substance abuse servcies Recovery services Job training Mentorship Housing Fitness, Education, Job Training, Seniors Employment assistance services Resume assistance Job search assistance Behavioral health & wellness Adult day programs Residential services Developmental disability services Mental health services Social services center	45409 25 E. Foraker St. Dayton, OH 45409 770 West Broad Street Columbus, OH 43222 1000 N. Keowee Street Dayton, OH 45404 444 West Third Street Dayton, Ohio 45402 1616 West Main St. Louisville,	(937) 258-2000 (614) 387-0588 (937) 528-5200 (937) 512-3700	https://drc.ohio.gov/reentry.coalition https://kroc.salvationarmy.org/ http://www.sinclair.edu/services/basics/academicadvising/career-advising/
Reach Out of Montgomery County/Bettman Charitable Pharmacy Reentry Collaborative Salvation Army Sinclair Community College	Pediatrics Health clinic Pharmaceutical assistance for low income individuals Assistance for those with criminal records: Education Family services Health services Substance abuse servcies Recovery services Job training Mentorship Housing Fitness, Education, Job Training, Seniors Employment assistance services Resume assistance Job search assistance Behavioral health & wellness Adult day programs Residential services Developmental disability services Mental health services Social services center Youth services	45409 25 E. Foraker St. Dayton, OH 45409 770 West Broad Street Columbus, OH 43222 1000 N. Keowee Street Dayton, OH 45404 444 West Third Street Dayton, Ohio 45402 1616 West Main St. Louisville,	(937) 258-2000 (614) 387-0588 (937) 528-5200 (937) 512-3700	https://drc.ohio.gov/reentry.coalition https://kroc.salvationarmy.org/ http://www.sinclair.edu/services/basics/academicadvising/career-advising/
Reach Out of Montgomery County/Bettman Charitable Pharmacy Reentry Collaborative Salvation Army Sinclair Community College	Pediatrics Health clinic Pharmaceutical assistance for low income individuals Assistance for those with criminal records: Education Family services Health services Substance abuse servcies Recovery services Job training Mentorship Housing Fitness, Education, Job Training, Seniors Employment assistance services Resume assistance Job search assistance Behavioral health & wellness Adult day programs Residential services Developmental disability services Mental health services Social services center Youth services Counseling	45409 25 E. Foraker St. Dayton, OH 45409 770 West Broad Street Columbus, OH 43222 1000 N. Keowee Street Dayton, OH 45404 444 West Third Street Dayton, Ohio 45402 1616 West Main St. Louisville, OH 44641	(937) 258-2000 (614) 387-0588 (937) 528-5200 (937) 512-3700	https://drc.ohio.gov/reentry.coalition https://kroc.salvationarmy.org/ http://www.sinclair.edu/ser vices/basics/academic- advising/career-advising/ https://www.independentp athways.com/
Reach Out of Montgomery County/Bettman Charitable Pharmacy Reentry Collaborative Salvation Army Sinclair Community College Star Pathways, LLC	Pediatrics Health clinic Pharmaceutical assistance for low income individuals Assistance for those with criminal records: Education Family services Health services Substance abuse servcies Recovery services Job training Mentorship Housing Fitness, Education, Job Training, Seniors Employment assistance services Resume assistance Job search assistance Behavioral health & wellness Adult day programs Residential services Developmental disability services Mental health services Social services center Youth services Counseling Support groups	45409 25 E. Foraker St. Dayton, OH 45409 770 West Broad Street Columbus, OH 43222 1000 N. Keowee Street Dayton, OH 45404 444 West Third Street Dayton, Ohio 45402 1616 West Main St. Louisville, OH 44641 3320 W Third St, Dayton, OH	(937) 258-2000 (614) 387-0588 (937) 528-5200 (937) 512-3700 (330) 871-8127	http://www.daytonreachout.org/ https://drc.ohio.gov/reentry.coalition https://kroc.salvationarmy.org/ http://www.sinclair.edu/services/basics/academicadvising/career-advising/ https://www.independentpathways.com/
Reach Out of Montgomery County/Bettman Charitable Pharmacy Reentry Collaborative Salvation Army Sinclair Community College	Pediatrics Health clinic Pharmaceutical assistance for low income individuals Assistance for those with criminal records: Education Family services Health services Substance abuse servcies Recovery services Job training Mentorship Housing Fitness, Education, Job Training, Seniors Employment assistance services Resume assistance Job search assistance Behavioral health & wellness Adult day programs Residential services Developmental disability services Mental health services Social services center Youth services Counseling Support groups Therapy	45409 25 E. Foraker St. Dayton, OH 45409 770 West Broad Street Columbus, OH 43222 1000 N. Keowee Street Dayton, OH 45404 444 West Third Street Dayton, Ohio 45402 1616 West Main St. Louisville, OH 44641	(937) 258-2000 (614) 387-0588 (937) 528-5200 (937) 512-3700	https://drc.ohio.gov/reentry.coalition https://kroc.salvationarmy.org/ http://www.sinclair.edu/ser vices/basics/academic- advising/career-advising/ https://www.independentp athways.com/
Reach Out of Montgomery County/Bettman Charitable Pharmacy Reentry Collaborative Salvation Army Sinclair Community College Star Pathways, LLC	Pediatrics Health clinic Pharmaceutical assistance for low income individuals Assistance for those with criminal records: Education Family services Health services Substance abuse servcies Recovery services Job training Mentorship Housing Fitness, Education, Job Training, Seniors Employment assistance services Resume assistance Job search assistance Behavioral health & wellness Adult day programs Residential services Developmental disability services Mental health services Social services center Youth services Counseling Support groups	45409 25 E. Foraker St. Dayton, OH 45409 770 West Broad Street Columbus, OH 43222 1000 N. Keowee Street Dayton, OH 45404 444 West Third Street Dayton, Ohio 45402 1616 West Main St. Louisville, OH 44641 3320 W Third St, Dayton, OH	(937) 258-2000 (614) 387-0588 (937) 528-5200 (937) 512-3700 (330) 871-8127	http://www.daytonreachout.org/ https://drc.ohio.gov/reentry.coalition https://kroc.salvationarmy.org/ http://www.sinclair.edu/services/basics/academicadvising/career-advising/ https://www.independentpathways.com/
Reach Out of Montgomery County/Bettman Charitable Pharmacy Reentry Collaborative Salvation Army Sinclair Community College Star Pathways, LLC	Pediatrics Health clinic Pharmaceutical assistance for low income individuals Assistance for those with criminal records: Education Family services Health services Substance abuse servcies Recovery services Job training Mentorship Housing Fitness, Education, Job Training, Seniors Employment assistance services Resume assistance Job search assistance Behavioral health & wellness Adult day programs Residential services Developmental disability services Mental health services Social services center Youth services Counseling Support groups Therapy Food pantry	45409 25 E. Foraker St. Dayton, OH 45409 770 West Broad Street Columbus, OH 43222 1000 N. Keowee Street Dayton, OH 45404 444 West Third Street Dayton, Ohio 45402 1616 West Main St. Louisville, OH 44641 3320 W Third St, Dayton, OH	(937) 258-2000 (614) 387-0588 (937) 528-5200 (937) 512-3700 (330) 871-8127	http://www.daytonreachout.org/ https://drc.ohio.gov/reentry.coalition https://kroc.salvationarmy.org/ http://www.sinclair.edu/services/basics/academicadvising/career-advising/ https://www.independentpathways.com/

	Fitness center			
	Parks and park districts			
	Senior classes	333 James E. Bohanan Drive •		http://vandaliaohio.org/recr
Vandalia Parks & Recreation Center	Youth classes	Vandalia, OH 45377	(937) 898-5891	eation/
Variation 1 and a restriction 5 onto	After school programs	Tanadia, 511 15511	(00.) 000 000.	oution,
	Summer programs			https://www.facebook.com/
	Community education			pg/West-Dayton-Strong-
	Nutrition resources			1764856976864950/com
West Dayton Strong	Youth services	Dayton, OH 45402	(937) 223-5201	munity/
	Faith-based community	125 N Wilkinson St, Dayton, OH		http://westminsterdayton.o
Westminster Presbyterian Church	Church	45402	(937) 223-7285	rg/
	YMCA		(***) == * := **	
	Diabetes Prevention			
	Community center			
	Fitness center			
	Community health center			
	Senior center			
	Community education			
	Childcare			
		110 W. First Chroat Cuita 200		https://www.doutom.maga
	Nutrition resource	118 W. First Street Suite 300		https://www.daytonymca.or
YMCA	Recreation center	Dayton, OH 45402	(937) 223-5201	<u>a/</u>
	YMCA			
	Diabetes Prevention			1
	Community center			
	Fitness center			
	Community health center Senior center			
	Community education			
	Childcare			
	Nutrition resource	118 W. First St., Suite 300		
YMCA of Greater Dayton	Recreation center	Dayton, OH 45402	(937) 223-5201	www.ymcaonline.org
		, , , , , , , , , , , , , , , , , , , ,	,	http://www.mcohio.org/dep
				artments/human_services
				planning and developm
		1133 S. Edwin C. Moses Blvd.		ent/youth_resource_center
Youth Resource Name Center	Variety of workshops	Dayton OH 45404	(937) 496-7987	.php
	P	rahla Caunty		
		reble County		
Resource Name	Description	Address	Phone Number	Website
Resource Name			Phone Number	Website
Resource Name		Address Preble County Service Center	Phone Number	Website
	Description	Address Preble County Service Center 101 N. Barron St Eaton, OH		
Resource Name American Red Cross	Description Emergency support services	Address Preble County Service Center	Phone Number (937) 456-5494	Website redcross.org
	Description Emergency support services Emergency Services	Address Preble County Service Center 101 N. Barron St Eaton, OH		
	Description Emergency support services Emergency Services Metropolitan Housing Authority	Address Preble County Service Center 101 N. Barron St Eaton, OH		
	Emergency support services Emergency Services Metropolitan Housing Authority Home Counseling Assistance	Address Preble County Service Center 101 N. Barron St Eaton, OH		
	Emergency support services Emergency Services Metropolitan Housing Authority Home Counseling Assistance Transportation/Elderly Services	Address Preble County Service Center 101 N. Barron St Eaton, OH 45320		
	Emergency support services Emergency Services Metropolitan Housing Authority Home Counseling Assistance	Address Preble County Service Center 101 N. Barron St Eaton, OH		
	Emergency support services Emergency Services Metropolitan Housing Authority Home Counseling Assistance Transportation/Elderly Services	Address Preble County Service Center 101 N. Barron St Eaton, OH 45320		
American Red Cross	Emergency support services Emergency Services Emergency Services Metropolitan Housing Authority Home Counseling Assistance Transportation/Elderly Services Utility Assistance (HEAP / PIPP+)	Address Preble County Service Center 101 N. Barron St Eaton, OH 45320 304 Eaton Lewisburg Rd Eaton,	(937) 456-5494	redcross.org
American Red Cross	Emergency support services Emergency Services Metropolitan Housing Authority Home Counseling Assistance Transportation/Elderly Services Utility Assistance (HEAP / PIPP+) Weatherization Senior services	Address Preble County Service Center 101 N. Barron St Eaton, OH 45320 304 Eaton Lewisburg Rd Eaton,	(937) 456-5494	redcross.org
American Red Cross	Emergency support services Emergency Services Metropolitan Housing Authority Home Counseling Assistance Transportation/Elderly Services Utility Assistance (HEAP / PIPP+) Weatherization Senior services Transportation	Address Preble County Service Center 101 N. Barron St Eaton, OH 45320 304 Eaton Lewisburg Rd Eaton,	(937) 456-5494	redcross.org
American Red Cross	Emergency support services Emergency Services Emergency Services Metropolitan Housing Authority Home Counseling Assistance Transportation/Elderly Services Utility Assistance (HEAP / PIPP+) Weatherization Senior services Transportation Home repairs	Address Preble County Service Center 101 N. Barron St Eaton, OH 45320 304 Eaton Lewisburg Rd Eaton, OH 45320	(937) 456-5494	redcross.org https://miamivalleycap.org/
American Red Cross Community Action Partnership	Emergency support services Emergency Services Metropolitan Housing Authority Home Counseling Assistance Transportation/Elderly Services Utility Assistance (HEAP / PIPP+) Weatherization Senior services Transportation Home repairs Healthcare referrals	Address Preble County Service Center 101 N. Barron St Eaton, OH 45320 304 Eaton Lewisburg Rd Eaton, OH 45320 800 E St Clair St, Eaton, OH	(937) 456-5494 (937) 456-2800	https://miamivalleycap.org/
American Red Cross	Emergency support services Emergency Services Emergency Services Metropolitan Housing Authority Home Counseling Assistance Transportation/Elderly Services Utility Assistance (HEAP / PIPP+) Weatherization Senior services Transportation Home repairs	Address Preble County Service Center 101 N. Barron St Eaton, OH 45320 304 Eaton Lewisburg Rd Eaton, OH 45320	(937) 456-5494	redcross.org https://miamivalleycap.org/
American Red Cross Community Action Partnership	Emergency support services Emergency Services Metropolitan Housing Authority Home Counseling Assistance Transportation/Elderly Services Utility Assistance (HEAP / PIPP+) Weatherization Senior services Transportation Home repairs Healthcare referrals	Address Preble County Service Center 101 N. Barron St Eaton, OH 45320 304 Eaton Lewisburg Rd Eaton, OH 45320 800 E St Clair St, Eaton, OH 45320	(937) 456-5494 (937) 456-2800	https://miamivalleycap.org/ http://www.prebleseniorce nter.org/
American Red Cross Community Action Partnership	Emergency support services Emergency Services Metropolitan Housing Authority Home Counseling Assistance Transportation/Elderly Services Utility Assistance (HEAP / PIPP+) Weatherization Senior services Transportation Home repairs Healthcare referrals	Address Preble County Service Center 101 N. Barron St Eaton, OH 45320 304 Eaton Lewisburg Rd Eaton, OH 45320 800 E St Clair St, Eaton, OH	(937) 456-5494 (937) 456-2800	https://miamivalleycap.org/
American Red Cross Community Action Partnership Council on Aging	Emergency support services Emergency Services Emergency Services Metropolitan Housing Authority Home Counseling Assistance Transportation/Elderly Services Utility Assistance (HEAP / PIPP+) Weatherization Senior services Transportation Home repairs Healthcare referrals Senior activity center	Address Preble County Service Center 101 N. Barron St Eaton, OH 45320 304 Eaton Lewisburg Rd Eaton, OH 45320 800 E St Clair St, Eaton, OH 45320 200 Eaton Lewisburg Rd,	(937) 456-5494 (937) 456-2800 (937) 456-4947	https://miamivalleycap.org/ http://www.prebleseniorce nter.org/ http://www.prebledd.org/in
American Red Cross Community Action Partnership	Emergency support services Emergency Services Emergency Services Metropolitan Housing Authority Home Counseling Assistance Transportation/Elderly Services Utility Assistance (HEAP / PIPP+) Weatherization Senior services Transportation Home repairs Healthcare referrals Senior activity center Development disability services	Address Preble County Service Center 101 N. Barron St Eaton, OH 45320 304 Eaton Lewisburg Rd Eaton, OH 45320 800 E St Clair St, Eaton, OH 45320	(937) 456-5494 (937) 456-2800	https://miamivalleycap.org/ http://www.prebleseniorce nter.org/ http://www.prebledd.org/in dex.php?page=contact-us
American Red Cross Community Action Partnership Council on Aging	Emergency support services Emergency Services Emergency Services Metropolitan Housing Authority Home Counseling Assistance Transportation/Elderly Services Utility Assistance (HEAP / PIPP+) Weatherization Senior services Transportation Home repairs Healthcare referrals Senior activity center Development disability services Pregnancy services	Address Preble County Service Center 101 N. Barron St Eaton, OH 45320 304 Eaton Lewisburg Rd Eaton, OH 45320 800 E St Clair St, Eaton, OH 45320 200 Eaton Lewisburg Rd,	(937) 456-5494 (937) 456-2800 (937) 456-4947	https://miamivalleycap.org/ http://www.prebleseniorce nter.org/ http://www.prebledd.org/in dex.php?page=contact-us http://www.helpmegrow.oh
American Red Cross Community Action Partnership Council on Aging	Emergency support services Emergency Services Metropolitan Housing Authority Home Counseling Assistance Transportation/Elderly Services Utility Assistance (HEAP / PIPP+) Weatherization Senior services Transportation Home repairs Healthcare referrals Senior activity center Development disability services Pregnancy services Parenting advocacy	Address Preble County Service Center 101 N. Barron St Eaton, OH 45320 304 Eaton Lewisburg Rd Eaton, OH 45320 800 E St Clair St, Eaton, OH 45320 200 Eaton Lewisburg Rd, Eaton, OH 45320	(937) 456-5494 (937) 456-2800 (937) 456-4947	https://miamivalleycap.org/ http://www.prebleseniorce nter.org/ http://www.prebledd.org/in dex.php?page=contact-us http://www.helpmegrow.oh io.gov/aboutus/Finding%2
American Red Cross Community Action Partnership Council on Aging Department of Developmental Disability	Emergency support services Emergency Services Metropolitan Housing Authority Home Counseling Assistance Transportation/Elderly Services Utility Assistance (HEAP / PIPP+) Weatherization Senior services Transportation Home repairs Healthcare referrals Senior activity center Development disability services Parenting advocacy Childhood development	Address Preble County Service Center 101 N. Barron St Eaton, OH 45320 304 Eaton Lewisburg Rd Eaton, OH 45320 800 E St Clair St, Eaton, OH 45320 200 Eaton Lewisburg Rd, Eaton, OH 45320 246 North High Street, 5th	(937) 456-5494 (937) 456-2800 (937) 456-4947 (937) 456-5891	https://miamivalleycap.org/ http://www.prebleseniorce nter.org/ http://www.prebledd.org/in dex.php?page=contact-us http://www.helpmegrow.oh io.gov/aboutus/Finding%2 OHelp%20Me%20Grow/Pr
American Red Cross Community Action Partnership Council on Aging Department of Developmental Disability	Emergency support services Emergency Services Metropolitan Housing Authority Home Counseling Assistance Transportation/Elderly Services Utility Assistance (HEAP / PIPP+) Weatherization Senior services Transportation Home repairs Healthcare referrals Senior activity center Development disability services Pregnancy services Parenting advocacy Childhood development Community education	Address Preble County Service Center 101 N. Barron St Eaton, OH 45320 304 Eaton Lewisburg Rd Eaton, OH 45320 800 E St Clair St, Eaton, OH 45320 200 Eaton Lewisburg Rd, Eaton, OH 45320	(937) 456-5494 (937) 456-2800 (937) 456-4947	https://miamivalleycap.org/ http://www.prebleseniorce nter.org/ http://www.prebledd.org/in dex.php?page=contact-us http://www.helpmegrow.oh io.gov/aboutus/Finding%2
American Red Cross Community Action Partnership Council on Aging Department of Developmental Disability	Emergency support services Emergency Services Metropolitan Housing Authority Home Counseling Assistance Transportation/Elderly Services Utility Assistance (HEAP / PIPP+) Weatherization Senior services Transportation Home repairs Healthcare referrals Senior activity center Development disability services Pregnancy services Parenting advocacy Childhood development Community education Family services	Address Preble County Service Center 101 N. Barron St Eaton, OH 45320 304 Eaton Lewisburg Rd Eaton, OH 45320 800 E St Clair St, Eaton, OH 45320 200 Eaton Lewisburg Rd, Eaton, OH 45320 246 North High Street, 5th	(937) 456-5494 (937) 456-2800 (937) 456-4947 (937) 456-5891	https://miamivalleycap.org/ http://www.prebleseniorce nter.org/ http://www.prebledd.org/in dex.php?page=contact-us http://www.helpmegrow.oh io.gov/aboutus/Finding%2 OHelp%20Me%20Grow/Pr
American Red Cross Community Action Partnership Council on Aging Department of Developmental Disability	Emergency support services Emergency Services Metropolitan Housing Authority Home Counseling Assistance Transportation/Elderly Services Utility Assistance (HEAP / PIPP+) Weatherization Senior services Transportation Home repairs Healthcare referrals Senior activity center Development disability services Pregnancy services Parenting advocacy Childhood development Community education Family services SNAP	Address Preble County Service Center 101 N. Barron St Eaton, OH 45320 304 Eaton Lewisburg Rd Eaton, OH 45320 800 E St Clair St, Eaton, OH 45320 200 Eaton Lewisburg Rd, Eaton, OH 45320 246 North High Street, 5th	(937) 456-5494 (937) 456-2800 (937) 456-4947 (937) 456-5891	https://miamivalleycap.org/ http://www.prebleseniorce nter.org/ http://www.prebledd.org/in dex.php?page=contact-us http://www.helpmegrow.oh io.gov/aboutus/Finding%2 OHelp%20Me%20Grow/Pr ebleCounty.aspx
American Red Cross Community Action Partnership Council on Aging Department of Developmental Disability	Emergency support services Emergency Services Metropolitan Housing Authority Home Counseling Assistance Transportation/Elderly Services Utility Assistance (HEAP / PIPP+) Weatherization Senior services Transportation Home repairs Healthcare referrals Senior activity center Development disability services Pregnancy services Parenting advocacy Childhood development Community education Family services	Address Preble County Service Center 101 N. Barron St Eaton, OH 45320 304 Eaton Lewisburg Rd Eaton, OH 45320 800 E St Clair St, Eaton, OH 45320 200 Eaton Lewisburg Rd, Eaton, OH 45320 246 North High Street, 5th	(937) 456-5494 (937) 456-2800 (937) 456-4947 (937) 456-5891	https://miamivalleycap.org/ http://www.prebleseniorce nter.org/ http://www.prebledd.org/in dex.php?page=contact-us http://www.helpmegrow.oh io.gov/aboutus/Finding%2 OHelp%20Me%20Grow/Pr
American Red Cross Community Action Partnership Council on Aging Department of Developmental Disability	Emergency support services Emergency Services Metropolitan Housing Authority Home Counseling Assistance Transportation/Elderly Services Utility Assistance (HEAP / PIPP+) Weatherization Senior services Transportation Home repairs Healthcare referrals Senior activity center Development disability services Pregnancy services Parenting advocacy Childhood development Community education Family services SNAP Medicaid	Address Preble County Service Center 101 N. Barron St Eaton, OH 45320 304 Eaton Lewisburg Rd Eaton, OH 45320 800 E St Clair St, Eaton, OH 45320 200 Eaton Lewisburg Rd, Eaton, OH 45320 246 North High Street, 5th	(937) 456-5494 (937) 456-2800 (937) 456-4947 (937) 456-5891	https://miamivalleycap.org/ http://www.prebleseniorce nter.org/ http://www.prebledd.org/in dex.php?page=contact-us http://www.helpmegrow.oh io.gov/aboutus/Finding%2 OHelp%20Me%20Grow/Pr ebleCounty.aspx
American Red Cross Community Action Partnership Council on Aging Department of Developmental Disability	Emergency support services Emergency Services Metropolitan Housing Authority Home Counseling Assistance Transportation/Elderly Services Utility Assistance (HEAP / PIPP+) Weatherization Senior services Transportation Home repairs Healthcare referrals Senior activity center Development disability services Pregnancy services Parenting advocacy Childhood development Community education Family services SNAP Medicaid Healthy Start	Preble County Service Center 101 N. Barron St Eaton, OH 45320 304 Eaton Lewisburg Rd Eaton, OH 45320 800 E St Clair St, Eaton, OH 45320 200 Eaton Lewisburg Rd, Eaton, OH 45320 246 North High Street, 5th Floor, Columbus, Ohio 43215	(937) 456-5494 (937) 456-2800 (937) 456-4947 (937) 456-5891	http://www.prebleseniorce nter.org/ http://www.prebledd.org/in dex.php?page=contact-us http://www.helpmegrow.oh io.gov/aboutus/Finding%2 OHelp%20Me%20Grow/Pr ebleCounty.aspx http://www.prebco.org/Pre ble County Commissione
American Red Cross Community Action Partnership Council on Aging Department of Developmental Disability Help Me Grow	Emergency support services Emergency Services Metropolitan Housing Authority Home Counseling Assistance Transportation/Elderly Services Utility Assistance (HEAP / PIPP+) Weatherization Senior services Transportation Home repairs Healthcare referrals Senior activity center Development disability services Pregnancy services Parenting advocacy Childhood development Community education Family services SNAP Medicaid Healthy Start Employment assistance	Address Preble County Service Center 101 N. Barron St Eaton, OH 45320 304 Eaton Lewisburg Rd Eaton, OH 45320 800 E St Clair St, Eaton, OH 45320 200 Eaton Lewisburg Rd, Eaton, OH 45320 246 North High Street, 5th Floor, Columbus, Ohio 43215	(937) 456-5494 (937) 456-2800 (937) 456-4947 (937) 456-5891 (937) 612-3322	https://miamivalleycap.org/ http://www.prebleseniorce nter.org/ http://www.prebledd.org/in dex.php?page=contact-us http://www.helpmegrow.oh io.gov/aboutus/Finding%2 OHelp%20Me%20Grow/Pr ebleCounty.aspx http://www.prebco.org/Pre ble County Commissione rs Job and Family Servi
American Red Cross Community Action Partnership Council on Aging Department of Developmental Disability	Emergency support services Emergency Services Metropolitan Housing Authority Home Counseling Assistance Transportation/Elderly Services Utility Assistance (HEAP / PIPP+) Weatherization Senior services Transportation Home repairs Healthcare referrals Senior activity center Development disability services Pregnancy services Parenting advocacy Childhood development Community education Family services SNAP Medicaid Healthy Start	Address Preble County Service Center 101 N. Barron St Eaton, OH 45320 304 Eaton Lewisburg Rd Eaton, OH 45320 800 E St Clair St, Eaton, OH 45320 200 Eaton Lewisburg Rd, Eaton, OH 45320 246 North High Street, 5th Floor, Columbus, Ohio 43215	(937) 456-5494 (937) 456-2800 (937) 456-4947 (937) 456-5891	https://miamivalleycap.org/ http://www.prebleseniorce nter.org/ http://www.prebledd.org/in dex.php?page=contact-us http://www.helpmegrow.oh io.gov/aboutus/Finding%2 OHelp%20Me%20Grow/Pr ebleCounty.aspx http://www.prebco.org/Pre ble County Commissione rs Job and Family Servi ces.htm
American Red Cross Community Action Partnership Council on Aging Department of Developmental Disability Help Me Grow Job and Family Services	Emergency support services Emergency Services Metropolitan Housing Authority Home Counseling Assistance Transportation/Elderly Services Utility Assistance (HEAP / PIPP+) Weatherization Senior services Transportation Home repairs Healthcare referrals Senior activity center Development disability services Pregnancy services Parenting advocacy Childhood development Community education Family services SNAP Medicaid Healthy Start Employment assistance Childcare	Preble County Service Center 101 N. Barron St Eaton, OH 45320 304 Eaton Lewisburg Rd Eaton, OH 45320 800 E St Clair St, Eaton, OH 45320 200 Eaton Lewisburg Rd, Eaton, OH 45320 246 North High Street, 5th Floor, Columbus, Ohio 43215 1500 Park Ave, Eaton, OH 45320 450-F, Washington Jackson Rd,	(937) 456-5494 (937) 456-2800 (937) 456-4947 (937) 456-5891 (937) 612-3322	https://miamivalleycap.org/ http://www.prebleseniorce nter.org/ http://www.prebledd.org/in dex.php?page=contact-us http://www.helpmegrow.oh io.gov/aboutus/Finding%2 OHelp%20Me%20Grow/Pr ebleCounty.aspx http://www.prebco.org/Pre ble County Commissione rs Job and Family Servi ces.htm http://ketteringhealth.org/e
American Red Cross Community Action Partnership Council on Aging Department of Developmental Disability Help Me Grow	Emergency support services Emergency Services Metropolitan Housing Authority Home Counseling Assistance Transportation/Elderly Services Utility Assistance (HEAP / PIPP+) Weatherization Senior services Transportation Home repairs Healthcare referrals Senior activity center Development disability services Pregnancy services Parenting advocacy Childhood development Community education Family services SNAP Medicaid Healthy Start Employment assistance Childcare Emergency health care services	Address Preble County Service Center 101 N. Barron St Eaton, OH 45320 304 Eaton Lewisburg Rd Eaton, OH 45320 800 E St Clair St, Eaton, OH 45320 200 Eaton Lewisburg Rd, Eaton, OH 45320 246 North High Street, 5th Floor, Columbus, Ohio 43215	(937) 456-5494 (937) 456-2800 (937) 456-4947 (937) 456-5891 (937) 612-3322	https://miamivalleycap.org/ http://www.prebleseniorce nter.org/ http://www.prebledd.org/in dex.php?page=contact-us http://www.helpmegrow.oh io.gov/aboutus/Finding%2 OHelp%20Me%20Grow/Pr ebleCounty.aspx http://www.prebco.org/Pre ble County Commissione rs Job and Family Servi ces.htm
American Red Cross Community Action Partnership Council on Aging Department of Developmental Disability Help Me Grow Job and Family Services	Emergency support services Emergency Services Metropolitan Housing Authority Home Counseling Assistance Transportation/Elderly Services Utility Assistance (HEAP / PIPP+) Weatherization Senior services Transportation Home repairs Healthcare referrals Senior activity center Development disability services Pregnancy services Parenting advocacy Childhood development Community education Family services SNAP Medicaid Healthy Start Employment assistance Childcare	Preble County Service Center 101 N. Barron St Eaton, OH 45320 304 Eaton Lewisburg Rd Eaton, OH 45320 800 E St Clair St, Eaton, OH 45320 200 Eaton Lewisburg Rd, Eaton, OH 45320 246 North High Street, 5th Floor, Columbus, Ohio 43215 1500 Park Ave, Eaton, OH 45320 450-F, Washington Jackson Rd,	(937) 456-5494 (937) 456-2800 (937) 456-4947 (937) 456-5891 (937) 612-3322	https://miamivalleycap.org/ http://www.prebleseniorce nter.org/ http://www.prebledd.org/in dex.php?page=contact-us http://www.helpmegrow.oh io.gov/aboutus/Finding%2 OHelp%20Me%20Grow/Pr ebleCounty.aspx http://www.prebco.org/Pre ble County Commissione rs_Job_and_Family_Servi ces.htm http://ketteringhealth.org/e
American Red Cross Community Action Partnership Council on Aging Department of Developmental Disability Help Me Grow Job and Family Services	Emergency support services Emergency Services Metropolitan Housing Authority Home Counseling Assistance Transportation/Elderly Services Utility Assistance (HEAP / PIPP+) Weatherization Senior services Transportation Home repairs Healthcare referrals Senior activity center Development disability services Pregnancy services Parenting advocacy Childhood development Community education Family services SNAP Medicaid Healthy Start Employment assistance Childcare Emergency health care services	Preble County Service Center 101 N. Barron St Eaton, OH 45320 304 Eaton Lewisburg Rd Eaton, OH 45320 800 E St Clair St, Eaton, OH 45320 200 Eaton Lewisburg Rd, Eaton, OH 45320 246 North High Street, 5th Floor, Columbus, Ohio 43215 1500 Park Ave, Eaton, OH 45320 450-F, Washington Jackson Rd,	(937) 456-5494 (937) 456-2800 (937) 456-4947 (937) 456-5891 (937) 612-3322	https://miamivalleycap.org/ http://www.prebleseniorce nter.org/ http://www.prebledd.org/in dex.php?page=contact-us http://www.helpmegrow.oh io.gov/aboutus/Finding%2 OHelp%20Me%20Grow/Pr ebleCounty.aspx http://www.prebco.org/Pre ble County Commissione rs Job and Family Servi ces.htm http://ketteringhealth.org/e
American Red Cross Community Action Partnership Council on Aging Department of Developmental Disability Help Me Grow Job and Family Services	Emergency support services Emergency Services Metropolitan Housing Authority Home Counseling Assistance Transportation/Elderly Services Utility Assistance (HEAP / PIPP+) Weatherization Senior services Transportation Home repairs Healthcare referrals Senior activity center Development disability services Pregnancy services Parenting advocacy Childhood development Community education Family services SNAP Medicaid Healthy Start Employment assistance Childcare Emergency health care services Mental health care Substance abuse prevention &	Preble County Service Center 101 N. Barron St Eaton, OH 45320 304 Eaton Lewisburg Rd Eaton, OH 45320 800 E St Clair St, Eaton, OH 45320 200 Eaton Lewisburg Rd, Eaton, OH 45320 246 North High Street, 5th Floor, Columbus, Ohio 43215 1500 Park Ave, Eaton, OH 45320 450-F, Washington Jackson Rd,	(937) 456-5494 (937) 456-2800 (937) 456-4947 (937) 456-5891 (937) 612-3322	https://miamivalleycap.org/ http://www.prebleseniorce nter.org/ http://www.prebledd.org/in dex.php?page=contact-us http://www.helpmegrow.oh io.gov/aboutus/Finding%2 OHelp%20Me%20Grow/Pr ebleCounty.aspx http://www.prebco.org/Pre ble County Commissione rs Job and Family Servi ces.htm http://ketteringhealth.org/e
American Red Cross Community Action Partnership Council on Aging Department of Developmental Disability Help Me Grow Job and Family Services Preble County Emergency Department	Emergency support services Emergency Services Metropolitan Housing Authority Home Counseling Assistance Transportation/Elderly Services Utility Assistance (HEAP / PIPP+) Weatherization Senior services Transportation Home repairs Healthcare referrals Senior activity center Development disability services Pregnancy services Parenting advocacy Childhood development Community education Family services SNAP Medicaid Healthy Start Employment assistance Childcare Emergency health care services Mental health care Substance abuse prevention & recovery	Address Preble County Service Center 101 N. Barron St Eaton, OH 45320 304 Eaton Lewisburg Rd Eaton, OH 45320 800 E St Clair St, Eaton, OH 45320 200 Eaton Lewisburg Rd, Eaton, OH 45320 246 North High Street, 5th Floor, Columbus, Ohio 43215 1500 Park Ave, Eaton, OH 45320 450-F, Washington Jackson Rd, Eaton, OH 45320	(937) 456-5494 (937) 456-2800 (937) 456-4947 (937) 456-5891 (937) 612-3322	https://miamivalleycap.org/ http://www.prebleseniorce nter.org/ http://www.prebledd.org/in dex.php?page=contact-us http://www.helpmegrow.oh io.gov/aboutus/Finding%2 OHelp%20Me%20Grow/Pr ebleCounty.aspx http://www.prebco.org/Pre ble County Commissione rs Job and Family Servi ces.htm http://ketteringhealth.org/e
American Red Cross Community Action Partnership Council on Aging Department of Developmental Disability Help Me Grow Job and Family Services	Emergency support services Emergency Services Metropolitan Housing Authority Home Counseling Assistance Transportation/Elderly Services Utility Assistance (HEAP / PIPP+) Weatherization Senior services Transportation Home repairs Healthcare referrals Senior activity center Development disability services Pregnancy services Parenting advocacy Childhood development Community education Family services SNAP Medicaid Healthy Start Employment assistance Childcare Emergency health care services Mental health care Substance abuse prevention &	Preble County Service Center 101 N. Barron St Eaton, OH 45320 304 Eaton Lewisburg Rd Eaton, OH 45320 800 E St Clair St, Eaton, OH 45320 200 Eaton Lewisburg Rd, Eaton, OH 45320 246 North High Street, 5th Floor, Columbus, Ohio 43215 1500 Park Ave, Eaton, OH 45320 450-F, Washington Jackson Rd,	(937) 456-5494 (937) 456-2800 (937) 456-4947 (937) 456-5891 (937) 612-3322	https://miamivalleycap.org/ http://www.prebleseniorce nter.org/ http://www.prebledd.org/in dex.php?page=contact-us http://www.helpmegrow.oh io.gov/aboutus/Finding%2 OHelp%20Me%20Grow/Pr ebleCounty.aspx http://www.prebco.org/Pre ble County Commissione rs Job and Family Servi ces.htm http://ketteringhealth.org/e

	1	I	ı	
	Blood pressure screening			
	Car seat program			
	Emergency preparedness			
	Environmental health and food safety			
	Flu clinic			
	Help Me Grow program			
	Immunizations			
	Prenatal clinic			
	Prescription drug drop box for disposal			
	Public health nursing			
	Reproductive Health clinic			
	Tuberculosis control			https://www.preblecountyh
Preble County Public Health Department	Women, Infants, and Children (WIC)	615 Hillcrest Drive, Eaton OH	(937) 472-0087	ealth.org/our-services
	"Mental health services			
	Addiction services	DO Dev 202 24724 Dt 427		
Samaritan Behavioral Health	Recovery/Rehab Crisis intervention services"	PO Box 267 2172A Rt. 127 North Eaton, OH 45320	(937) 456-1915	http://sbhihelp.org/
Samantan Benavioral Health	Non-profit organization	North Eaton, OH 45320	(937) 436-1913	nttp://sbriineip.org/
	Early childhood development			
	United Way			
	Community services	597 Hillcrest Drive Eaton, OH		http://dayton-
United Way Preble County Office	Community education	45320	(937) 456-7174	unitedway.org/
	, , , , , , , , , , , , , , , , , , , ,			
	Supplemental nutritious foods			
	Nutrition education and counseling at			
	WIC clinics			
	Basic health and nutrition screening			
	Breastfeeding education and support,			
	including a lactation consultant			
	Referral to prenatal care, pediatric			
	health care and other maternal and			
	child health and human service	615 Hillcrest Drive Eaton, OH		https://www.preblecountyh
Women, Infants & Children (WIC)	programs.	45320	(937) 472-0087	ealth.org/wic
	Child care resources	l		https://www.daytonymca.or
VMCA Brokle County	Exercise	450 Washington Jackson Rd,	(027) 472 2040	g/locations/preble-county-
YMCA Preble County	Nutrition	Eaton, OH 45320	(937) 472-2010	<u>ymca</u>
Resource Name	Description	Address	Phone Number	Website
Resource Name Big Brothers Big Sisters of Shelby &			Phone Number	Website https://www.bigbrobigsis-
	Description Mentoring services for at-risk youth	Address	Phone Number (937) 492-7611	
Big Brothers Big Sisters of Shelby &	Description Mentoring services for at-risk youth Primary care clinic	Address 121 E North St, Sidney, OH		https://www.bigbrobigsis-
Big Brothers Big Sisters of Shelby &	Description Mentoring services for at-risk youth Primary care clinic Dental clinics	Address 121 E North St, Sidney, OH		https://www.bigbrobigsis-
Big Brothers Big Sisters of Shelby & Drake County	Description Mentoring services for at-risk youth Primary care clinic Dental clinics Prescription programs	Address 121 E North St, Sidney, OH 45365		https://www.bigbrobigsis- shelbydarke.org/
Big Brothers Big Sisters of Shelby & Drake County Compassionate Care of Shelby County,	Description Mentoring services for at-risk youth Primary care clinic Dental clinics Prescription programs Lab draws	Address 121 E North St, Sidney, OH 45365 124 N Ohio Ave, Sidney, OH	(937) 492-7611	https://www.bigbrobigsis- shelbydarke.org/ http://welovecompassionat
Big Brothers Big Sisters of Shelby & Drake County	Description Mentoring services for at-risk youth Primary care clinic Dental clinics Prescription programs	Address 121 E North St, Sidney, OH 45365		https://www.bigbrobigsis- shelbydarke.org/
Big Brothers Big Sisters of Shelby & Drake County Compassionate Care of Shelby County,	Description Mentoring services for at-risk youth Primary care clinic Dental clinics Prescription programs Lab draws Referral services	Address 121 E North St, Sidney, OH 45365 124 N Ohio Ave, Sidney, OH	(937) 492-7611	https://www.bigbrobigsis- shelbydarke.org/ http://welovecompassionat ecare.com/
Big Brothers Big Sisters of Shelby & Drake County Compassionate Care of Shelby County,	Description Mentoring services for at-risk youth Primary care clinic Dental clinics Prescription programs Lab draws Referral services Disaster Services	Address 121 E North St, Sidney, OH 45365 124 N Ohio Ave, Sidney, OH	(937) 492-7611	https://www.bigbrobigsis-shelbydarke.org/ http://welovecompassionatecare.com/ https://www.salvationarmy
Big Brothers Big Sisters of Shelby & Drake County Compassionate Care of Shelby County,	Description Mentoring services for at-risk youth Primary care clinic Dental clinics Prescription programs Lab draws Referral services Disaster Services Emergency Financial Assistance	Address 121 E North St, Sidney, OH 45365 124 N Ohio Ave, Sidney, OH 45365	(937) 492-7611	https://www.bigbrobigsis- shelbydarke.org/ http://welovecompassionat ecare.com/ https://www.salvationarmy usa.org/usn/plugins/gdos
Big Brothers Big Sisters of Shelby & Drake County Compassionate Care of Shelby County, Inc.	Description Mentoring services for at-risk youth Primary care clinic Dental clinics Prescription programs Lab draws Referral services Disaster Services Emergency Financial Assistance Character Building Programs	Address 121 E North St, Sidney, OH 45365 124 N Ohio Ave, Sidney, OH 45365 419 Buckeye Ave, Sidney, OH	(937) 492-7611 (937) 492-9400	https://www.bigbrobigsis- shelbydarke.org/ http://welovecompassionat ecare.com/ https://www.salvationarmy usa.org/usn/plugins/gdos CenterSearch?query=sidn
Big Brothers Big Sisters of Shelby & Drake County Compassionate Care of Shelby County,	Description Mentoring services for at-risk youth Primary care clinic Dental clinics Prescription programs Lab draws Referral services Disaster Services Emergency Financial Assistance Character Building Programs Community Recreation Programs	Address 121 E North St, Sidney, OH 45365 124 N Ohio Ave, Sidney, OH 45365	(937) 492-7611	https://www.bigbrobigsis- shelbydarke.org/ http://welovecompassionat ecare.com/ https://www.salvationarmy usa.org/usn/plugins/gdos
Big Brothers Big Sisters of Shelby & Drake County Compassionate Care of Shelby County, Inc.	Description Mentoring services for at-risk youth Primary care clinic Dental clinics Prescription programs Lab draws Referral services Disaster Services Emergency Financial Assistance Character Building Programs Community Recreation Programs Emergency Preparedness	Address 121 E North St, Sidney, OH 45365 124 N Ohio Ave, Sidney, OH 45365 419 Buckeye Ave, Sidney, OH 45365	(937) 492-7611 (937) 492-9400	https://www.bigbrobigsis- shelbydarke.org/ http://welovecompassionat ecare.com/ https://www.salvationarmy usa.org/usn/plugins/gdos CenterSearch?query=sidn ey%20oh&mode=query_3
Big Brothers Big Sisters of Shelby & Drake County Compassionate Care of Shelby County, Inc. Salvation Army	Description Mentoring services for at-risk youth Primary care clinic Dental clinics Prescription programs Lab draws Referral services Disaster Services Emergency Financial Assistance Character Building Programs Community Recreation Programs	Address 121 E North St, Sidney, OH 45365 124 N Ohio Ave, Sidney, OH 45365 419 Buckeye Ave, Sidney, OH 45365 202 W Poplar St, Sidney, OH	(937) 492-7611 (937) 492-9400 (937) 492-8412	https://www.bigbrobigsis-shelbydarke.org/ http://welovecompassionatecare.com/ https://www.salvationarmyusa.org/usn/plugins/gdosCenterSearch?query=sidney%20oh&mode=query_3 http://www.shelbycountyhe
Big Brothers Big Sisters of Shelby & Drake County Compassionate Care of Shelby County, Inc.	Description Mentoring services for at-risk youth Primary care clinic Dental clinics Prescription programs Lab draws Referral services Disaster Services Emergency Financial Assistance Character Building Programs Community Recreation Programs Emergency Preparedness Environmental Health Services	Address 121 E North St, Sidney, OH 45365 124 N Ohio Ave, Sidney, OH 45365 419 Buckeye Ave, Sidney, OH 45365	(937) 492-7611 (937) 492-9400	https://www.bigbrobigsis-shelbydarke.org/ http://welovecompassionat ecare.com/ https://www.salvationarmy usa.org/usn/plugins/gdos CenterSearch?query=sidn ey%20oh&mode=query_3
Big Brothers Big Sisters of Shelby & Drake County Compassionate Care of Shelby County, Inc. Salvation Army	Description Mentoring services for at-risk youth Primary care clinic Dental clinics Prescription programs Lab draws Referral services Disaster Services Emergency Financial Assistance Character Building Programs Community Recreation Programs Emergency Preparedness Environmental Health Services WIC	Address 121 E North St, Sidney, OH 45365 124 N Ohio Ave, Sidney, OH 45365 419 Buckeye Ave, Sidney, OH 45365 202 W Poplar St, Sidney, OH	(937) 492-7611 (937) 492-9400 (937) 492-8412	https://www.bigbrobigsis-shelbydarke.org/ http://welovecompassionatecare.com/ https://www.salvationarmyusa.org/usn/plugins/gdosCenterSearch?query=sidney%20oh&mode=query_3 http://www.shelbycountyhe
Big Brothers Big Sisters of Shelby & Drake County Compassionate Care of Shelby County, Inc. Salvation Army	Description Mentoring services for at-risk youth Primary care clinic Dental clinics Prescription programs Lab draws Referral services Disaster Services Emergency Financial Assistance Character Building Programs Community Recreation Programs Emergency Preparedness Environmental Health Services WIC YMCA	Address 121 E North St, Sidney, OH 45365 124 N Ohio Ave, Sidney, OH 45365 419 Buckeye Ave, Sidney, OH 45365 202 W Poplar St, Sidney, OH	(937) 492-7611 (937) 492-9400 (937) 492-8412	https://www.bigbrobigsis-shelbydarke.org/ http://welovecompassionatecare.com/ https://www.salvationarmyusa.org/usn/plugins/gdosCenterSearch?query=sidney%20oh&mode=query_3 http://www.shelbycountyhe
Big Brothers Big Sisters of Shelby & Drake County Compassionate Care of Shelby County, Inc. Salvation Army	Description Mentoring services for at-risk youth Primary care clinic Dental clinics Prescription programs Lab draws Referral services Disaster Services Emergency Financial Assistance Character Building Programs Community Recreation Programs Emergency Preparedness Environmental Health Services WIC YMCA Community center	Address 121 E North St, Sidney, OH 45365 124 N Ohio Ave, Sidney, OH 45365 419 Buckeye Ave, Sidney, OH 45365 202 W Poplar St, Sidney, OH	(937) 492-7611 (937) 492-9400 (937) 492-8412	https://www.bigbrobigsis-shelbydarke.org/ http://welovecompassionatecare.com/ https://www.salvationarmyusa.org/usn/plugins/gdosCenterSearch?query=sidney%20oh&mode=query_3 http://www.shelbycountyhe
Big Brothers Big Sisters of Shelby & Drake County Compassionate Care of Shelby County, Inc. Salvation Army	Description Mentoring services for at-risk youth Primary care clinic Dental clinics Prescription programs Lab draws Referral services Disaster Services Emergency Financial Assistance Character Building Programs Community Recreation Programs Emergency Preparedness Environmental Health Services WIC YMCA Community center Fitness center	Address 121 E North St, Sidney, OH 45365 124 N Ohio Ave, Sidney, OH 45365 419 Buckeye Ave, Sidney, OH 45365 202 W Poplar St, Sidney, OH	(937) 492-7611 (937) 492-9400 (937) 492-8412	https://www.bigbrobigsis-shelbydarke.org/ http://welovecompassionatecare.com/ https://www.salvationarmyusa.org/usn/plugins/gdosCenterSearch?query=sidney%20oh&mode=query_3 http://www.shelbycountyhe
Big Brothers Big Sisters of Shelby & Drake County Compassionate Care of Shelby County, Inc. Salvation Army	Description Mentoring services for at-risk youth Primary care clinic Dental clinics Prescription programs Lab draws Referral services Disaster Services Emergency Financial Assistance Character Building Programs Community Recreation Programs Emergency Preparedness Environmental Health Services WIC YMCA Community center Fitness center Community health center	Address 121 E North St, Sidney, OH 45365 124 N Ohio Ave, Sidney, OH 45365 419 Buckeye Ave, Sidney, OH 45365 202 W Poplar St, Sidney, OH	(937) 492-7611 (937) 492-9400 (937) 492-8412	https://www.bigbrobigsis-shelbydarke.org/ http://welovecompassionatecare.com/ https://www.salvationarmyusa.org/usn/plugins/gdosCenterSearch?query=sidney%20oh&mode=query_3 http://www.shelbycountyhe
Big Brothers Big Sisters of Shelby & Drake County Compassionate Care of Shelby County, Inc. Salvation Army	Description Mentoring services for at-risk youth Primary care clinic Dental clinics Prescription programs Lab draws Referral services Disaster Services Emergency Financial Assistance Character Building Programs Community Recreation Programs Emergency Preparedness Environmental Health Services WIC YMCA Community center Fitness center Community health center Senior center Community education Childcare	Address 121 E North St, Sidney, OH 45365 124 N Ohio Ave, Sidney, OH 45365 419 Buckeye Ave, Sidney, OH 45365 202 W Poplar St, Sidney, OH 45365	(937) 492-7611 (937) 492-9400 (937) 492-8412	https://www.bigbrobigsis-shelbydarke.org/ http://welovecompassionatecare.com/ https://www.salvationarmyusa.org/usn/plugins/gdos CenterSearch?query=sidney%20oh&mode=query_3 http://www.shelbycountyhealthdept.org
Big Brothers Big Sisters of Shelby & Drake County Compassionate Care of Shelby County, Inc. Salvation Army Shelby County Health Department	Description Mentoring services for at-risk youth Primary care clinic Dental clinics Prescription programs Lab draws Referral services Disaster Services Emergency Financial Assistance Character Building Programs Community Recreation Programs Emergency Preparedness Environmental Health Services WIC YMCA Community center Fitness center Community health center Senior center Community education Childcare Nutrition resource	Address 121 E North St, Sidney, OH 45365 124 N Ohio Ave, Sidney, OH 45365 419 Buckeye Ave, Sidney, OH 45365 202 W Poplar St, Sidney, OH 45365 300 E Parkwood St, Sidney, OH	(937) 492-7611 (937) 492-9400 (937) 492-8412 (937) 498-7249	https://www.bigbrobigsis-shelbydarke.org/ http://welovecompassionat ecare.com/ https://www.salvationarmy usa.org/usn/plugins/gdos CenterSearch?query=sidn ey%20oh&mode=query_3 http://www.shelbycountyhealthdept.org
Big Brothers Big Sisters of Shelby & Drake County Compassionate Care of Shelby County, Inc. Salvation Army	Description Mentoring services for at-risk youth Primary care clinic Dental clinics Prescription programs Lab draws Referral services Disaster Services Emergency Financial Assistance Character Building Programs Community Recreation Programs Emergency Preparedness Environmental Health Services WIC YMCA Community center Fitness center Community health center Senior center Community education Childcare Nutrition resource Recreation center	Address 121 E North St, Sidney, OH 45365 124 N Ohio Ave, Sidney, OH 45365 419 Buckeye Ave, Sidney, OH 45365 202 W Poplar St, Sidney, OH 45365 300 E Parkwood St, Sidney, OH 45365	(937) 492-7611 (937) 492-9400 (937) 492-8412	https://www.bigbrobigsis-shelbydarke.org/ http://welovecompassionat ecare.com/ https://www.salvationarmy usa.org/usn/pluqins/gdos CenterSearch?query=sidn ey%20oh&mode=query_3 http://www.shelbycountyhealthdept.org
Big Brothers Big Sisters of Shelby & Drake County Compassionate Care of Shelby County, Inc. Salvation Army Shelby County Health Department Sidney-Shelby County YMCA	Description Mentoring services for at-risk youth Primary care clinic Dental clinics Prescription programs Lab draws Referral services Disaster Services Emergency Financial Assistance Character Building Programs Community Recreation Programs Emergency Preparedness Environmental Health Services WIC YMCA Community center Fitness center Community health center Senior center Community education Childcare Nutrition resource Recreation center	Address 121 E North St, Sidney, OH 45365 124 N Ohio Ave, Sidney, OH 45365 419 Buckeye Ave, Sidney, OH 45365 202 W Poplar St, Sidney, OH 45365 300 E Parkwood St, Sidney, OH 45365	(937) 492-7611 (937) 492-9400 (937) 492-8412 (937) 498-7249	https://www.bigbrobigsis-shelbydarke.org/ http://welovecompassionat ecare.com/ https://www.salvationarmy usa.org/usn/plugins/gdos CenterSearch?query=sidn ey%20oh&mode=query_3 http://www.shelbycountyhe althdept.org http://sidney-ymca.org/home.aspx
Big Brothers Big Sisters of Shelby & Drake County Compassionate Care of Shelby County, Inc. Salvation Army Shelby County Health Department	Mentoring services for at-risk youth Primary care clinic Dental clinics Prescription programs Lab draws Referral services Disaster Services Emergency Financial Assistance Character Building Programs Community Recreation Programs Emergency Preparedness Environmental Health Services WIC YMCA Community center Fitness center Community health center Senior center Community education Childcare Nutrition resource Recreation center Wa	Address 121 E North St, Sidney, OH 45365 124 N Ohio Ave, Sidney, OH 45365 419 Buckeye Ave, Sidney, OH 45365 202 W Poplar St, Sidney, OH 45365 300 E Parkwood St, Sidney, OH 45365	(937) 492-7611 (937) 492-9400 (937) 492-8412 (937) 498-7249	https://www.bigbrobigsis-shelbydarke.org/ http://welovecompassionat ecare.com/ https://www.salvationarmy usa.org/usn/plugins/gdos CenterSearch?query=sidn ey%20oh&mode=query_3 http://www.shelbycountyhealthdept.org
Big Brothers Big Sisters of Shelby & Drake County Compassionate Care of Shelby County, Inc. Salvation Army Shelby County Health Department Sidney-Shelby County YMCA	Description Mentoring services for at-risk youth Primary care clinic Dental clinics Prescription programs Lab draws Referral services Disaster Services Emergency Financial Assistance Character Building Programs Community Recreation Programs Emergency Preparedness Environmental Health Services WIC YMCA Community center Fitness center Community health center Senior center Community education Childcare Nutrition resource Recreation center Wa Description Survivor support	Address 121 E North St, Sidney, OH 45365 124 N Ohio Ave, Sidney, OH 45365 419 Buckeye Ave, Sidney, OH 45365 202 W Poplar St, Sidney, OH 45365 300 E Parkwood St, Sidney, OH 45365	(937) 492-7611 (937) 492-9400 (937) 492-8412 (937) 498-7249	https://www.bigbrobigsis-shelbydarke.org/ http://welovecompassionat ecare.com/ https://www.salvationarmy usa.org/usn/plugins/gdos CenterSearch?query=sidn ey%20oh&mode=query_3 http://www.shelbycountyhealthdept.org http://sidney-ymca.org/home.aspx
Big Brothers Big Sisters of Shelby & Drake County Compassionate Care of Shelby County, Inc. Salvation Army Shelby County Health Department Sidney-Shelby County YMCA	Mentoring services for at-risk youth Primary care clinic Dental clinics Prescription programs Lab draws Referral services Disaster Services Emergency Financial Assistance Character Building Programs Community Recreation Programs Emergency Preparedness Environmental Health Services WIC YMCA Community center Fitness center Community health center Senior center Community education Childcare Nutrition resource Recreation center Wai Description Survivor support Abuse & rape crisis center	Address 121 E North St, Sidney, OH 45365 124 N Ohio Ave, Sidney, OH 45365 419 Buckeye Ave, Sidney, OH 45365 202 W Poplar St, Sidney, OH 45365 300 E Parkwood St, Sidney, OH 45365	(937) 492-7611 (937) 492-9400 (937) 492-8412 (937) 498-7249	https://www.bigbrobigsis-shelbydarke.org/ http://welovecompassionat ecare.com/ https://www.salvationarmy usa.org/usn/plugins/gdos CenterSearch?query=sidn ey%20oh&mode=query_3 http://www.shelbycountyhealthdept.org http://sidney-ymca.org/home.aspx
Big Brothers Big Sisters of Shelby & Drake County Compassionate Care of Shelby County, Inc. Salvation Army Shelby County Health Department Sidney-Shelby County YMCA	Description Mentoring services for at-risk youth Primary care clinic Dental clinics Prescription programs Lab draws Referral services Disaster Services Emergency Financial Assistance Character Building Programs Community Recreation Programs Emergency Preparedness Environmental Health Services WIC YMCA Community center Fitness center Community health center Senior center Community education Childcare Nutrition resource Recreation center Wa Description Survivor support Abuse & rape crisis center Shelter services	Address 121 E North St, Sidney, OH 45365 124 N Ohio Ave, Sidney, OH 45365 419 Buckeye Ave, Sidney, OH 45365 202 W Poplar St, Sidney, OH 45365 300 E Parkwood St, Sidney, OH 45365	(937) 492-7611 (937) 492-9400 (937) 492-8412 (937) 498-7249	https://www.bigbrobigsis-shelbydarke.org/ http://welovecompassionat ecare.com/ https://www.salvationarmy usa.org/usn/plugins/gdos CenterSearch?query=sidn ey%20oh&mode=query_3 http://www.shelbycountyhealthdept.org http://sidney-ymca.org/home.aspx
Big Brothers Big Sisters of Shelby & Drake County Compassionate Care of Shelby County, Inc. Salvation Army Shelby County Health Department Sidney-Shelby County YMCA	Description Mentoring services for at-risk youth Primary care clinic Dental clinics Prescription programs Lab draws Referral services Disaster Services Emergency Financial Assistance Character Building Programs Community Recreation Programs Emergency Preparedness Environmental Health Services WIC YMCA Community center Fitness center Community health center Senior center Community education Childcare Nutrition resource Recreation center Wal Description Survivor support Abuse & rape crisis center Shelter services Domestic violence prevention	Address 121 E North St, Sidney, OH 45365 124 N Ohio Ave, Sidney, OH 45365 419 Buckeye Ave, Sidney, OH 45365 202 W Poplar St, Sidney, OH 45365 300 E Parkwood St, Sidney, OH 45365	(937) 492-7611 (937) 492-9400 (937) 492-8412 (937) 498-7249	https://www.bigbrobigsis-shelbydarke.org/ http://welovecompassionat ecare.com/ https://www.salvationarmy usa.org/usn/plugins/gdos CenterSearch?query=sidn ey%20oh&mode=query_3 http://www.shelbycountyhealthdept.org http://sidney-ymca.org/home.aspx
Big Brothers Big Sisters of Shelby & Drake County Compassionate Care of Shelby County, Inc. Salvation Army Shelby County Health Department Sidney-Shelby County YMCA	Description Mentoring services for at-risk youth Primary care clinic Dental clinics Prescription programs Lab draws Referral services Disaster Services Emergency Financial Assistance Character Building Programs Community Recreation Programs Emergency Preparedness Environmental Health Services WIC YMCA Community center Fitness center Community health center Senior center Community education Childcare Nutrition resource Recreation center Wa Description Survivor support Abuse & rape crisis center Shelter services Domestic violence prevention education	Address 121 E North St, Sidney, OH 45365 124 N Ohio Ave, Sidney, OH 45365 419 Buckeye Ave, Sidney, OH 45365 202 W Poplar St, Sidney, OH 45365 300 E Parkwood St, Sidney, OH 45365	(937) 492-7611 (937) 492-9400 (937) 492-8412 (937) 498-7249	https://www.bigbrobigsis-shelbydarke.org/ http://welovecompassionat ecare.com/ https://www.salvationarmy usa.org/usn/plugins/gdos CenterSearch?query=sidn ey%20oh&mode=query_3 http://www.shelbycountyhealthdept.org http://sidney-ymca.org/home.aspx
Big Brothers Big Sisters of Shelby & Drake County Compassionate Care of Shelby County, Inc. Salvation Army Shelby County Health Department Sidney-Shelby County YMCA	Description Mentoring services for at-risk youth Primary care clinic Dental clinics Prescription programs Lab draws Referral services Disaster Services Emergency Financial Assistance Character Building Programs Community Recreation Programs Emergency Preparedness Environmental Health Services WIC YMCA Community center Fitness center Community health center Senior center Community education Childcare Nutrition resource Recreation center Wa Description Survivor support Abuse & rape crisis center Shelter services Domestic violence prevention education Advocacy	Address 121 E North St, Sidney, OH 45365 124 N Ohio Ave, Sidney, OH 45365 419 Buckeye Ave, Sidney, OH 45365 202 W Poplar St, Sidney, OH 45365 300 E Parkwood St, Sidney, OH 45365	(937) 492-7611 (937) 492-9400 (937) 492-8412 (937) 498-7249	https://www.bigbrobigsis-shelbydarke.org/ http://welovecompassionat ecare.com/ https://www.salvationarmy usa.org/usn/plugins/gdos CenterSearch?query=sidn ey%20oh&mode=query_3 http://www.shelbycountyhealthdept.org http://sidney-ymca.org/home.aspx
Big Brothers Big Sisters of Shelby & Drake County Compassionate Care of Shelby County, Inc. Salvation Army Shelby County Health Department Sidney-Shelby County YMCA	Description Mentoring services for at-risk youth Primary care clinic Dental clinics Prescription programs Lab draws Referral services Disaster Services Emergency Financial Assistance Character Building Programs Community Recreation Programs Emergency Preparedness Environmental Health Services WIC YMCA Community center Fitness center Community health center Senior center Community education Childcare Nutrition resource Recreation center Wal Description Survivor support Abuse & rape crisis center Shelter services Domestic violence prevention education Advocacy Legal services	Address 121 E North St, Sidney, OH 45365 124 N Ohio Ave, Sidney, OH 45365 419 Buckeye Ave, Sidney, OH 45365 202 W Poplar St, Sidney, OH 45365 300 E Parkwood St, Sidney, OH 45365	(937) 492-7611 (937) 492-9400 (937) 492-8412 (937) 498-7249	https://www.bigbrobigsis-shelbydarke.org/ http://welovecompassionat ecare.com/ https://www.salvationarmy usa.org/usn/plugins/gdos CenterSearch?query=sidn ey%20oh&mode=query_3 http://www.shelbycountyhealthdept.org http://sidney-ymca.org/home.aspx
Big Brothers Big Sisters of Shelby & Drake County Compassionate Care of Shelby County, Inc. Salvation Army Shelby County Health Department Sidney-Shelby County YMCA	Description Mentoring services for at-risk youth Primary care clinic Dental clinics Prescription programs Lab draws Referral services Disaster Services Emergency Financial Assistance Character Building Programs Community Recreation Programs Emergency Preparedness Environmental Health Services WIC YMCA Community center Fitness center Community health center Senior center Community education Childcare Nutrition resource Recreation center Wa Description Survivor support Abuse & rape crisis center Shelter services Domestic violence prevention education Advocacy Legal services Trauma therapy	Address 121 E North St, Sidney, OH 45365 124 N Ohio Ave, Sidney, OH 45365 419 Buckeye Ave, Sidney, OH 45365 202 W Poplar St, Sidney, OH 45365 300 E Parkwood St, Sidney, OH 45365	(937) 492-7611 (937) 492-9400 (937) 492-8412 (937) 498-7249	https://www.bigbrobigsis-shelbydarke.org/ http://welovecompassionat ecare.com/ https://www.salvationarmy usa.org/usn/plugins/gdos CenterSearch?query=sidn ey%20oh&mode=query_3 http://www.shelbycountyhealthdept.org http://sidney-ymca.org/home.aspx
Big Brothers Big Sisters of Shelby & Drake County Compassionate Care of Shelby County, Inc. Salvation Army Shelby County Health Department Sidney-Shelby County YMCA	Description Mentoring services for at-risk youth Primary care clinic Dental clinics Prescription programs Lab draws Referral services Disaster Services Emergency Financial Assistance Character Building Programs Community Recreation Programs Emergency Preparedness Environmental Health Services WIC YMCA Community center Fitness center Community health center Senior center Community education Childcare Nutrition resource Recreation center Wal Description Survivor support Abuse & rape crisis center Shelter services Domestic violence prevention education Advocacy Legal services Trauma therapy Children's programs	Address 121 E North St, Sidney, OH 45365 124 N Ohio Ave, Sidney, OH 45365 419 Buckeye Ave, Sidney, OH 45365 202 W Poplar St, Sidney, OH 45365 300 E Parkwood St, Sidney, OH 45365	(937) 492-7611 (937) 492-9400 (937) 492-8412 (937) 498-7249	https://www.bigbrobigsis-shelbydarke.org/ http://welovecompassionat ecare.com/ https://www.salvationarmy usa.org/usn/plugins/gdos CenterSearch?query=sidn ey%20oh&mode=query_3 http://www.shelbycountyhealthdept.org http://sidney-ymca.org/home.aspx
Big Brothers Big Sisters of Shelby & Drake County Compassionate Care of Shelby County, Inc. Salvation Army Shelby County Health Department Sidney-Shelby County YMCA	Mentoring services for at-risk youth Primary care clinic Dental clinics Prescription programs Lab draws Referral services Disaster Services Emergency Financial Assistance Character Building Programs Community Recreation Programs Emergency Preparedness Environmental Health Services WIC YMCA Community center Fitness center Community health center Senior center Community education Childcare Nutrition resource Recreation center Wa Description Survivor support Abuse & rape crisis center Shelter services Domestic violence prevention education Advocacy Legal services Trauma therapy Children's programs 24/7 Sheltering Services	Address 121 E North St, Sidney, OH 45365 124 N Ohio Ave, Sidney, OH 45365 419 Buckeye Ave, Sidney, OH 45365 202 W Poplar St, Sidney, OH 45365 300 E Parkwood St, Sidney, OH 45365 Tren County Address	(937) 492-7611 (937) 492-9400 (937) 492-8412 (937) 498-7249	https://www.bigbrobigsis-shelbydarke.org/ http://welovecompassionat ecare.com/ https://www.salvationarmy usa.org/usn/plugins/gdos CenterSearch?query=sidn ey%20oh&mode=query_3 http://www.shelbycountyhe althdept.org http://sidney-ymca.org/home.aspx
Big Brothers Big Sisters of Shelby & Drake County Compassionate Care of Shelby County, Inc. Salvation Army Shelby County Health Department Sidney-Shelby County YMCA	Description Mentoring services for at-risk youth Primary care clinic Dental clinics Prescription programs Lab draws Referral services Disaster Services Emergency Financial Assistance Character Building Programs Community Recreation Programs Emergency Preparedness Environmental Health Services WIC YMCA Community center Fitness center Community health center Senior center Community education Childcare Nutrition resource Recreation center Wal Description Survivor support Abuse & rape crisis center Shelter services Domestic violence prevention education Advocacy Legal services Trauma therapy Children's programs	Address 121 E North St, Sidney, OH 45365 124 N Ohio Ave, Sidney, OH 45365 419 Buckeye Ave, Sidney, OH 45365 202 W Poplar St, Sidney, OH 45365 300 E Parkwood St, Sidney, OH 45365	(937) 492-7611 (937) 492-9400 (937) 492-8412 (937) 498-7249	https://www.bigbrobigsis-shelbydarke.org/ http://welovecompassionat ecare.com/ https://www.salvationarmy usa.org/usn/plugins/gdos CenterSearch?query=sidn ey%20oh&mode=query_3 http://www.shelbycountyhe althdept.org http://sidney-ymca.org/home.aspx

		1	I	,
	Verified level III trauma center and			
	primary stroke center:			
	Advanced cancer care			
	Maternal - Child Health Center for			
	self-pay and indigent			
	Obstetrics			
	Surgery			https://www.atriummedcen
Atrium Medical Center	Women's Center	Various	(513) 974-2111	ter.org
	Mental health services	767 Columbus Avenue Suite 2,		
Beech Acres Parenting Center	Family services	Lebanon, Ohio 45036	(513) 231-6630	https://beechacres.org/
	Primary care			
	Dental	333 Conover Drive Franklin OH		http://www.centerpointheal
Centerpoint Health	Mental health services	45005	(513) 318-1188	th.org/
	Child care centers for after			
	school/summer			
	Child health resources from Dayton			
	Children's			https://es.uptm.mide.upe.ee
O	Exercise and fitness facilities	Mariana	Mariana	https://countrysideymca.or
Countryside YMCA	Largest YMCA in the United States	Various	Various	btto://formilyfirettry.co.b
E 1 0111 E 10 1	Family services	4076 Youngstown Road S.E.,	(000) 075 0705	http://www.familyfirsttrumb
Family Children First Council	Child services	Suite 201 Warren, Ohio 44484	(330) 675-2765, ext. 109	ull.org/
				http://www.franklinohio.org
				/government/safety-
Fire Objection to Co. 15	Fire department	One Benjamin Franklin Way,	(007) 740 0004	department/fire-ems-
Fire Chief for the City of Franklin	EMS Services	Franklin, OH 45005	(937) 746-9921	division
	Community healthy center	F400 DuDont Circle Ct- A		http://www.b-alul
Health Source of Ohio	Primary health convices	5400 DuPont Circle, SteA.	(512) 576 7700	http://www.healthsourceofohio.org/
HealthSource of Ohio	Mental health services	Milford , Ohio 45150	(513) 576-7700	
HORE & Mobile Crisis	Basic mental health coping skills and referrals	1100 Wayne Street, Suite 4000	(027) 451 2222	https://www.tcbmds.org/hotlinehope-line.html
HOPE & Mobile Crisis	Adolescent care	Troy, OH 45373	(937) 451-3232	umenope-line.ntml
	Behavioral health issues			
	Inpatient and outpatient services	4075 Old Western Row, Mason,		https://lindnercenterofhope
Lindner Center for Hope	Residential care	OH 45040	(513) 536-4673	.org
Lindrier Center for Flope	ivesidential care	011 43040	(313) 330-4073	Jorg
	Local board of alcohol, drug addiction			
	and mental health services			
	Planning, funding, and evaluation of			
Mental Health Recovery Services of	comprehensive mental health and	212 Cook Rd, Lebanon, OH		https://www.mhrsonline.or
Warren and Clinton Counties	recovery services	45036	(513) 695-1695	a
TVAITOTI AITA OIIITOTI COUTUCE	Education and resources to promote	10000	(610) 666 1666	9
	healthy, respectful, non-violent			
	relationships			
	Education and prevention of:			
	Child abuse & maltreatment			
	Bullying prevention			
	Teen Dating Violence			
	Mental Health Problems			
	Alcohol, Tobacco & other Drug Use			
	Domestic Violence			
	Sexual Assault	2100 Sherman Avenue, Suite		http://www.pieces2preventi
PreventionFIRST (Pieces2Prevention)	Elder Abuse	102 Cincinnati, OH 45212	(513) 751-8000	on.com/
·	Locations in Franklin, Lebanon,			
	Mason, Springboro, and Wilmington			
	Mental health and substance abuse			
Solutions Community Counseling and	services for children, adolescents, and	975 Kingsview Drive Lebanon,		http://mobile.solutionsccrc.
Recovery Centers	adults	OH 45036 (Main Office)	(513) 228-7800	org/
Substance Abuse Prevention Coalition of	Substance abuse services	1879 Deerfield Rd, Lebanon,	(513) 695-2900	https://www.sapcwarrenco
Warren Co.	Drug prevention services	OH 45036	extension: 3105	unty.org/
		8401 Claude Thomas Rd., Suite		
	Mental health services	38, Franklin OH 45005		
	Addiction recovery services	759 Columbus Avenue,	(937) 723-0883	https://www.talberthouse.o
Talbert House	Crisis intervention	Lebanon OH 45036	(513) 932-4337	rg/
	Patient services			
	Caregiver services			
	Community connections	9275 Governors Way,		
The Dragonfly Foundation	Non-profit	Cincinnati, OH 45249	(513) 494-6474	https://dragonfly.org/
	School readiness			
	Health education	2000 110 45 1 1 2 2 2		
	Employment assistance	3989 US-42, Lebanon, OH	(540) 000 000	
United Way of Warren County	Health and wellness	45036	(513) 932-3987	http://www.uwwcoh.org/
	Adult aliaia			
	Adult clinic			
	Birth and death certificates			
	Child health clinic			
	Environmental health services			
	Family planning clinic			
	Flu clinic			
1	HIV testing clinic			
	Prenatal clinic	440 5 4 64 4 4 4 4 4		
	Sexually Transmitted Disease Clinic	416 East Street, Lebanon, OH	(540) 005 4055	1
Warren County Combined Health District	Tuberculosis control	45036	(513) 695-1228	warrenchd.com

		212 Cook Rd, Lebanon, OH		
Warren County Crisis Center	Crisis center	45036	(513) 932-3987	http://www.uwwcoh.org/
	Non-profit funding	118 E Main St, Lebanon, OH		http://www.warrencountyfo
Warren County Foundation	Scholarships	45036	(513) 934-1001	undation.org
			(513) 695-1109 Lebanon	
	Little League sports		(513) 925-1109 Cincinnati	
	Maintains 3 trailheads, public golf		(513) 261-1109	
	course, and over 1,600 acres of parks	1267 N. St. Rt. 741 Lebanon,	Franklin/Middletown	http://www.co.warren.oh.u
Warren County Parks and Recreation	and natural area	Ohio 45036	(937) 425-1109 Dayton	s/parks/

Appendix P. List of Acronyms

ACE Adverse Childhood Experience

ADD Attention Deficit Disorder

ADHD Attention Deficit Hyperactivity Disorder
AIDS Acquired Immune Deficiency Syndrome

AMI Acute Myocardial Infarction (heart attack)

AOHC Association of Ohio Health Commissioners

BRFSS Behavioral Risk Factor Surveillance System (health-related telephone surveys; part of

the Centers for Disease Control and Prevention)

CCPC City of Cincinnati Primary Care

CDC Centers for Disease Control and Prevention (part of U.S. Department of Health and

Human Services)

CHA Community Health Assessment (conducted by Public Health departments)

CHD Cincinnati Health Department

CHNA Community Health Needs Assessment (conducted by nonprofit hospitals)

CHR County Health Rankings (developed by the Robert Wood Johnson Foundation and

the University of Wisconsin Population Health Institute)

CHRR County Health Rankings & Roadmaps

CLRD Chronic Lower Respiratory Disease

CMS Centers for Medicare and Medicaid Services (part of U.S. Department of Health and

Human Services)

CNI Community Need Index (interactive tool maintained by Dignity Health)

COPD Chronic Obstructive Pulmonary Disease

ED Emergency Department

FQHC Federally Qualified Health Center

GDAHA Greater Dayton Area Hospital Association

GIS Geographic Information System

HIV Human Immunodeficiency Virus

HP Healthy People (federal initiative that establishes scientific targets for health)

IRS Internal Revenue Service

LGBTQ+ Inclusive term to represent Lesbian, Gay, Bisexual, Transgender, Queer plus any

other term with which people identify

MAT Medication-Assisted Treatment

MSA Metropolitan Statistical Area (defined by U.S. Office of Management and Budget)

ODH Ohio Department of Health

PCP Primary Care Provider

PHDMC Public Health - Dayton & Montgomery County

PWC People Working Cooperatively
SDH Social Determinants of Health
SHIP State Health Improvement Plan

SNAP Supplemental Nutrition Assistance Program (federal program formerly known as Food

Stamps)

STD Sexually Transmitted Disease
STI Sexually Transmitted Infection

THC The Health Collaborative

WIC Women, Infants, and Children federally-funded program that provides supplemental

foods, health care referrals, and nutrition education